Part III

Data Structures



121

123

Dynamic Set Operations

- \triangleright S. search(k): Returns pointer to object x from S with key[x] = k or null.
- S. insert(x): Inserts object x into set S. key[x] must not currently exist in the data-structure.
- S. delete(x): Given pointer to object x from S, delete x from the set.
- S. minimum(): Return pointer to object with smallest key-value in *§*.
- ► S. maximum(): Return pointer to object with largest key-value in S.
- \triangleright S. successor(x): Return pointer to the next larger element in *S* or null if *x* is maximum.
- \triangleright S. predecessor(x): Return pointer to the next smaller element in S or null if x is minimum.

Abstract Data Type

An abstract data type (ADT) is defined by an interface of operations or methods that can be performed and that have a defined behavior.

The data types in this lecture all operate on objects that are represented by a [key, value] pair.

- ▶ The key comes from a totally ordered set, and we assume that there is an efficient comparison function.
- ▶ The value can be anything; it usually carries satellite information important for the application that uses the ADT.

Ernst Mayr, Harald Räcke

122

Dynamic Set Operations

- ▶ S. union(S'): Sets $S := S \cup S'$. The set S' is destroyed.
- ▶ S. merge(S'): Sets $S := S \cup S'$. Requires $S \cap S' = \emptyset$.
- \triangleright S. split(k, S'): $S := \{x \in S \mid \text{key}[x] \le k\}, S' := \{x \in S \mid \text{key}[x] > k\}.$
- ▶ S. concatenate(S'): $S := S \cup S'$. Requires $key[S.maximum()] \le key[S'.minimum()]$.
- ▶ *S.* decrease-key(x, k): Replace key[x] by $k \le \text{key}[x]$.

Examples of ADTs

Stack:

- \triangleright S. push(x): Insert an element.
- ► S. pop(): Return the element from S that was inserted most recently; delete it from S.
- ▶ *S.* empty(): Tell if *S* contains any object.

Queue:

- ► S. enqueue(x): Insert an element.
- ▶ *S.* dequeue(): Return the element that is longest in the structure; delete it from *S*.
- ▶ *S.* empty(): Tell if *S* contains any object.

Priority-Queue:

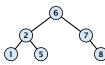
- ► *S.* insert(*x*): Insert an element.
- ► *S.* delete-min(): Return the element with lowest key-value; delete it from *S*.

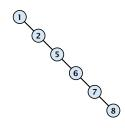
7.1 Binary Search Trees

An (internal) binary search tree stores the elements in a binary tree. Each tree-node corresponds to an element. All elements in the left sub-tree of a node v have a smaller key-value than key[v] and elements in the right sub-tree have a larger-key value. We assume that all key-values are different.

(External Search Trees store objects only at leaf-vertices)

Examples:





7 Dictionary

Dictionary:

- \triangleright S. insert(x): Insert an element x.
- S. delete(x): Delete the element pointed to by x.
- ▶ *S.* search(k): Return a pointer to an element e with key[e] = k in S if it exists; otherwise return null.

Ernst Mayr, Harald Räcke

r Harald Päcko

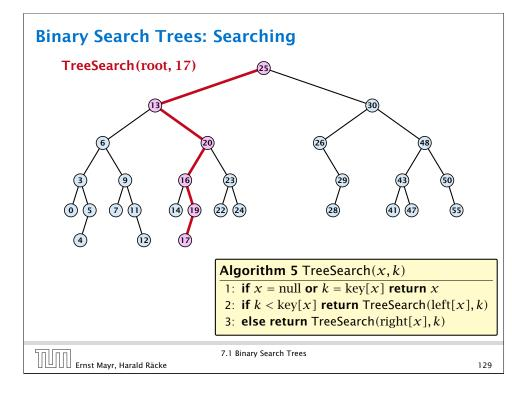
126

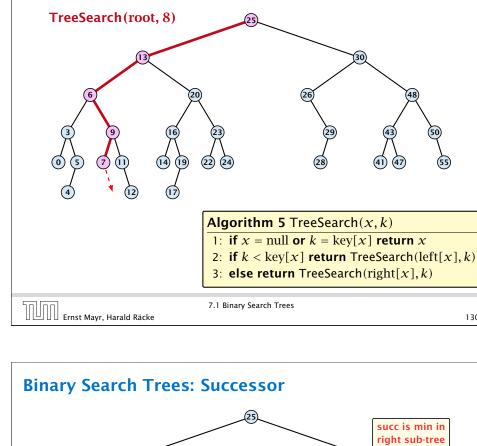
7.1 Binary Search Trees

We consider the following operations on binary search trees. Note that this is a super-set of the dictionary-operations.

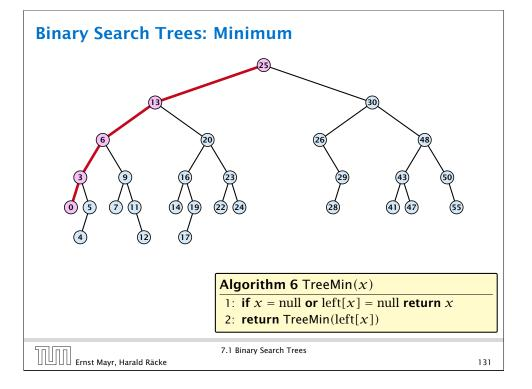
7 Dictionary

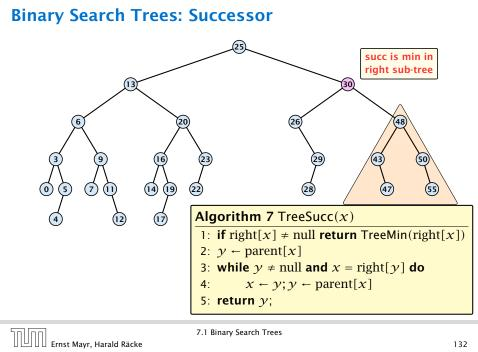
- ightharpoonup T. insert(x)
- ightharpoonup T. delete(x)
- ightharpoonup T. search(k)
- $ightharpoonup T. \operatorname{successor}(x)$
- ightharpoonup T. predecessor(x)
- ► T. minimum()
- ► T. maximum()

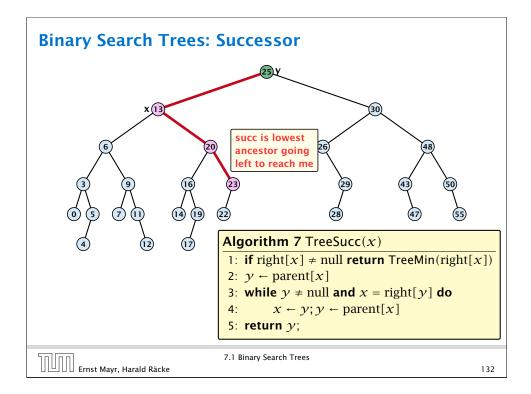


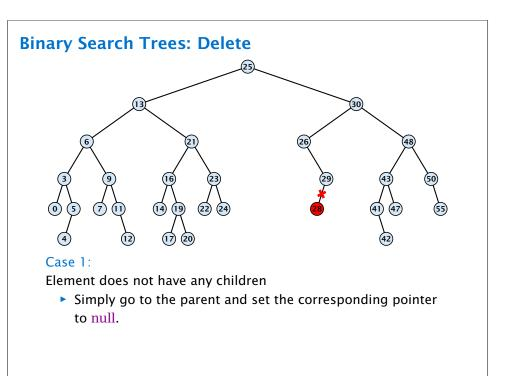


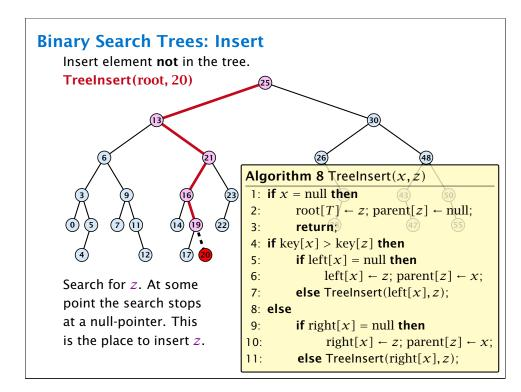
Binary Search Trees: Searching

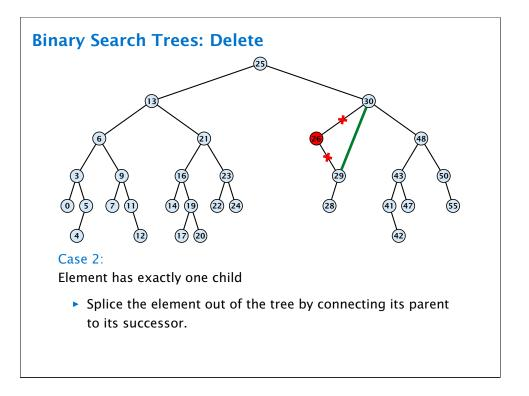




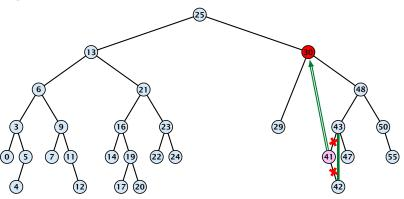








Binary Search Trees: Delete



Case 3:

Element has two children

- ► Find the successor of the element
- ► Splice successor out of the tree
- ▶ Replace content of element by content of successor

Balanced Binary Search Trees

All operations on a binary search tree can be performed in time $\mathcal{O}(h)$, where h denotes the height of the tree.

However the height of the tree may become as large as $\Theta(n)$.

Balanced Binary Search Trees

With each insert- and delete-operation perform local adjustments to guarantee a height of $\mathcal{O}(\log n)$.

AVL-trees, Red-black trees, Scapegoat trees, 2-3 trees, B-trees, AA trees, Treaps

similar: SPLAY trees.

Binary Search Trees: Delete

```
Algorithm 9 TreeDelete(z)
1: if left[z] = null or right[z] = null
          then y \leftarrow z else y \leftarrow \text{TreeSucc}(z);
                                                           select \nu to splice out
 3: if left[\gamma] \neq null
          then x \leftarrow \text{left}[y] else x \leftarrow \text{right}[y]; x is child of y (or null)
 5: if x \neq \text{null then parent}[x] \leftarrow \text{parent}[y];
                                                            parent[x] is correct
 6: if parent[\gamma] = null then
          root[T] \leftarrow x
 8: else
          if y = left[parent[y]] then
 9:
                                                                   fix pointer to x
                 left[parent[v]] \leftarrow x
10:
11:
          else
                 right[parent[y]] \leftarrow x
13: if y \neq z then copy y-data to z
```

Ernst Mayr, Harald Räcke

7.1 Binary Search Trees

135

137

Binary Search Trees (BSTs)

Bibliography

[MS08] Kurt Mehlhorn, Peter Sanders:

Algorithms and Data Structures — The Basic Toolbox,
Springer, 2008

[CLRS90] Thomas H. Cormen, Charles E. Leiserson, Ron L. Rivest, Clifford Stein:

Introduction to Algorithms (3rd ed.),

MIT Press and McGraw-Hill, 2009

Binary search trees can be found in every standard text book. For example Chapter 7.1 in [MS08] and Chapter 12 in [CLRS90].

Ernst Mayr, Harald Räcke

136

7.2 Red Black Trees

Definition 1

A red black tree is a balanced binary search tree in which each internal node has two children. Each internal node has a color, such that

- 1. The root is black.
- 2. All leaf nodes are black.
- 3. For each node, all paths to descendant leaves contain the same number of black nodes.
- 4. If a node is red then both its children are black.

The null-pointers in a binary search tree are replaced by pointers to special null-vertices, that do not carry any object-data



7.2 Red Black Trees

137

7.2 Red Black Trees

Lemma 2

A red-black tree with n internal nodes has height at most $\mathcal{O}(\log n)$.

Definition 3

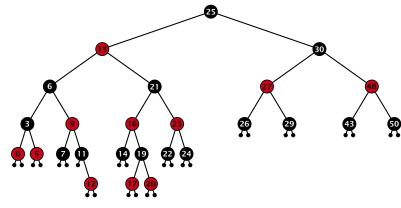
The black height bh(v) of a node v in a red black tree is the number of black nodes on a path from v to a leaf vertex (not counting v).

We first show:

Lemma 4

A sub-tree of black height bh(v) in a red black tree contains at least $2^{bh(v)} - 1$ internal vertices.





Ernst Mayr, Harald Räcke

7.2 Red Black Trees

138

7.2 Red Black Trees

Proof of Lemma 4.

Induction on the height of v.

base case (height(v) = 0)

- If height(v) (maximum distance btw. v and a node in the sub-tree rooted at v) is 0 then v is a leaf.
- ▶ The black height of v is 0.
- ▶ The sub-tree rooted at v contains $0 = 2^{bh(v)} 1$ inner vertices.

7.2 Red Black Trees

Proof (cont.)

induction step

- ▶ Supose v is a node with height(v) > 0.
- v has two children with strictly smaller height.
- ▶ These children (c_1, c_2) either have $bh(c_i) = bh(v)$ or $bh(c_i) = bh(v) - 1.$
- ▶ By induction hypothesis both sub-trees contain at least $2^{bh(v)-1}-1$ internal vertices.
- ▶ Then T_v contains at least $2(2^{bh(v)-1}-1)+1 \ge 2^{bh(v)}-1$ vertices.



7.2 Red Black Trees

141

7.2 Red Black Trees

Definition 1

A red black tree is a balanced binary search tree in which each internal node has two children. Each internal node has a color, such that

- 1. The root is black.
- 2. All leaf nodes are black.
- 3. For each node, all paths to descendant leaves contain the same number of black nodes.
- 4. If a node is red then both its children are black.

The null-pointers in a binary search tree are replaced by pointers to special null-vertices, that do not carry any object-data.

7.2 Red Black Trees

Proof of Lemma 2.

Let h denote the height of the red-black tree, and let P denote a path from the root to the furthest leaf.

At least half of the node on P must be black, since a red node must be followed by a black node.

Hence, the black height of the root is at least h/2.

The tree contains at least $2^{h/2} - 1$ internal vertices. Hence, $2^{h/2} - 1 < n$.

Hence,
$$h \le 2\log(n+1) = \mathcal{O}(\log n)$$
.



7.2 Red Black Trees

142

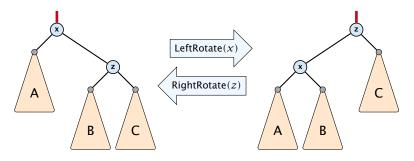
7.2 Red Black Trees

Ernst Mayr, Harald Räcke

We need to adapt the insert and delete operations so that the red black properties are maintained.

Rotations

The properties will be maintained through rotations:



| | | Ernst Mayr, Harald Räcke

7.2 Red Black Trees

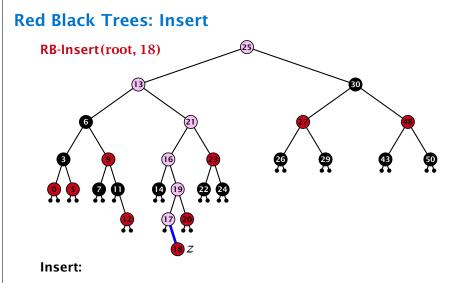
145

Red Black Trees: Insert

Invariant of the fix-up algorithm:

- z is a red node
- ▶ the black-height property is fulfilled at every node
- ▶ the only violation of red-black properties occurs at z and parent[z]
 - either both of them are red (most important case)
 - or the parent does not exist (violation since root must be black)

If z has a parent but no grand-parent we could simply color the parent/root black; however this case never happens.



- first make a normal insert into a binary search tree
- then fix red-black properties

Ernst Mayr, Harald Räcke

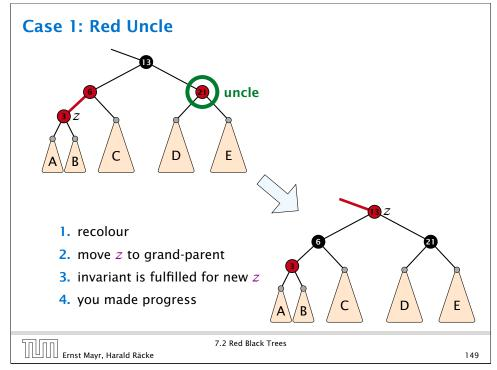
7.2 Red Black Trees

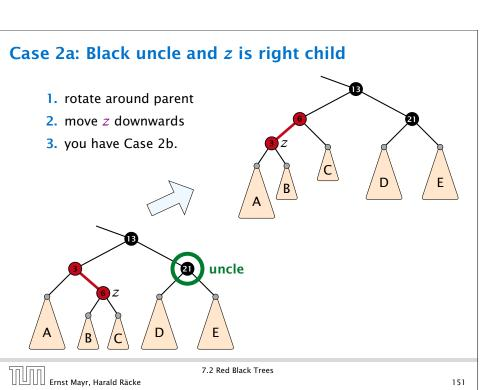
146

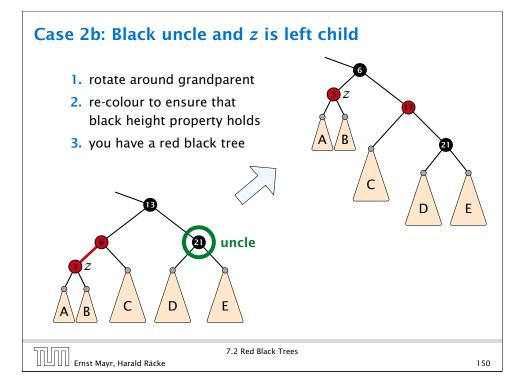
Red Black Trees: Insert

Ernst Mayr, Harald Räcke

```
Algorithm 10 InsertFix(z)
1: while parent[z] \neq null and col[parent[z]] = red do
        if parent[z] = left[gp[z]] then z in left subtree of grandparent
             uncle \leftarrow right[grandparent[z]]
3:
             if col[uncle] = red then
4:
                                                            Case 1: uncle red
                  col[p[z]] \leftarrow black; col[u] \leftarrow black;
5:
                  col[gp[z]] \leftarrow red; z \leftarrow grandparent[z];
6:
             else
                                                          Case 2: uncle black
                  if z = right[parent[z]] then
 8:
                                                             2a: z right child
                      z \leftarrow p[z]; LeftRotate(z);
9:
                  col[p[z]] \leftarrow black; col[gp[z]] \leftarrow red; 2b: z left child
10:
                  RightRotate(gp[z]);
11:
        else same as then-clause but right and left exchanged
13: col(root[T]) \leftarrow black;
```







Red Black Trees: Insert

Running time:

- Only Case 1 may repeat; but only h/2 many steps, where his the height of the tree.
- Case 2a → Case 2b → red-black tree
- Case 2b → red-black tree

Performing Case 1 at most $O(\log n)$ times and every other case at most once, we get a red-black tree. Hence $O(\log n)$ re-colorings and at most 2 rotations.

Red Black Trees: Delete

First do a standard delete.

If the spliced out node x was red everything is fine.

If it was black there may be the following problems.

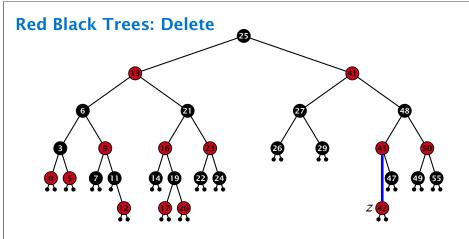
- ▶ Parent and child of *x* were red; two adjacent red vertices.
- ▶ If you delete the root, the root may now be red.
- Every path from an ancestor of x to a descendant leaf of x changes the number of black nodes. Black height property might be violated.



Ernst Mayr, Harald Räcke

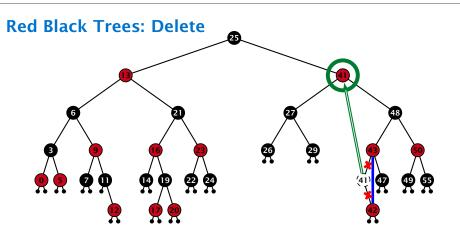
7.2 Red Black Trees

153



Delete:

- deleting black node messes up black-height property
- if z is red, we can simply color it black and everything is fine
- ▶ the problem is if z is black (e.g. a dummy-leaf); we call a fix-up procedure to fix the problem.



Case 3:

Element has two children

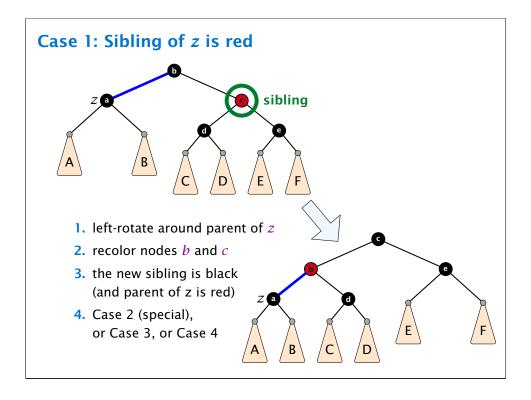
- do normal delete
- when replacing content by content of successor, don't change color of node

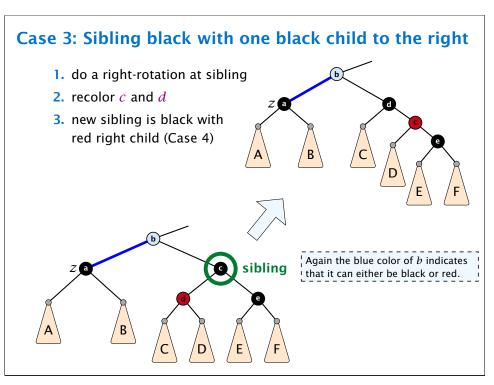
Red Black Trees: Delete

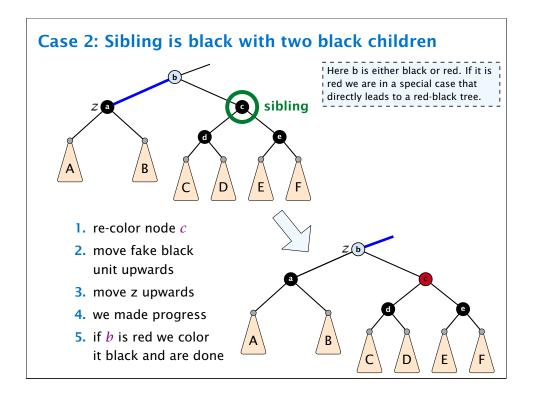
Invariant of the fix-up algorithm

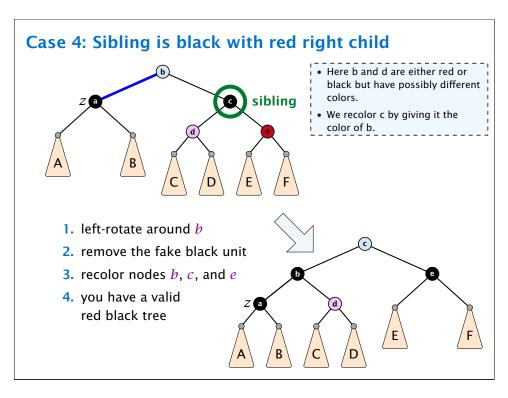
- ► the node z is black
- if we "assign" a fake black unit to the edge from z to its parent then the black-height property is fulfilled

Goal: make rotations in such a way that you at some point can remove the fake black unit from the edge.









Running time:

- only Case 2 can repeat; but only h many steps, where h is the height of the tree
- ► Case 1 → Case 2 (special) → red black tree
 - Case 1 → Case 3 → Case 4 → red black tree
 - Case 1 → Case 4 → red black tree
- ► Case 3 → Case 4 → red black tree
- Case 4 → red black tree

Performing Case 2 at most $O(\log n)$ times and every other step at most once, we get a red black tree. Hence, $O(\log n)$ re-colorings and at most 3 rotations.



7.2 Red Black Trees

161

162

Splay Trees

Disadvantage of balanced search trees:

- worst case; no advantage for easy inputs
- additional memory required
- complicated implementation

Splay Trees:

- + after access, an element is moved to the root; splay(x)repeated accesses are faster
- only amortized guarantee
- read-operations change the tree

Red-Black Trees

Bibliography

[CLRS90] Thomas H. Cormen, Charles E. Leiserson, Ron L. Rivest, Clifford Stein: Introduction to Algorithms (3rd ed.), MIT Press and McGraw-Hill, 2009

Red black trees are covered in detail in Chapter 13 of [CLRS90].

Ernst Mayr, Harald Räcke

7.2 Red Black Trees

162

Splay Trees

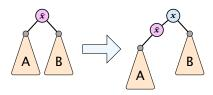
find(x)

- search for x according to a search tree
- let \bar{x} be last element on search-path
- splay(\bar{x})

Splay Trees

insert(x)

- \triangleright search for x; \bar{x} is last visited element during search (successer or predecessor of x)
- splay(\bar{x}) moves \bar{x} to the root
- ► insert *x* as new root



The illustration shows the case when \bar{x} is the predecessor of x.

Ernst Mayr, Harald Räcke

7.3 Splay Trees

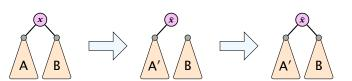
164

166

Splay Trees

delete(x)

- search for x; splay(x); remove x
- search largest element \bar{x} in A
- splay(\bar{x}) (on subtree A)
- connect root of *B* as right child of \bar{x}

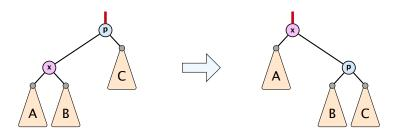




7.3 Splay Trees

165

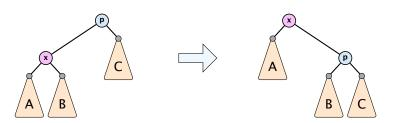
Move to Root



How to bring element to root?

- one (bad) option: moveToRoot(x)
- iteratively do rotation around parent of x until x is root
- if x is left child do right rotation otw. left rotation

Splay: Zig Case



better option splay(x):

zig case: if x is child of root do left rotation or right rotation around parent

Note that moveToRoot(x) does the same.



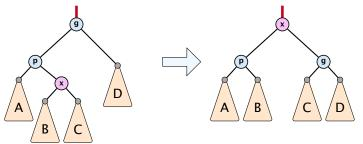
7.3 Splay Trees

Ernst Mayr, Harald Räcke

7.3 Splay Trees

167

Splay: Zigzag Case



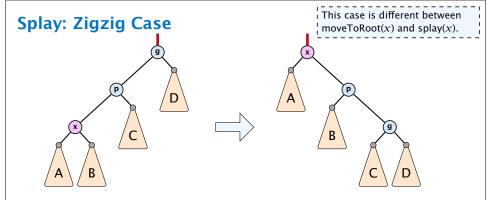
better option splay(x):

- zigzag case: if x is right child and parent of x is left child (or x left child parent of x right child)
- ▶ do double right rotation around grand-parent (resp. double left rotation)

Note that moveToRoot(x) does the same.

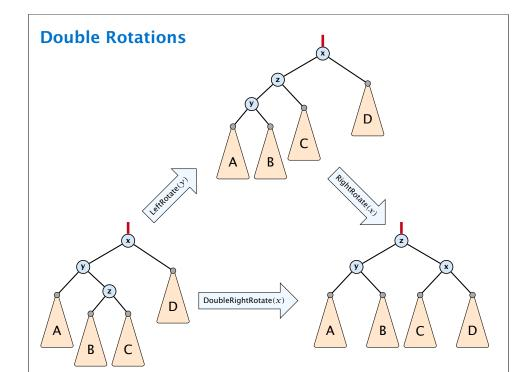
Ernst Mayr, Harald Räcke

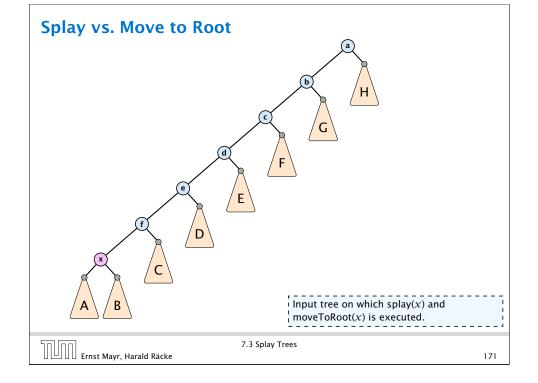
7.3 Splay Trees

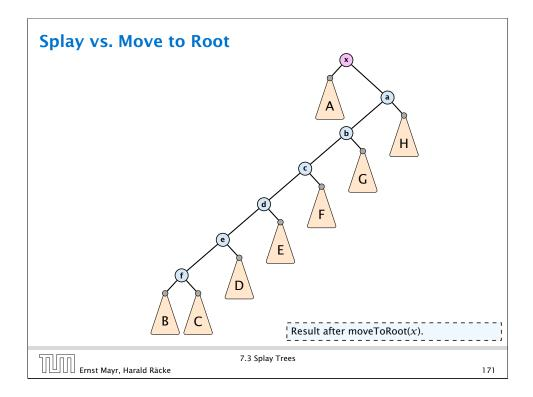


better option splay(x):

- zigzig case: if x is left child and parent of x is left child (or x right child, parent of x right child)
- ▶ do right roation around grand-parent followed by right rotation around parent (resp. left rotations)







Static Optimality

Suppose we have a sequence of m find-operations. find(x) appears h_x times in this sequence.

The cost of a static search tree *T* is:

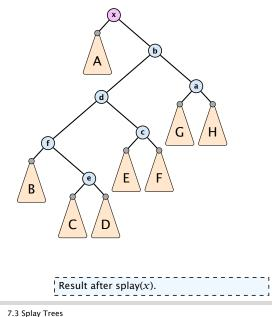
$$cost(T) = m + \sum_{x} h_{x} \operatorname{depth}_{T}(x)$$

The total cost for processing the sequence on a splay-tree is $\mathcal{O}(\cos t(T_{\min}))$, where T_{\min} is an optimal static search tree.

> $depth_T(x)$ is the number of edges on a path from the root of T to x. Theorem given without proof.

> > 173

Splay vs. Move to Root



Ernst Mayr, Harald Räcke

172

Dynamic Optimality

Let S be a sequence with m find-operations.

Let A be a data-structure based on a search tree:

- the cost for accessing element x is 1 + depth(x);
- after accessing x the tree may be re-arranged through rotations:

Conjecture:

A splay tree that only contains elements from *S* has cost $\mathcal{O}(\cot(A,S))$, for processing S.

Lemma 5

Splay Trees have an amortized running time of $O(\log n)$ for all operations.

Ernst Mayr, Harald Räcke

7.3 Splay Trees

175

177

Potential Method

Introduce a potential for the data structure.

- $ightharpoonup \Phi(D_i)$ is the potential after the *i*-th operation.
- \blacktriangleright Amortized cost of the *i*-th operation is

$$\hat{c}_i = c_i + \Phi(D_i) - \Phi(D_{i-1}) .$$

▶ Show that $\Phi(D_i) \ge \Phi(D_0)$.

Then

$$\sum_{i=1}^{k} c_i \le \sum_{i=1}^{k} c_i + \Phi(D_k) - \Phi(D_0) = \sum_{i=1}^{k} \hat{c}_i$$

This means the amortized costs can be used to derive a bound on the total cost.

∐|∐∐ Ernst Mayr, Harald Räcke

Amortized Analysis

Definition 6

A data structure with operations $op_1(), \dots, op_k()$ has amortized running times t_1, \ldots, t_k for these operations if the following holds.

Suppose you are given a sequence of operations (starting with an empty data-structure) that operate on at most n elements, and let k_i denote the number of occurences of $op_i()$ within this sequence. Then the actual running time must be at most $\sum_{i} k_{i} \cdot t_{i}(n)$.

7.3 Splay Trees

Ernst Mayr, Harald Räcke

176

Example: Stack

Stack

- ► *S.* push()
- ► S. pop()
- S. multipop(k): removes k items from the stack. If the stack currently contains less than k items it empties the stack.
- ▶ The user has to ensure that pop and multipop do not generate an underflow.

Actual cost:

- ► S. push(): cost 1.
- ► *S*. pop(): cost 1.
- *S.* multipop(k): cost min{size, k} = k.

Example: Stack

Use potential function $\Phi(S)$ = number of elements on the stack.

Amortized cost:

S. push(): cost

$$\hat{C}_{\text{push}} = C_{\text{push}} + \Delta \Phi = 1 + 1 \le 2 .$$

► S. pop(): cost

Note that the analysis becomes wrong if pop() or multipop() are called on an empty stack.

$$\hat{C}_{\text{pop}} = C_{\text{pop}} + \Delta \Phi = 1 - 1 \le 0 .$$

 \triangleright S. multipop(k): cost

$$\hat{C}_{\text{mp}} = C_{\text{mp}} + \Delta \Phi = \min\{\text{size}, k\} - \min\{\text{size}, k\} \le 0$$
.



Ernst Mayr, Harald Räcke

7.3 Splay Trees

179

Example: Binary Counter

Choose potential function $\Phi(x) = k$, where k denotes the number of ones in the binary representation of x.

Amortized cost:

► Changing bit from 0 to 1:

$$\hat{C}_{0\to 1} = C_{0\to 1} + \Delta \Phi = 1 + 1 \le 2$$
.

► Changing bit from 1 to 0:

$$\hat{C}_{1\to 0} = C_{1\to 0} + \Delta \Phi = 1 - 1 \le 0$$
.

▶ Increment: Let k denotes the number of consecutive ones in the least significant bit-positions. An increment involves k $(1 \rightarrow 0)$ -operations, and one $(0 \rightarrow 1)$ -operation.

Hence, the amortized cost is $k\hat{C}_{1\rightarrow 0} + \hat{C}_{0\rightarrow 1} \leq 2$.

Example: Binary Counter

Incrementing a binary counter:

Consider a computational model where each bit-operation costs one time-unit.

Incrementing an n-bit binary counter may require to examine *n*-bits, and maybe change them.

Actual cost:

- ▶ Changing bit from 0 to 1: cost 1.
- ► Changing bit from 1 to 0: cost 1.
- ▶ Increment: cost is k+1, where k is the number of consecutive ones in the least significant bit-positions (e.g., 001101 has k = 1).



7.3 Splay Trees

180

Splay Trees

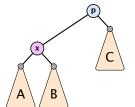
potential function for splay trees:

- ightharpoonup size $s(x) = |T_x|$
- $ightharpoonup rank r(x) = log_2(s(x))$
- $\Phi(T) = \sum_{v \in T} r(v)$

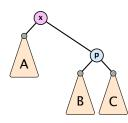
amortized cost = real cost + potential change

The cost is essentially the cost of the splay-operation, which is 1 plus the number of rotations.

Splay: Zig Case







$$\Delta\Phi = r'(x) + r'(p) - r(x) - r(p)$$
$$= r'(p) - r(x)$$
$$\leq r'(x) - r(x)$$

$$\mathsf{cost}_{\mathsf{zig}} \leq 1 + 3(r'(x) - r(x))$$



Ernst Mayr, Harald Räcke

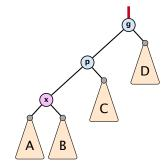
7.3 Splay Trees

183

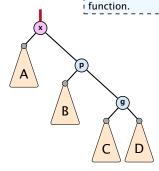
The last inequality holds

because log is a concave

Splay: Zigzig Case



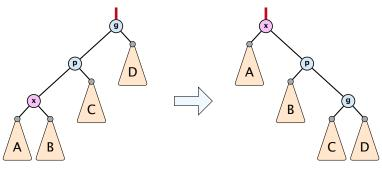




$$\frac{1}{2} \Big(r(x) + r'(g) - 2r'(x) \Big) \\
= \frac{1}{2} \Big(\log(s(x)) + \log(s'(g)) - 2\log(s'(x)) \Big) \\
= \frac{1}{2} \log\Big(\frac{s(x)}{s'(x)} \Big) + \frac{1}{2} \log\Big(\frac{s'(g)}{s'(x)} \Big) \\
\le \log\Big(\frac{1}{2} \frac{s(x)}{s'(x)} + \frac{1}{2} \frac{s'(g)}{s'(x)} \Big) \le \log\Big(\frac{1}{2} \Big) = -1$$

Splay: Zigzig Case

Last inequality follows from next slide.



$$\Delta \Phi = r'(x) + r'(p) + r'(g) - r(x) - r(p) - r(g)$$

$$= r'(p) + r'(g) - r(x) - r(p)$$

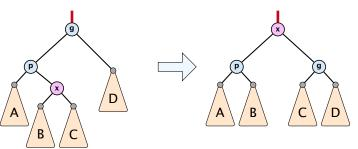
$$\leq r'(x) + r'(g) - r(x) - r(x)$$

$$= r'(x) + r'(g) + r(x) - 3r'(x) + 3r'(x) - r(x) - 2r(x)$$

$$= -2r'(x) + r'(g) + r(x) + 3(r'(x) - r(x))$$

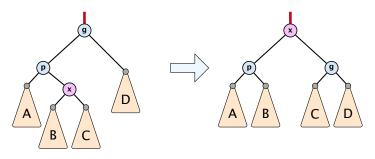
$$\leq -2 + 3(r'(x) - r(x)) \Rightarrow \cos t_{zigzig} \leq 3(r'(x) - r(x))$$

Splay: Zigzag Case



$$\begin{split} \Delta \Phi &= r'(x) + r'(p) + r'(g) - r(x) - r(p) - r(g) \\ &= r'(p) + r'(g) - r(x) - r(p) \\ &\leq r'(p) + r'(g) - r(x) - r(x) \\ &= r'(p) + r'(g) - 2r'(x) + 2r'(x) - 2r(x) \\ &\leq -2 + 2(r'(x) - r(x)) \quad \Rightarrow \text{cost}_{\text{zigzag}} \leq 3(r'(x) - r(x)) \end{split}$$

Splay: Zigzag Case



$$\begin{split} \frac{1}{2} \Big(r'(p) + r'(g) - 2r'(x) \Big) \\ &= \frac{1}{2} \Big(\log(s'(p)) + \log(s'(g)) - 2\log(s'(x)) \Big) \\ &\leq \log \Big(\frac{1}{2} \frac{s'(p)}{s'(x)} + \frac{1}{2} \frac{s'(g)}{s'(x)} \Big) \leq \log \Big(\frac{1}{2} \Big) = -1 \end{split}$$



Ernst Mayr, Harald Räcke

7.3 Splay Trees

185

Amortized cost of the whole splay operation:

$$\leq 1 + 1 + \sum_{\text{steps } t} 3(r_t(x) - r_{t-1}(x))$$

$$= 2 + r(\text{root}) - r_0(x)$$

$$\leq \mathcal{O}(\log n)$$

The first one is added due to the fact that so far for each step of a splay-operation we have only counted the number of rotations, but the cost is 1+#rotations.

The second one comes from the zig-operation. Note that we have at most one zig-operation during a splay.



Ernst Mayr, Harald Räcke

7.3 Splay Trees

186

Splay Trees

Bibliography

7.4 Augmenting Data Structures

Suppose you want to develop a data structure with:

- Insert(x): insert element x.
- Search(k): search for element with key k.
- **Delete**(x): delete element referenced by pointer x.
- find-by-rank(ℓ): return the ℓ -th element; return "error" if the data-structure contains less than \(\ell \) elements.

Augment an existing data-structure instead of developing a new one.

7.4 Augmenting Data Structures

How to augment a data-structure

- 1. choose an underlying data-structure
- 2. determine additional information to be stored in the underlying structure
- 3. verify/show how the additional information can be maintained for the basic modifying operations on the underlying structure.
- 4. develop the new operations
- · Of course, the above steps heavily depend on each other. For example it makes no sense to choose additional information to be stored (Step 2), and later realize that either the information cannot be maintained efficiently (Step 3) or is not sufficient to support the new operations (Step 4).
- However, the above outline is a good way to describe/document a new data-structure.



||||||||| Ernst Mayr, Harald Räcke

7.4 Augmenting Data Structures

188

190

Goal: Design a data-structure that supports insert, delete, search, and find-by-rank in time $O(\log n)$.

4. How does find-by-rank work? Find-by-rank(k) = Select(root, k) with

7.4 Augmenting Data Structures

Algorithm 11 Select(x, i)

- 1: **if** x = null **then return** error
- 2: **if** left[x] \neq null **then** $r \leftarrow$ left[x]. size +1 **else** $r \leftarrow$ 1
- 3: if i = r then return x
- 4: if i < r then
- **return** Select(left[x], i)
- 6: **else**

Ernst Mavr. Harald Räcke

return Select(right[x], i - r)

7.4 Augmenting Data Structures

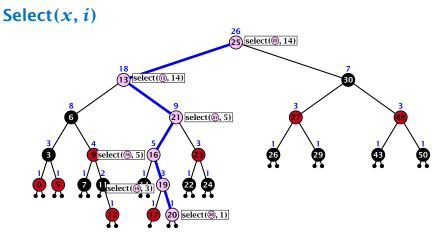
Goal: Design a data-structure that supports insert, delete, search, and find-by-rank in time $\mathcal{O}(\log n)$.

- 1. We choose a red-black tree as the underlying data-structure.
- 2. We store in each node v the size of the sub-tree rooted at v.
- 3. We need to be able to update the size-field in each node without asymptotically affecting the running time of insert, delete, and search. We come back to this step later...

Ernst Mayr, Harald Räcke

7.4 Augmenting Data Structures

189



Find-by-rank:

- decide whether you have to proceed into the left or right sub-tree
- adjust the rank that you are searching for if you go right



7.4 Augmenting Data Structures

Goal: Design a data-structure that supports insert, delete, search, and find-by-rank in time $O(\log n)$.

3. How do we maintain information?

Search(*k*): Nothing to do.

Insert(x): When going down the search path increase the size field for each visited node. Maintain the size field during rotations.

Delete(x): Directly after splicing out a node traverse the path from the spliced out node upwards, and decrease the size counter on every node on this path. Maintain the size field during rotations.



7.4 Augmenting Data Structures

192

Augmenting Data Structures

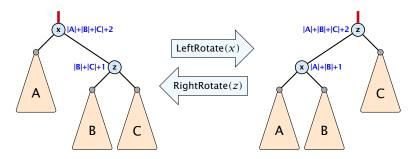
Bibliography

[CLRS90] Thomas H. Cormen, Charles E. Leiserson, Ron L. Rivest, Clifford Stein: Introduction to Algorithms (3rd ed.), MIT Press and McGraw-Hill, 2009

See Chapter 14 of [CLRS90].

Rotations

The only operation during the fix-up procedure that alters the tree and requires an update of the size-field:



The nodes x and z are the only nodes changing their size-fields.

The new size-fields can be computed locally from the size-fields of the children.

Ernst Mayr, Harald Räcke

7.4 Augmenting Data Structures

193

7.5 (a, b)-trees

Definition 7

For $b \ge 2a - 1$ an (a, b)-tree is a search tree with the following properties

- 1. all leaves have the same distance to the root
- 2. every internal non-root vertex v has at least a and at most *b* children
- 3. the root has degree at least 2 if the tree is non-empty
- 4. the internal vertices do not contain data, but only keys (external search tree)
- 5. there is a special dummy leaf node with key-value ∞

7.5 (a, b)-trees

Each internal node v with d(v) children stores d-1 keys k_1, \dots, k_{d-1} . The *i*-th subtree of v fulfills

$$k_{i-1} < \text{key in } i\text{-th sub-tree } \leq k_i$$
,

where we use $k_0 = -\infty$ and $k_d = \infty$.



Ernst Mayr, Ha<u>rald Räcke</u>

7.5 (a, b)-trees

195

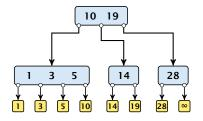
7.5 (a, b)-trees

Variants

- ▶ The dummy leaf element may not exist; it only makes implementation more convenient.
- ▶ Variants in which b = 2a are commonly referred to as B-trees.
- ▶ A B-tree usually refers to the variant in which keys and data are stored at internal nodes.
- ightharpoonup A B^+ tree stores the data only at leaf nodes as in our definition. Sometimes the leaf nodes are also connected in a linear list data structure to speed up the computation of successors and predecessors.
- ightharpoonup A B^* tree requires that a node is at least 2/3-full as opposed to 1/2-full (the requirement of a B-tree).

7.5 (a, b)-trees

Example 8



Ernst Mayr, Harald Räcke

7.5 (a, b)-trees

196

Lemma 9

Let T be an (a, b)-tree for n > 0 elements (i.e., n + 1 leaf nodes) and height h (number of edges from root to a leaf vertex). Then

1.
$$2a^{h-1} \le n+1 \le b^h$$

2.
$$\log_b(n+1) \le h \le 1 + \log_a(\frac{n+1}{2})$$

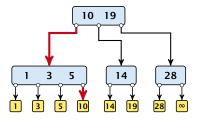
Proof.

- If n > 0 the root has degree at least 2 and all other nodes have degree at least a. This gives that the number of leaf nodes is at least $2a^{h-1}$.
- Analogously, the degree of any node is at most b and, hence, the number of leaf nodes at most b^h .

 \Box

Search

Search(8)



The search is straightforward. It is only important that you need to go all the way to the leaf.

Time: $\mathcal{O}(b \cdot h) = \mathcal{O}(b \cdot \log n)$, if the individual nodes are organized as linear lists.



||||||||| Ernst Mayr, Harald Räcke

7.5 (a, b)-trees

199

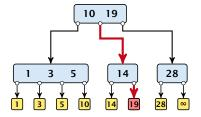
Insert

Insert element x:

- \triangleright Follow the path as if searching for key[x].
- If this search ends in leaf ℓ , insert x before this leaf.
- ▶ For this add key[x] to the key-list of the last internal node \boldsymbol{v} on the path.
- ▶ If after the insert v contains b nodes, do Rebalance(v).

Search

Search(19)



The search is straightforward. It is only important that you need to go all the way to the leaf.

Time: $\mathcal{O}(b \cdot h) = \mathcal{O}(b \cdot \log n)$, if the individual nodes are organized as linear lists.

Ernst Mayr, Harald Räcke

7.5 (a, b)-trees

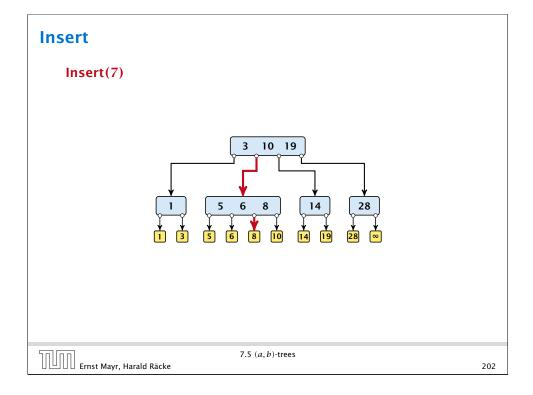
199

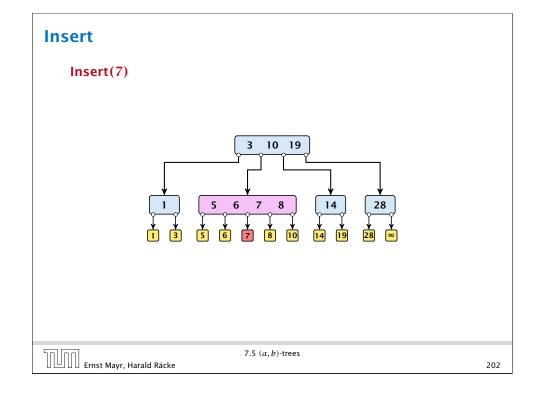
Insert

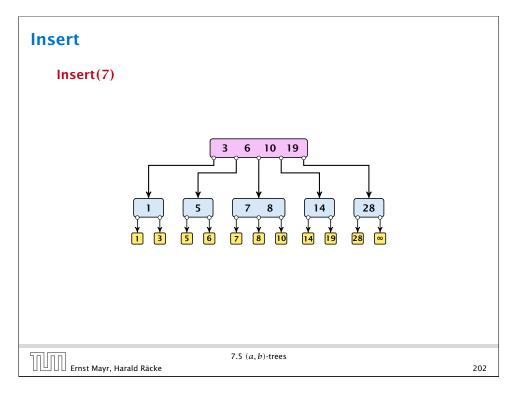
Rebalance(v):

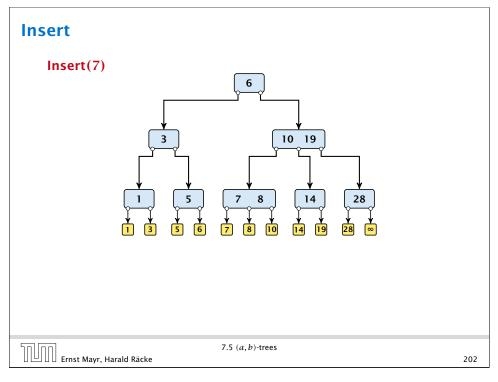
- Let k_i , i = 1, ..., b denote the keys stored in v.
- ▶ Let $j := \lfloor \frac{b+1}{2} \rfloor$ be the middle element.
- Create two nodes v_1 , and v_2 . v_1 gets all keys k_1, \ldots, k_{i-1} and v_2 gets keys k_{i+1}, \ldots, k_h .
- ▶ Both nodes get at least $\lfloor \frac{b-1}{2} \rfloor$ keys, and have therefore degree at least $\lfloor \frac{b-1}{2} \rfloor + 1 \ge a$ since $b \ge 2a - 1$.
- ▶ They get at most $\lceil \frac{b-1}{2} \rceil$ keys, and have therefore degree at most $\lceil \frac{b-1}{2} \rceil + 1 \le b$ (since $b \ge 2$).
- ▶ The key k_i is promoted to the parent of v. The current pointer to v is altered to point to v_1 , and a new pointer (to the right of k_i) in the parent is added to point to v_2 .
- Then, re-balance the parent.

201









Delete

Delete element x (pointer to leaf vertex):

- Let v denote the parent of x. If key[x] is contained in v, remove the key from v, and delete the leaf vertex.
- ightharpoonup Otherwise delete the key of the predecessor of x from v; delete the leaf vertex; and replace the occurrence of key[x]in internal nodes by the predecessor key. (Note that it appears in exactly one internal vertex).
- If now the number of keys in v is below a-1 perform Rebalance' (v).



Ernst Mayr, Harald Räcke

7.5 (a, b)-trees

203

205

Delete

Rebalance'(v):

- If there is a neighbour of v that has at least a keys take over the largest (if right neighbor) or smallest (if left neighbour) and the corresponding sub-tree.
- ▶ If not: merge v with one of its neighbours.
- ▶ The merged node contains at most (a-2) + (a-1) + 1keys, and has therefore at most $2a - 1 \le b$ successors.
- ► Then rebalance the parent.
- During this process the root may become empty. In this case the root is deleted and the height of the tree decreases.

7.5 (a, b)-trees



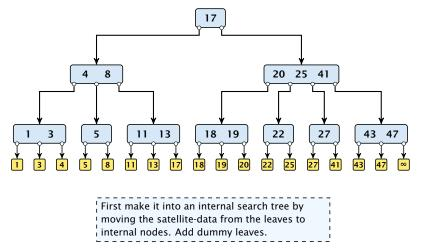
204

Delete

Animation for deleting in an (a,b)-tree is only available in the lecture version of the slides.

(2, 4)-trees and red black trees

There is a close relation between red-black trees and (2,4)-trees:

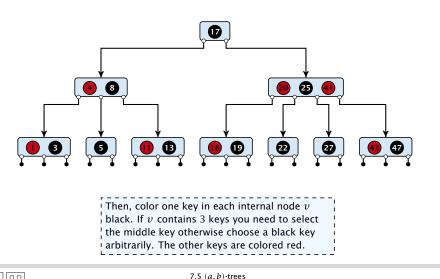


Ernst Mayr, Harald Räcke

7.5 (a, b)-trees

(2, 4)-trees and red black trees

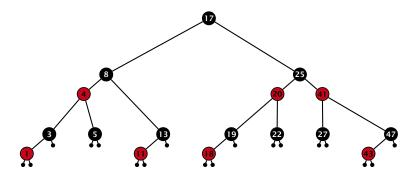
There is a close relation between red-black trees and (2,4)-trees:



(2, 4)-trees and red black trees

||<u>||</u>|||| Ernst Mayr, Harald Räcke

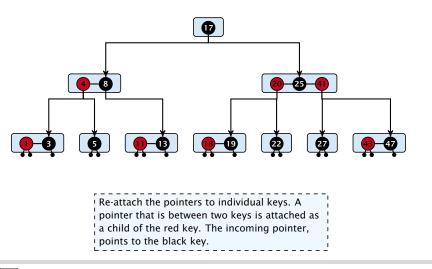
There is a close relation between red-black trees and (2,4)-trees:



Note that this correspondence is not unique. In particular, there are different red-black trees that correspond to the same (2,4)-tree.

(2, 4)-trees and red black trees

There is a close relation between red-black trees and (2,4)-trees:



Ernst Mayr, Harald Räcke

7.5 (a, b)-trees

206

Augmenting Data Structures

Bibliography

Kurt Mehlhorn, Peter Sanders:

Algorithms and Data Structures — The Basic Toolbox,

Springer, 2008

[CLRS90] Thomas H. Cormen, Charles E. Leiserson, Ron L. Rivest, Clifford Stein:

Introduction to algorithms (3rd ed.),

MIT Press and McGraw-Hill, 2009

A description of B-trees (a specific variant of (a,b)-trees) can be found in Chapter 18 of [CLRS90]. Chapter 7.2 of [MS08] discusses (a, b)-trees as discussed in the lecture.

Ernst Mayr, Harald Räcke

7.5 (a, b)-trees

206

206

7.6 Skip Lists

Why do we not use a list for implementing the ADT Dynamic Set?

- \blacktriangleright time for search $\Theta(n)$
- time for insert $\Theta(n)$ (dominated by searching the item)
- \blacktriangleright time for delete $\Theta(1)$ if we are given a handle to the object, otw. $\Theta(n)$



Ernst Mayr, Harald Räcke

7.6 Skip Lists

207

209

7.6 Skip Lists

Add more express lanes. Lane L_i contains roughly every $\frac{L_{i-1}}{L_i}$ -th item from list L_{i-1} .

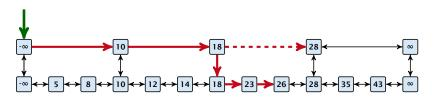
Search(x) $(k + 1 \text{ lists } L_0, \ldots, L_k)$

- Find the largest item in list L_k that is smaller than x. At most $|L_k| + 2$ steps.
- Find the largest item in list L_{k-1} that is smaller than x. At most $\left\lceil \frac{|L_{k-1}|}{|L_k|+1} \right\rceil + 2$ steps.
- Find the largest item in list L_{k-2} that is smaller than x. At most $\left\lceil \frac{|L_{k-2}|}{|L_{k-1}|+1} \right\rceil + 2$ steps.
- ▶ At most $|L_k| + \sum_{i=1}^k \frac{L_{i-1}}{L_i} + 3(k+1)$ steps.

7.6 Skip Lists

How can we improve the search-operation?

Add an express lane:



Let $|L_1|$ denote the number of elements in the "express lane", and $|L_0| = n$ the number of all elements (ignoring dummy elements).

Worst case search time: $|L_1| + \frac{|L_0|}{|L_1|}$ (ignoring additive constants)

Choose $|L_1| = \sqrt{n}$. Then search time $\Theta(\sqrt{n})$.

7.6 Skip Lists

Choose ratios between list-lengths evenly, i.e., $\frac{|L_{i-1}|}{|L_i|} = r$, and, hence, $L_k \approx r^{-k}n$.

Worst case running time is: $\mathcal{O}(r^{-k}n + kr)$.

Choose $r = n^{\frac{1}{k+1}}$. Then

$$r^{-k}n + kr = \left(n^{\frac{1}{k+1}}\right)^{-k}n + kn^{\frac{1}{k+1}}$$
$$= n^{1-\frac{k}{k+1}} + kn^{\frac{1}{k+1}}$$
$$= (k+1)n^{\frac{1}{k+1}}.$$

Choosing $k = \Theta(\log n)$ gives a logarithmic running time.

7.6 Skip Lists

How to do insert and delete?

ightharpoonup If we want that in L_i we always skip over roughly the same number of elements in L_{i-1} an insert or delete may require a lot of re-organisation.

Use randomization instead!



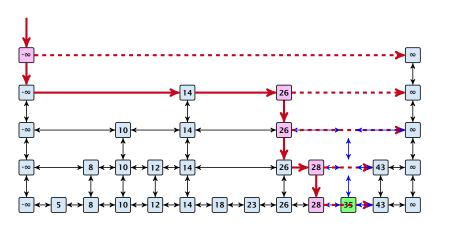
Ernst Mayr, Harald Räcke

7.6 Skip Lists

211

7.6 Skip Lists

Insert (35):



7.6 Skip Lists

7.6 Skip Lists

Insert:

- A search operation gives you the insert position for element x in every list.
- Flip a coin until it shows head, and record the number $t \in \{1, 2, ...\}$ of trials needed.
- ▶ Insert x into lists L_0, \ldots, L_{t-1} .

Delete:

- You get all predecessors via backward pointers.
- Delete x in all lists it actually appears in.

The time for both operations is dominated by the search time.



7.6 Skip Lists

212

High Probability

Definition 10 (High Probability)

We say a **randomized** algorithm has running time $O(\log n)$ with high probability if for any constant α the running time is at most $\mathcal{O}(\log n)$ with probability at least $1 - \frac{1}{n^{\alpha}}$.

Here the \mathcal{O} -notation hides a constant that may depend on α .

7.6 Skip Lists

High Probability

Suppose there are a polynomially many events E_1, E_2, \dots, E_ℓ , $\ell = n^c$ each holding with high probability (e.g. E_i may be the event that the *i*-th search in a skip list takes time at most $\mathcal{O}(\log n)$).

Then the probability that all E_i hold is at least

$$\Pr[E_1 \wedge \cdots \wedge E_{\ell}] = 1 - \Pr[\bar{E}_1 \vee \cdots \vee \bar{E}_{\ell}]$$

$$\geq 1 - n^c \cdot n^{-\alpha}$$

$$= 1 - n^{c - \alpha}.$$

This means $Pr[E_1 \wedge \cdots \wedge E_\ell]$ holds with high probability.



Ernst Mayr, Harald Räcke

7.6 Skip Lists

215

7.6 Skip Lists

Lemma 11

A search (and, hence, also insert and delete) in a skip list with nelements takes time O(logn) with high probability (w. h. p.).

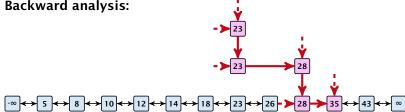


7.6 Skip Lists

216

7.6 Skip Lists

Backward analysis:

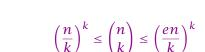


At each point the path goes up with probability 1/2 and left with probability 1/2.

We show that w.h.p:

- ► A "long" search path must also go very high.
- ▶ There are no elements in high lists.

From this it follows that w.h.p. there are no long paths.



$$\binom{n}{k} = \frac{n!}{k! \cdot (n-k)!} = \frac{n \cdot \ldots \cdot (n-k+1)}{k \cdot \ldots \cdot 1} \ge \left(\frac{n}{k}\right)^k$$

$$\binom{n}{k} = \frac{n \cdot \dots \cdot (n - k + 1)}{k!} \le \frac{n^k}{k!} = \frac{n^k \cdot k^k}{k^k \cdot k!}$$
$$= \left(\frac{n}{k}\right)^k \cdot \frac{k^k}{k!} \le \left(\frac{en}{k}\right)^k$$

7.6 Skip Lists

Let $E_{z,k}$ denote the event that a search path is of length z(number of edges) but does not visit a list above L_k .

In particular, this means that during the construction in the backward analysis we see at most k heads (i.e., coin flips that tell you to go up) in z trials.



Ernst Mayr, Harald Räcke

7.6 Skip Lists

219

7.6 Skip Lists

So far we fixed $k = \gamma \log n$, $\gamma \ge 1$, and $z = 7\alpha\gamma \log n$, $\alpha \ge 1$.

This means that a search path of length $\Omega(\log n)$ visits a list on a level $\Omega(\log n)$, w.h.p.

Let A_{k+1} denote the event that the list L_{k+1} is non-empty. Then

$$\Pr[A_{k+1}] \le n2^{-(k+1)} \le n^{-(\gamma-1)}$$
.

For the search to take at least $z = 7\alpha y \log n$ steps either the event $E_{z,k}$ or the event A_{k+1} must hold. Hence.

$$\Pr[\text{search requires } z \text{ steps}] \le \Pr[E_{z,k}] + \Pr[A_{k+1}]$$

 $< n^{-\alpha} + n^{-(\gamma-1)}$

This means, the search requires at most z steps, w. h. p.

7.6 Skip Lists

 $Pr[E_{z,k}] \leq Pr[at most k heads in z trials]$

$$\leq \binom{z}{k} 2^{-(z-k)} \leq \left(\frac{ez}{k}\right)^k 2^{-(z-k)} \leq \left(\frac{2ez}{k}\right)^k 2^{-z}$$

choosing $k = \gamma \log n$ with $\gamma \ge 1$ and $z = (\beta + \alpha)\gamma \log n$

$$\leq \left(\frac{2ez}{k}\right)^k 2^{-\beta k} \cdot n^{-\gamma \alpha} \leq \left(\frac{2ez}{2^{\beta}k}\right)^k \cdot n^{-\alpha} \\
\leq \left(\frac{2e(\beta + \alpha)}{2^{\beta}}\right)^k n^{-\alpha}$$

now choosing $\beta = 6\alpha$ gives

$$\leq \left(\frac{42\alpha}{64^{\alpha}}\right)^k n^{-\alpha} \leq n^{-\alpha}$$

for $\alpha > 1$.

Ernst Mayr, Harald Räcke

7.6 Skip Lists

220

Skip Lists

Bibliography

[GT98] Michael T. Goodrich, Roberto Tamassia Data Structures and Algorithms in JAVA John Wiley, 1998

Skip lists are covered in Chapter 7.5 of [GT98].

7.7 Hashing

Dictionary:

- \triangleright S. insert(x): Insert an element x.
- \triangleright S. delete(x): Delete the element pointed to by x.
- \triangleright S. search(k): Return a pointer to an element e with key[e] = k in S if it exists; otherwise return null.

So far we have implemented the search for a key by carefully choosing split-elements.

Then the memory location of an object x with key k is determined by successively comparing *k* to split-elements.

Hashing tries to directly compute the memory location from the given key. The goal is to have constant search time.



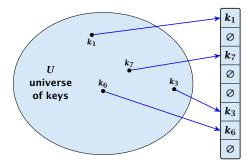
Ernst Mayr, Harald Räcke

7.7 Hashing

222

Direct Addressing

Ideally the hash function maps all keys to different memory locations.



This special case is known as Direct Addressing. It is usually very unrealistic as the universe of keys typically is guite large, and in particular larger than the available memory.

7.7 Hashing

Definitions:

- ▶ Universe U of keys, e.g., $U \subseteq \mathbb{N}_0$. U very large.
- ▶ Set $S \subseteq U$ of keys, $|S| = m \le |U|$.
- Array T[0, ..., n-1] hash-table.
- ▶ Hash function $h: U \rightarrow [0, ..., n-1]$.

The hash-function h should fulfill:

- Fast to evaluate.
- Small storage requirement.
- Good distribution of elements over the whole table.



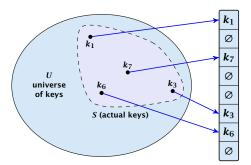
7.7 Hashing

223

Perfect Hashing

Ernst Mayr, Harald Räcke

Suppose that we know the set S of actual keys (no insert/no delete). Then we may want to design a simple hash-function that maps all these keys to different memory locations.



Such a hash function h is called a perfect hash function for set S.

Collisions

If we do not know the keys in advance, the best we can hope for is that the hash function distributes keys evenly across the table.

Problem: Collisions

Usually the universe U is much larger than the table-size n.

Hence, there may be two elements k_1, k_2 from the set S that map to the same memory location (i.e., $h(k_1) = h(k_2)$). This is called a collision.



Ernst Mayr, Harald Räcke

7.7 Hashing

226

Collisions

Proof.

Let $A_{m,n}$ denote the event that inserting m keys into a table of size n does not generate a collision. Then

$$\Pr[A_{m,n}] = \prod_{\ell=1}^{m} \frac{n-\ell+1}{n} = \prod_{j=0}^{m-1} \left(1 - \frac{j}{n}\right)$$

$$\leq \prod_{j=0}^{m-1} e^{-j/n} = e^{-\sum_{j=0}^{m-1} \frac{j}{n}} = e^{-\frac{m(m-1)}{2n}} .$$

Here the first equality follows since the ℓ -th element that is hashed has a probability of $\frac{n-\ell+1}{n}$ to not generate a collision under the condition that the previous elements did not induce collisions.

Collisions

Typically, collisions do not appear once the size of the set *S* of actual keys gets close to n, but already when $|S| \ge \omega(\sqrt{n})$.

Lemma 12

The probability of having a collision when hashing m elements into a table of size n under uniform hashing is at least

$$1 - e^{-\frac{m(m-1)}{2n}} \approx 1 - e^{-\frac{m^2}{2n}}$$
.

Uniform hashing:

Choose a hash function uniformly at random from all functions $f: U \to [0, ..., n-1].$

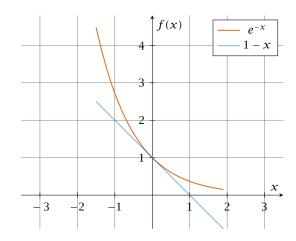


7.7 Hashing

227

Collisions

Ernst Mayr, Harald Räcke



The inequality $1 - x \le e^{-x}$ is derived by stopping the Taylor-expansion of e^{-x} after the second term.

Resolving Collisions

The methods for dealing with collisions can be classified into the two main types

- open addressing, aka. closed hashing
- hashing with chaining, aka. closed addressing, open hashing.

There are applications e.g. computer chess where you do not resolve collisions at all.



Ernst Mayr, Harald Räcke

7.7 Hashing

230

Hashing with Chaining

Let *A* denote a strategy for resolving collisions. We use the following notation:

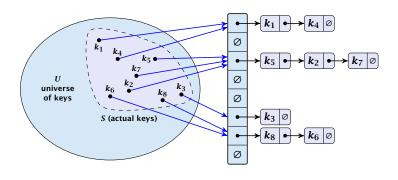
- $ightharpoonup A^+$ denotes the average time for a **successful** search when using A;
- \rightarrow A⁻ denotes the average time for an **unsuccessful** search when using A;
- We parameterize the complexity results in terms of $\alpha := \frac{m}{n}$, the so-called fill factor of the hash-table.

We assume uniform hashing for the following analysis.

Hashing with Chaining

Arrange elements that map to the same position in a linear list.

- Access: compute h(x) and search list for key[x].
- Insert: insert at the front of the list.





7.7 Hashing

231

Hashing with Chaining

The time required for an unsuccessful search is 1 plus the length of the list that is examined. The average length of a list is $\alpha = \frac{m}{n}$. Hence, if A is the collision resolving strategy "Hashing with Chaining" we have

$$A^- = 1 + \alpha .$$

Hashing with Chaining

For a successful search observe that we do **not** choose a list at random, but we consider a random key k in the hash-table and ask for the search-time for k.

This is 1 plus the number of elements that lie before k in k's list.

Let k_{ℓ} denote the ℓ -th key inserted into the table.

Let for two keys k_i and k_j , X_{ij} denote the indicator variable for the event that k_i and k_j hash to the same position. Clearly, $Pr[X_{ij} = 1] = 1/n$ for uniform hashing.

The expected successful search cost is

$$E\left[\frac{1}{m}\sum_{i=1}^{m}\left(1+\sum_{j=i+1}^{m}X_{ij}\right)\right]$$
cost for key k_i



|||||||| Ernst Mayr, Harald Räcke

7.7 Hashing

234

Hashing with Chaining

Disadvantages:

- pointers increase memory requirements
- pointers may lead to bad cache efficiency

Advantages:

- ▶ no à priori limit on the number of elements
- deletion can be implemented efficiently
- by using balanced trees instead of linked list one can also obtain worst-case guarantees.

Hashing with Chaining

$$E\left[\frac{1}{m}\sum_{i=1}^{m}\left(1+\sum_{j=i+1}^{m}X_{ij}\right)\right] = \frac{1}{m}\sum_{i=1}^{m}\left(1+\sum_{j=i+1}^{m}E\left[X_{ij}\right]\right)$$

$$= \frac{1}{m}\sum_{i=1}^{m}\left(1+\sum_{j=i+1}^{m}\frac{1}{n}\right)$$

$$= 1+\frac{1}{mn}\sum_{i=1}^{m}(m-i)$$

$$= 1+\frac{1}{mn}\left(m^{2}-\frac{m(m+1)}{2}\right)$$

$$= 1+\frac{m-1}{2n}=1+\frac{\alpha}{2}-\frac{\alpha}{2m}.$$

Hence, the expected cost for a successful search is $A^+ \leq 1 + \frac{\alpha}{2}$.



Ernst Mayr, Harald Räcke

7.7 Hashing

235

Open Addressing

All objects are stored in the table itself.

Define a function h(k, j) that determines the table-position to be examined in the *i*-th step. The values $h(k,0),\ldots,h(k,n-1)$ must form a permutation of $0, \ldots, n-1$.

Search(k): Try position h(k, 0); if it is empty your search fails; otw. continue with h(k,1), h(k,2),

Insert(x): Search until you find an empty slot; insert your element there. If your search reaches h(k, n-1), and this slot is non-empty then your table is full.

Open Addressing

Choices for h(k, j):

Linear probing:

 $h(k, i) = h(k) + i \mod n$ (sometimes: $h(k, i) = h(k) + ci \mod n$).

Quadratic probing:

 $h(k,i) = h(k) + c_1 i + c_2 i^2 \mod n$.

► Double hashing:

 $h(k, i) = h_1(k) + ih_2(k) \mod n$.

For quadratic probing and double hashing one has to ensure that the search covers all positions in the table (i.e., for double hashing $h_2(k)$ must be relatively prime to n (teilerfremd); for quadratic probing c_1 and c_2 have to be chosen carefully).



Ernst Mayr, Harald Räcke

7.7 Hashing

238

240

Quadratic Probing

- ▶ Not as cache-efficient as Linear Probing.
- Secondary clustering: caused by the fact that all keys mapped to the same position have the same probe sequence.

Lemma 14

Let Q be the method of quadratic probing for resolving collisions:

$$Q^+ \approx 1 + \ln\left(\frac{1}{1-\alpha}\right) - \frac{\alpha}{2}$$

$$Q^{-} \approx \frac{1}{1-\alpha} + \ln\left(\frac{1}{1-\alpha}\right) - \alpha$$

Linear Probing

- Advantage: Cache-efficiency. The new probe position is very likely to be in the cache.
- ▶ Disadvantage: Primary clustering. Long sequences of occupied table-positions get longer as they have a larger probability to be hit. Furthermore, they can merge forming larger sequences.

Lemma 13

Let L be the method of linear probing for resolving collisions:

$$L^+ \approx \frac{1}{2} \left(1 + \frac{1}{1 - \alpha} \right)$$

$$L^{-} \approx \frac{1}{2} \left(1 + \frac{1}{(1 - \alpha)^2} \right)$$



7.7 Hashing

239

241

Double Hashing

Any probe into the hash-table usually creates a cache-miss.

Lemma 15

Let A be the method of double hashing for resolving collisions:

$$D^+ pprox rac{1}{lpha} \ln \left(rac{1}{1-lpha}
ight)$$

$$D^- \approx \frac{1}{1-\alpha}$$

Open Addressing

Some values:

α	Linear Probing		Quadratic Probing		Double Hashing	
	L^+	L-	Q^+	Q^-	D^+	D^-
0.5	1.5	2.5	1.44	2.19	1.39	2
0.9	5.5	50.5	2.85	11.40	2.55	10
0.95	10.5	200.5	3.52	22.05	3.15	20

Ernst Mayr, Harald Räcke

7.7 Hashing

242

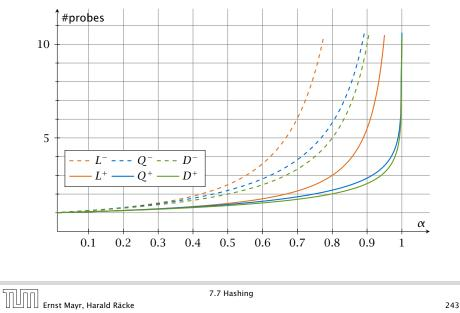
244

Analysis of Idealized Open Address Hashing

We analyze the time for a search in a very idealized Open Addressing scheme.

▶ The probe sequence h(k,0), h(k,1), h(k,2),... is equally likely to be any permutation of (0, 1, ..., n-1).

Open Addressing



243

Analysis of Idealized Open Address Hashing

Let *X* denote a random variable describing the number of probes in an unsuccessful search.

Let A_i denote the event that the *i*-th probe occurs and is to a non-empty slot.

$$Pr[A_1 \cap A_2 \cap \cdots \cap A_{i-1}]$$

$$= Pr[A_1] \cdot Pr[A_2 \mid A_1] \cdot Pr[A_3 \mid A_1 \cap A_2] \cdot \cdots \cdot Pr[A_{i-1} \mid A_1 \cap \cdots \cap A_{i-2}]$$

$$\Pr[X \ge i] = \frac{m}{n} \cdot \frac{m-1}{n-1} \cdot \frac{m-2}{n-2} \cdot \dots \cdot \frac{m-i+2}{n-i+2}$$
$$\le \left(\frac{m}{n}\right)^{i-1} = \alpha^{i-1} .$$

7.7 Hashing

Analysis of Idealized Open Address Hashing

$$E[X] = \sum_{i=1}^{\infty} \Pr[X \ge i] \le \sum_{i=1}^{\infty} \alpha^{i-1} = \sum_{i=0}^{\infty} \alpha^{i} = \frac{1}{1-\alpha}.$$

$$\frac{1}{1-\alpha}=1+\alpha+\alpha^2+\alpha^3+\dots$$

Ernst Mayr, Harald Räcke

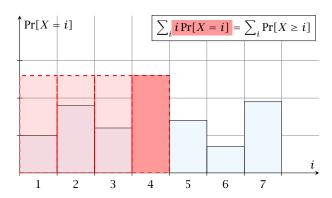
7.7 Hashing

246

247

Analysis of Idealized Open Address Hashing

$$i = 4$$

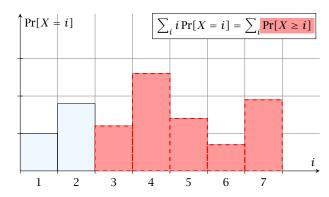


The j-th rectangle appears in both sums j times. (j times in the first due to multiplication with j; and j times in the second for summands $i = 1, 2, \dots, j$

Ernst Mavr. Harald Räcke

Analysis of Idealized Open Address Hashing

$$i = 3$$



The j-th rectangle appears in both sums j times. (j times in the first due to multiplication with j; and j times in the second for summands $i = 1, 2, \dots, j$



7.7 Hashing

247

Analysis of Idealized Open Address Hashing

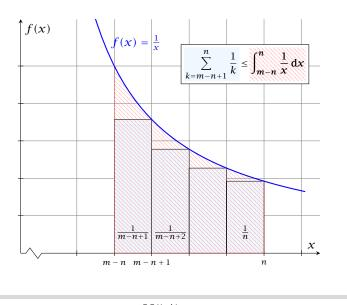
The number of probes in a successful search for k is equal to the number of probes made in an unsuccessful search for k at the time that k is inserted.

Let k be the i+1-st element. The expected time for a search for k is at most $\frac{1}{1-i/n} = \frac{n}{n-i}$.

$$\frac{1}{m} \sum_{i=0}^{m-1} \frac{n}{n-i} = \frac{n}{m} \sum_{i=0}^{m-1} \frac{1}{n-i} = \frac{1}{\alpha} \sum_{k=n-m+1}^{n} \frac{1}{k}$$

$$\leq \frac{1}{\alpha} \int_{n-m}^{n} \frac{1}{x} dx = \frac{1}{\alpha} \ln \frac{n}{n-m} = \frac{1}{\alpha} \ln \frac{1}{1-\alpha} .$$

Analysis of Idealized Open Address Hashing



Ernst Mayr, Harald Räcke

7.7 Hashing

249

Deletions in Hashtables

- ▶ Simply removing a key might interrupt the probe sequence of other keys which then cannot be found anymore.
- ▶ One can delete an element by replacing it with a deleted-marker.
 - During an insertion if a deleted-marker is encountered an element can be inserted there.
 - During a search a deleted-marker must not be used to terminate the probe sequence.
- ▶ The table could fill up with deleted-markers leading to bad performance.
- ▶ If a table contains many deleted-markers (linear fraction of the keys) one can rehash the whole table and amortize the cost for this rehash against the cost for the deletions.

Deletions in Hashtables

How do we delete in a hash-table?

For hashing with chaining this is not a problem. Simply search for the key, and delete the item in the corresponding list.

7.7 Hashing

For open addressing this is difficult.

Ernst Mayr, Harald Räcke

250

Deletions for Linear Probing

- ► For Linear Probing one can delete elements without using deletion-markers.
- ▶ Upon a deletion elements that are further down in the probe-sequence may be moved to guarantee that they are still found during a search.

Deletions for Linear Probing

Algorithm 12 delete(p)

1: $T[p] \leftarrow \text{null}$

2: $p \leftarrow \operatorname{succ}(p)$

3: while $T[p] \neq \text{null do}$

 $\gamma \leftarrow T[p]$ 4:

 $T[p] \leftarrow \text{null}$ 5:

 $p \leftarrow \operatorname{succ}(p)$ 6:

 $insert(\gamma)$

p is the index into the table-cell that contains the object to be deleted.

Pointers into the hash-table become invalid.



Ernst Mayr, Harald Räcke

7.7 Hashing

253

Universal Hashing

Definition 16

A class \mathcal{H} of hash-functions from the universe U into the set $\{0,\ldots,n-1\}$ is called universal if for all $u_1,u_2\in U$ with $u_1\neq u_2$

$$\Pr[h(u_1) = h(u_2)] \le \frac{1}{n} ,$$

where the probability is w.r.t. the choice of a random hash-function from set \mathcal{H} .

Note that this means that the probability of a collision between two arbitrary elements is at most $\frac{1}{n}$.

Universal Hashing

Regardless, of the choice of hash-function there is always an input (a set of keys) that has a very poor worst-case behaviour.

Therefore, so far we assumed that the hash-function is random so that regardless of the input the average case behaviour is good.

However, the assumption of uniform hashing that h is chosen randomly from all functions $f: U \to [0, ..., n-1]$ is clearly unrealistic as there are $n^{|U|}$ such functions. Even writing down such a function would take $|U| \log n$ bits.

Universal hashing tries to define a set ${\mathcal H}$ of functions that is much smaller but still leads to good average case behaviour when selecting a hash-function uniformly at random from \mathcal{H} .



Ernst Mayr, Harald Räcke

7.7 Hashing

254

Universal Hashing

Definition 17

Ernst Mayr, Harald Räcke

A class \mathcal{H} of hash-functions from the universe U into the set $\{0, \dots, n-1\}$ is called 2-independent (pairwise independent) if the following two conditions hold

- For any key $u \in U$, and $t \in \{0, ..., n-1\}$ $\Pr[h(u) = t] = \frac{1}{n}$, i.e., a key is distributed uniformly within the hash-table.
- For all $u_1, u_2 \in U$ with $u_1 \neq u_2$, and for any two hash-positions t_1, t_2 :

$$\Pr[h(u_1) = t_1 \wedge h(u_2) = t_2] \le \frac{1}{n^2}.$$

This requirement clearly implies a universal hash-function.

Definition 18

A class \mathcal{H} of hash-functions from the universe U into the set $\{0,\ldots,n-1\}$ is called k-independent if for any choice of $\ell \leq k$ distinct keys $u_1, \ldots, u_\ell \in U$, and for any set of ℓ not necessarily distinct hash-positions t_1, \ldots, t_ℓ :

$$\Pr[h(u_1) = t_1 \wedge \cdots \wedge h(u_\ell) = t_\ell] \leq \frac{1}{n^\ell} ,$$

where the probability is w.r.t. the choice of a random hash-function from set \mathcal{H} .



Ernst Mayr, Harald Räcke

7.7 Hashing

257

Universal Hashing

Definition 19

A class \mathcal{H} of hash-functions from the universe U into the set $\{0,\ldots,n-1\}$ is called (μ,k) -independent if for any choice of $\ell \leq k$ distinct keys $u_1, \ldots, u_\ell \in U$, and for any set of ℓ not necessarily distinct hash-positions t_1, \ldots, t_ℓ :

$$\Pr[h(u_1) = t_1 \wedge \cdots \wedge h(u_\ell) = t_\ell] \leq \frac{\mu}{n^\ell} ,$$

where the probability is w.r.t. the choice of a random hash-function from set \mathcal{H} .



7.7 Hashing

258

Universal Hashing

Let $U := \{0, ..., p-1\}$ for a prime p. Let $\mathbb{Z}_p := \{0, ..., p-1\}$, and let $\mathbb{Z}_{p}^{*} := \{1, \dots, p-1\}$ denote the set of invertible elements in \mathbb{Z}_n .

Define

$$h_{a,b}(x) := (ax + b \mod p) \mod n$$

Lemma 20

The class

$$\mathcal{H} = \{h_{a,b} \mid a \in \mathbb{Z}_p^*, b \in \mathbb{Z}_p\}$$

is a universal class of hash-functions from U to $\{0, \ldots, n-1\}$.

Universal Hashing

Proof.

Let $x, y \in U$ be two distinct keys. We have to show that the probability of a collision is only 1/n.

 $\rightarrow ax + b \not\equiv ay + b \pmod{p}$

If $x \neq y$ then $(x - y) \not\equiv 0 \pmod{p}$.

Multiplying with $a \not\equiv 0 \pmod{p}$ gives

 $a(x - y) \not\equiv 0 \pmod{p}$

where we use that \mathbb{Z}_p is a field (Körper) and, hence, has no zero divisors (nullteilerfrei).

▶ The hash-function does not generate collisions before the \pmod{n} -operation. Furthermore, every choice (a,b) is mapped to a different pair (t_x, t_y) with $t_x := ax + b$ and $t_{\mathcal{V}} := a_{\mathcal{V}} + b$.

This holds because we can compute a and b when given t_x and t_{ν} :

$$t_X \equiv ax + b \pmod{p}$$

$$t_{\mathcal{Y}} \equiv ay + b \tag{mod } p)$$

$$t_{x} - t_{y} \equiv a(x - y) \tag{mod } p)$$

$$t_{\mathcal{Y}} \equiv a\mathcal{Y} + b \tag{mod } p)$$

$$a \equiv (t_X - t_Y)(x - y)^{-1} \pmod{p}$$

$$b \equiv t_{\mathcal{Y}} - a\mathcal{Y} \tag{mod } p)$$

Universal Hashing

As $t_{\mathcal{V}} \neq t_{\mathcal{X}}$ there are

$$\left\lceil \frac{p}{n} \right\rceil - 1 \le \frac{p}{n} + \frac{n-1}{n} - 1 \le \frac{p-1}{n}$$

possibilities for choosing t_{ν} such that the final hash-value creates a collision.

This happens with probability at most $\frac{1}{n}$.

Universal Hashing

There is a one-to-one correspondence between hash-functions (pairs (a, b), $a \neq 0$) and pairs (t_x, t_y) , $t_x \neq t_y$.

Therefore, we can view the first step (before the mod noperation) as choosing a pair (t_x, t_y) , $t_x \neq t_y$ uniformly at random.

What happens when we do the mod n operation?

Fix a value t_x . There are p-1 possible values for choosing t_y .

From the range $0, \dots, p-1$ the values $t_x, t_x + n, t_x + 2n, \dots$ map to t_x after the modulo-operation. These are at most $\lceil p/n \rceil$ values.



Ernst Mayr, Harald Räcke

7.7 Hashing

262

Universal Hashing

It is also possible to show that \mathcal{H} is an (almost) pairwise independent class of hash-functions.

$$\frac{\left\lfloor \frac{p}{n} \right\rfloor^2}{p(p-1)} \le \Pr_{t_x \neq t_y \in \mathbb{Z}_p^2} \left[\begin{array}{c} t_x \bmod n = h_1 \\ t_y \bmod n = h_2 \end{array} \right] \le \frac{\left\lceil \frac{p}{n} \right\rceil^2}{p(p-1)}$$

Note that the middle is the probability that $h(x) = h_1$ and $h(y) = h_2$. The total number of choices for (t_x, t_y) is p(p-1). The number of choices for t_x (t_y) such that $t_x \mod n = h_1$ $(t_y \mod n = h_2)$ lies between $\lfloor \frac{p}{n} \rfloor$ and $\lceil \frac{p}{n} \rceil$.

Definition 21

Let $d \in \mathbb{N}$; $q \ge (d+1)n$ be a prime; and let $\bar{a} \in \{0, ..., q-1\}^{d+1}$. Define for $x \in \{0, ..., q-1\}$

$$h_{\bar{a}}(x) := \Big(\sum_{i=0}^d a_i x^i \bmod q\Big) \bmod n$$
.

Let $\mathcal{H}_n^d := \{h_{\bar{a}} \mid \bar{a} \in \{0, \dots, q-1\}^{d+1}\}$. The class \mathcal{H}_n^d is (e, d + 1)-independent.

Note that in the previous case we had d=1 and chose $a_d \neq 0$.



Ernst Mayr, Harald Räcke

7.7 Hashing

265

Universal Hashing

Fix $\ell \leq d+1$; let $x_1, \ldots, x_\ell \in \{0, \ldots, q-1\}$ be keys, and let t_1, \ldots, t_ℓ denote the corresponding hash-function values.

Let
$$A^\ell = \{h_{\bar{a}} \in \mathcal{H} \mid h_{\bar{a}}(x_i) = t_i \text{ for all } i \in \{1, \dots, \ell\}\}$$

Then

$$h_{\bar{a}} \in A^{\ell} \Leftrightarrow h_{\bar{a}} = f_{\bar{a}} \bmod n$$
 and

$$f_{\bar{a}}(x_i) \in \underbrace{\{t_i + \alpha \cdot n \mid \alpha \in \{0, \dots, \lceil \frac{q}{n} \rceil - 1\}\}}_{=:B_i}$$

In order to obtain the cardinality of A^{ℓ} we choose our polynomial by fixing d+1 points.

We first fix the values for inputs x_1, \ldots, x_ℓ . functions such that every x_i We have

$$|B_1|\cdot\ldots\cdot|B_\ell|$$

possibilities to do this (so that $h_{\bar{a}}(x_i) = t_i$).

- A^{ℓ} denotes the set of hashhits its pre-defined position
- B_i is the set of positions that $f_{\bar{a}}$ can hit so that $h_{\bar{a}}$ still hits

Universal Hashing

For the coefficients $\bar{a} \in \{0, \dots, q-1\}^{d+1}$ let $f_{\bar{a}}$ denote the polynomial

$$f_{\bar{a}}(x) = \left(\sum_{i=0}^{d} a_i x^i\right) \mod q$$

The polynomial is defined by d+1 distinct points.



7.7 Hashing

266

Universal Hashing

Now, we choose $d - \ell + 1$ other inputs and choose their value arbitrarily. We have $a^{d-\ell+1}$ possibilities to do this.

Therefore we have

$$|B_1| \cdot \ldots \cdot |B_{\ell}| \cdot q^{d-\ell+1} \leq \lceil \frac{q}{n} \rceil^{\ell} \cdot q^{d-\ell+1}$$

possibilities to choose \bar{a} such that $h_{\bar{a}} \in A_{\ell}$.

Therefore the probability of choosing $h_{\bar{a}}$ from A_{ℓ} is only

$$\frac{\left\lceil \frac{q}{n} \right\rceil^{\ell} \cdot q^{d-\ell+1}}{q^{d+1}} \le \frac{\left(\frac{q+n}{n}\right)^{\ell}}{q^{\ell}} \le \left(\frac{q+n}{q}\right)^{\ell} \cdot \frac{1}{n^{\ell}} \\
\le \left(1 + \frac{1}{\ell}\right)^{\ell} \cdot \frac{1}{n^{\ell}} \le \frac{e}{n^{\ell}} .$$

This shows that the \mathcal{H} is (e, d+1)-universal.

The last step followed from $q \ge (d+1)n$, and $\ell \le d+1$.



Ernst Mayr, Harald Räcke

7.7 Hashing

269

Perfect Hashing

Let m = |S|. We could simply choose the hash-table size very large so that we don't get any collisions.

Using a universal hash-function the expected number of collisions is

$$E[\#Collisions] = \binom{m}{2} \cdot \frac{1}{n} .$$

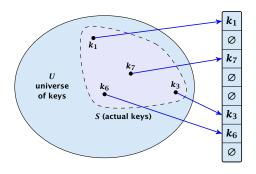
If we choose $n = m^2$ the expected number of collisions is strictly less than $\frac{1}{2}$.

Can we get an upper bound on the probability of having collisions?

The probability of having 1 or more collisions can be at most $\frac{1}{2}$ as otherwise the expectation would be larger than $\frac{1}{2}$.

Perfect Hashing

Suppose that we **know** the set *S* of actual keys (no insert/no delete). Then we may want to design a simple hash-function that maps all these keys to different memory locations.



Ernst Mayr, Harald Räcke

7.7 Hashing

270

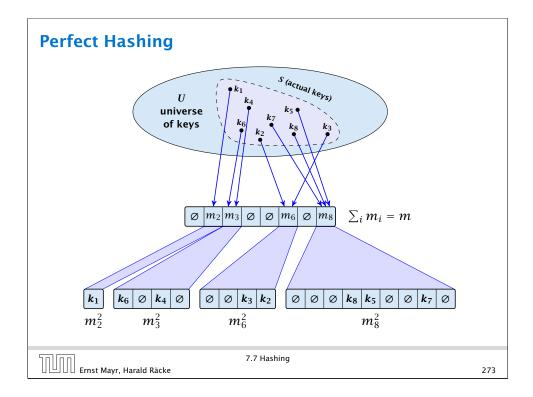
Perfect Hashing

We can find such a hash-function by a few trials.

However, a hash-table size of $n = m^2$ is very very high.

We construct a two-level scheme. We first use a hash-function that maps elements from S to m buckets.

Let m_i denote the number of items that are hashed to the j-th bucket. For each bucket we choose a second hash-function that maps the elements of the bucket into a table of size m_i^2 . The second function can be chosen such that all elements are mapped to different locations.



Perfect Hashing

We need only O(m) time to construct a hash-function h with $\sum_{i} m_{i}^{2} = \mathcal{O}(4m)$, because with probability at least 1/2 a random function from a universal family will have this property.

Then we construct a hash-table h_i for every bucket. This takes expected time $\mathcal{O}(m_i)$ for every bucket. A random function h_i is collision-free with probability at least 1/2. We need $\mathcal{O}(m_i)$ to test this.

We only need that the hash-functions are chosen from a universal family!!!

Perfect Hashing

The total memory that is required by all hash-tables is $\mathcal{O}(\sum_i m_i^2)$. Note that m_i is a random variable.

$$E\left[\sum_{j} m_{j}^{2}\right] = E\left[2\sum_{j} {m_{j} \choose 2} + \sum_{j} m_{j}\right]$$
$$= 2E\left[\sum_{j} {m_{j} \choose 2}\right] + E\left[\sum_{j} m_{j}\right]$$

The first expectation is simply the expected number of collisions, for the first level. Since we use universal hashing we have

$$=2\binom{m}{2}\frac{1}{m}+m=2m-1.$$

Ernst Mayr, Harald Räcke

7.7 Hashing

274

Cuckoo Hashing

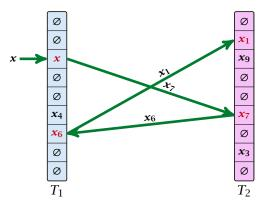
Ernst Mayr, Harald Räcke

Goal:

Try to generate a hash-table with constant worst-case search time in a dynamic scenario.

- ▶ Two hash-tables $T_1[0,...,n-1]$ and $T_2[0,...,n-1]$, with hash-functions h_1 , and h_2 .
- An object x is either stored at location $T_1[h_1(x)]$ or $T_2[h_2(x)].$
- A search clearly takes constant time if the above constraint is met.

Insert:



Ernst Mayr, Harald Räcke

7.7 Hashing

277

Cuckoo Hashing

- ▶ We call one iteration through the while-loop a step of the algorithm.
- ▶ We call a sequence of iterations through the while-loop without the termination condition becoming true a phase of the algorithm.
- ▶ We say a phase is successful if it is not terminated by the maxstep-condition, but the while loop is left because x = null.

Cuckoo Hashing

Algorithm 13 Cuckoo-Insert(x)

- 1: **if** $T_1[h_1(x)] = x \vee T_2[h_2(x)] = x$ **then return**
- 2: steps ← 1
- 3: **while** steps ≤ maxsteps **do**
- exchange x and $T_1[h_1(x)]$
- 5: if x = null then return
- 6: exchange x and $T_2[h_2(x)]$
- if x = null then return
- $steps \leftarrow steps + 1$
- 9: rehash() // change hash-functions; rehash everything
- 10: Cuckoo-Insert(x)

Ernst Mayr, Harald Räcke

7.7 Hashing

278

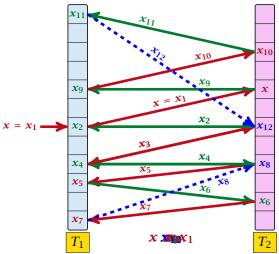
Cuckoo Hashing

What is the expected time for an insert-operation?

We first analyze the probability that we end-up in an infinite loop (that is then terminated after maxsteps steps).

Formally what is the probability to enter an infinite loop that touches s different keys?

Cuckoo Hashing: Insert



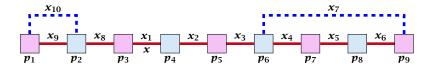
Ernst Mayr, Harald Räcke

281

283

7.7 Hashing

Cuckoo Hashing



A cycle-structure of size s is defined by

- s-1 different cells (alternating btw. cells from T_1 and T_2).
- s distinct keys $x = x_1, x_2, \dots, x_s$, linking the cells.
- ▶ The leftmost cell is "linked forward" to some cell on the right.
- ▶ The rightmost cell is "linked backward" to a cell on the left.
- \triangleright One link represents key x; this is where the counting starts.

Ernst Mayr, Harald Räcke

7.7 Hashing

Cuckoo Hashing

A cycle-structure is active if for every key x_{ℓ} (linking a cell p_i from T_1 and a cell p_i from T_2) we have

$$h_1(x_\ell) = p_i$$
 and $h_2(x_\ell) = p_i$

Observation:

If during a phase the insert-procedure runs into a cycle there must exist an active cycle structure of size $s \ge 3$.

Cuckoo Hashing

What is the probability that all keys in a cycle-structure of size s correctly map into their T_1 -cell?

This probability is at most $\frac{\mu}{n^s}$ since h_1 is a (μ, s) -independent hash-function.

What is the probability that all keys in the cycle-structure of size s correctly map into their T_2 -cell?

This probability is at most $\frac{\mu}{n^s}$ since h_2 is a (μ, s) -independent hash-function.

These events are independent.

The probability that a given cycle-structure of size s is active is at most $\frac{\mu^2}{n^{2s}}$.

What is the probability that there exists an active cycle structure of size s?



Ernst Mayr, Harald Räcke

7.7 Hashing

285

Cuckoo Hashing

The probability that there exists an active cycle-structure is therefore at most

$$\sum_{s=3}^{\infty} s^3 \cdot n^{s-1} \cdot m^{s-1} \cdot \frac{\mu^2}{n^{2s}} = \frac{\mu^2}{nm} \sum_{s=3}^{\infty} s^3 \left(\frac{m}{n}\right)^s$$

$$\leq \frac{\mu^2}{m^2} \sum_{s=3}^{\infty} s^3 \left(\frac{1}{1+\epsilon}\right)^s \leq \mathcal{O}\left(\frac{1}{m^2}\right) .$$

Here we used the fact that $(1 + \epsilon)m \le n$.

Hence,

$$\Pr[\mathsf{cycle}] = \mathcal{O}\left(\frac{1}{m^2}\right)$$
.

Cuckoo Hashing

The number of cycle-structures of size *s* is at most

$$s^3 \cdot n^{s-1} \cdot m^{s-1}$$
.

- ightharpoonup There are at most s^2 possibilities where to attach the forward and backward links.
- ▶ There are at most *s* possibilities to choose where to place key x.
- ▶ There are m^{s-1} possibilities to choose the keys apart from
- ▶ There are n^{s-1} possibilities to choose the cells.

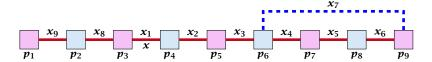


7.7 Hashing

286

Cuckoo Hashing

Now, we analyze the probability that a phase is not successful without running into a closed cycle.



Sequence of visited keys:

$$x = x_1, x_2, x_3, x_4, x_5, x_6, x_7, x_3, x_2, x_1 = x, x_8, x_9, \dots$$



Ernst Mayr, Harald Räcke

7.7 Hashing

Cuckoo Hashing

Taking $x_1 \rightarrow \cdots \rightarrow x_i$ twice, and $x_1 \rightarrow x_{i+1} \rightarrow \cdots x_j$ once gives $2i + (j - i + 1) = i + j + 1 \ge p + 2$ keys. Hence, one of the sequences contains at least (p+2)/3 keys.

Proof.

Let i be the number of keys (including x) that we see before the first repeated key. Let j denote the total number of distinct keys.

The sequence is of the form:

$$x = x_1 \rightarrow x_2 \rightarrow \cdots \rightarrow x_i \rightarrow x_r \rightarrow x_{r-1} \rightarrow \cdots \rightarrow x_1 \rightarrow x_{i+1} \rightarrow \cdots \rightarrow x_j$$

As $r \le i - 1$ the length p of the sequence is

$$p = i + r + (i - i) \le i + i - 1$$
.

Either sub-sequence $x_1 \rightarrow x_2 \rightarrow \cdots \rightarrow x_i$ or sub-sequence $x_1 \rightarrow x_{i+1} \rightarrow \cdots \rightarrow x_i$ has at least $\frac{p+2}{3}$ elements.

Cuckoo Hashing

Consider the sequence of not necessarily distinct keys starting with x in the order that they are visited during the phase.

Lemma 22

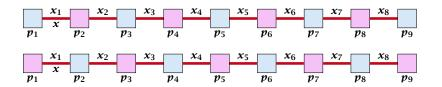
If the sequence is of length p then there exists a sub-sequence of at least $\frac{p+2}{3}$ keys starting with x of distinct keys.



Ernst Mayr, Harald Räcke

7.7 Hashing

Cuckoo Hashing



A path-structure of size s is defined by

- s + 1 different cells (alternating btw. cells from T_1 and T_2).
- s distinct keys $x = x_1, x_2, \dots, x_s$, linking the cells.
- ▶ The leftmost cell is either from T_1 or T_2 .

A path-structure is active if for every key x_{ℓ} (linking a cell p_i from T_1 and a cell p_i from T_2) we have

$$h_1(x_\ell) = p_i$$
 and $h_2(x_\ell) = p_j$

Observation:

If a phase takes at least t steps without running into a cycle there must exist an active path-structure of size (2t + 2)/3.

> Note that we count complete steps. A search that touches 2t or 2t + 1 keys takes t steps.



Ernst Mayr, Harald Räcke

7.7 Hashing

293

Cuckoo Hashing

We choose maxsteps $\geq 3\ell/2 + 1/2$. Then the probability that a phase terminates unsuccessfully without running into a cycle is at most

Pr[unsuccessful | no cycle]

- $\leq \Pr[\exists \text{ active path-structure of size at least } \frac{2\text{maxsteps}+2}{2}]$
- $\leq \Pr[\exists \text{ active path-structure of size at least } \ell + 1]$
- $\leq \Pr[\exists \text{ active path-structure of size exactly } \ell + 1]$

$$\leq 2\mu^2 \Big(\frac{1}{1+\epsilon}\Big)^\ell \leq \frac{1}{m^2}$$

by choosing $\ell \ge \log\left(\frac{1}{2\mu^2m^2}\right)/\log\left(\frac{1}{1+\epsilon}\right) = \log\left(2\mu^2m^2\right)/\log\left(1+\epsilon\right)$

This gives maxsteps = $\Theta(\log m)$. Note that the existence of a path structure of size larger than s implies the existence of a path structure of size exactly s.

Cuckoo Hashing

The probability that a given path-structure of size *s* is active is at most $\frac{\mu^2}{n^{2s}}$.

The probability that there exists an active path-structure of size s is at most

$$2 \cdot n^{s+1} \cdot m^{s-1} \cdot \frac{\mu^2}{n^{2s}}$$

$$\leq 2\mu^2 \left(\frac{m}{n}\right)^{s-1} \leq 2\mu^2 \left(\frac{1}{1+\epsilon}\right)^{s-1}$$

Plugging in s = (2t + 2)/3 gives

$$\leq 2\mu^2 \left(\frac{1}{1+\epsilon}\right)^{(2t+2)/3-1} = 2\mu^2 \left(\frac{1}{1+\epsilon}\right)^{(2t-1)/3} \ .$$



7.7 Hashing

294

Cuckoo Hashing

So far we estimated

$$\Pr[\mathsf{cycle}] \leq \mathcal{O}\left(\frac{1}{m^2}\right)$$

and

$$\Pr[\mathsf{unsuccessful} \mid \mathsf{no} \; \mathsf{cycle}] \leq \mathcal{O}\left(\frac{1}{m^2}\right)$$

Observe that

$$Pr[successful] = Pr[no cycle] - Pr[unsuccessful | no cycle]$$

 $\geq c \cdot Pr[no cycle]$

for a suitable constant c > 0.

This is a very weak (and trivial) statement but still sufficient for our asymptotic analysis.

The expected number of complete steps in the successful phase of an insert operation is:

E[number of steps | phase successful]

$$= \sum_{t \ge 1} \Pr[\mathsf{search} \; \mathsf{takes} \; \mathsf{at} \; \mathsf{least} \; t \; \mathsf{steps} \; | \; \mathsf{phase} \; \mathsf{successful}]$$

We have

Pr[search at least t steps | successful]

- = $Pr[search at least t steps \land successful] / Pr[successful]$
- $\leq \frac{1}{c} \Pr[\text{search at least } t \text{ steps } \land \text{ successful}] / \Pr[\text{no cycle}]$
- $\leq \frac{1}{c} \Pr[\text{search at least } t \text{ steps } \land \text{ no cycle}] / \Pr[\text{no cycle}]$
- $=\frac{1}{r} \Pr[\text{search at least } t \text{ steps} \mid \text{no cycle}]$.

$$\Pr[A \mid B] = \frac{\Pr[A \land B]}{\Pr[B]}$$

Cuckoo Hashing

A phase that is not successful induces cost for doing a complete rehash (this dominates the cost for the steps in the phase).

The probability that a phase is not successful is $p = O(1/m^2)$ (probability $\mathcal{O}(1/m^2)$ of running into a cycle and probability $\mathcal{O}(1/m^2)$ of reaching maxsteps without running into a cycle).

A rehash try requires *m* insertions and takes expected constant time per insertion. It fails with probability $p := \mathcal{O}(1/m)$.

The expected number of unsuccessful rehashes is $\sum_{i\geq 1} p^i = \frac{1}{1-p} - 1 = \frac{p}{1-p} = \mathcal{O}(p).$

Therefore the expected cost for re-hashes is $\mathcal{O}(m) \cdot \mathcal{O}(p) = \mathcal{O}(1)$.

Cuckoo Hashing

Hence.

E[number of steps | phase successful]

$$\leq \frac{1}{c} \sum_{t \geq 1} \Pr[\text{search at least } t \text{ steps} \mid \text{no cycle}]$$

$$\leq \frac{1}{c} \sum_{t \geq 1} 2\mu^2 \left(\frac{1}{1+\epsilon}\right)^{(2t-1)/3} = \frac{1}{c} \sum_{t \geq 0} 2\mu^2 \left(\frac{1}{1+\epsilon}\right)^{(2(t+1)-1)/3}$$

$$=\frac{2\mu^2}{c(1+\epsilon)^{1/3}}\sum_{t\geq 0}\left(\frac{1}{(1+\epsilon)^{2/3}}\right)^t=\mathcal{O}(1)\ .$$

This means the expected cost for a successful phase is constant (even after accounting for the cost of the incomplete step that finishes the phase).



Ernst Mayr, Harald Räcke

7.7 Hashing

298

Formal Proof

Let Y_i denote the event that the *i*-th rehash does not lead to a valid configuration (assuming i-th rehash occurs) (i.e., one of the m+1 insertions fails):

$$\Pr[Y_i] \leq (m+1) \cdot \mathcal{O}(1/m^2) \leq \mathcal{O}(1/m) =: \mathbf{p}$$
.

Let Z_i denote the event that the *i*-th rehash occurs:

$$\Pr[Z_i] \le \Pr[\wedge_{i=1}^{i-1} Y_j] \le p^{i-1}$$

Let X_i^s , $s \in \{1, ..., m+1\}$ denote the cost for inserting the s-th element during the i-th rehash (assuming i-th rehash occurs):

$$\begin{split} \mathbf{E}[X_i^{\mathit{S}}] &= \mathbf{E}[\mathsf{steps} \mid \mathsf{phase} \; \mathsf{successful}] \cdot \Pr[\mathsf{phase} \; \mathsf{sucessful}] \\ &+ \mathsf{maxsteps} \cdot \Pr[\mathsf{not} \; \mathsf{sucessful}] = \mathcal{O}(1) \;\;. \end{split}$$

The expected cost for all rehashes is

$$E\left[\sum_{i}\sum_{s}Z_{i}X_{i}^{s}\right]$$

Note that Z_i is independent of X_i^s , $j \ge i$ (however, it is not independent of X_i^s , j < i). Hence,

$$\begin{split} \mathbf{E}\left[\sum_{i}\sum_{s}Z_{i}X_{i}^{s}\right] &= \sum_{i}\sum_{s}\mathbf{E}[Z_{i}]\cdot\mathbf{E}[X_{s}^{i}] \\ &\leq \mathcal{O}(1)\cdot\sum_{i}p^{i-1} \\ &\leq \mathcal{O}(1)\cdot\frac{1}{1-p} \\ &= \mathcal{O}(1) \ . \end{split}$$



7.7 Hashing

301

Cuckoo Hashing

What kind of hash-functions do we need?

Since maxsteps is $\Theta(\log m)$ the largest size of a path-structure or cycle-structure contains just $\Theta(\log m)$ different keys.

Therefore, it is sufficient to have $(\mu, \Theta(\log m))$ -independent hash-functions.



7.7 Hashing

302

Cuckoo Hashing

How do we make sure that $n \geq (1 + \epsilon)m$?

- ▶ Let $\alpha := 1/(1 + \epsilon)$.
- ▶ Keep track of the number of elements in the table. When $m \ge \alpha n$ we double n and do a complete re-hash (table-expand).
- Whenever m drops below $\alpha n/4$ we divide n by 2 and do a rehash (table-shrink).
- ▶ Note that right after a change in table-size we have $m = \alpha n/2$. In order for a table-expand to occur at least $\alpha n/2$ insertions are required. Similar, for a table-shrink at least $\alpha n/4$ deletions must occur.
- ▶ Therefore we can amortize the rehash cost after a change in table-size against the cost for insertions and deletions.

Cuckoo Hashing

Lemma 23

Cuckoo Hashing has an expected constant insert-time and a worst-case constant search-time.

Note that the above lemma only holds if the fill-factor (number of keys/total number of hash-table slots) is at most $\frac{1}{2(1+\epsilon)}$.

The $1/(2(1+\epsilon))$ fill-factor comes from the fact that the total hash-table is of size 2n (because we have two tables of size n); moreover $m \le n$ $(1+\epsilon)n$.

Hashing

Bibliography

Kurt Mehlhorn, Peter Sanders: [MS08]

Algorithms and Data Structures — The Basic Toolbox

Springer, 2008

[CLRS90] Thomas H. Cormen, Charles E. Leiserson, Ron L. Rivest, Clifford Stein:

Introduction to algorithms (3rd ed.),

MIT Press and McGraw-Hill, 2009

Chapter 4 of [MS08] contains a detailed description about Hashing with Linear Probing and Hashing with Chaining. Also the Perfect Hashing scheme can be found there.

The analysis of Hashing with Chaining under the assumption of uniform hashing can be found in Chapter 11.2 of [CLRS90]. Chapter 11.3.3 describes Universal Hashing. Collision resolution with Open Addressing is described in Chapter 11.4. Chapter 11.5 describes the Perfect Hashing scheme.

Reference for Cuckoo Hashing???



7.7 Hashing

|| | | | | | | | Ernst Mayr, Harald Räcke

305

8 Priority Queues

An addressable Priority Queue also supports:

- **handle S. insert**(x): Adds element x to the data-structure. and returns a handle to the object for future reference.
- S. delete(h): Deletes element specified through handle h.
- \triangleright S. decrease-key(h, k): Decreases the key of the element specified by handle h to k. Assumes that the key is at least *k* before the operation.

8 Priority Queues

A Priority Queue S is a dynamic set data structure that supports the following operations:

- S. build (x_1, \ldots, x_n) : Creates a data-structure that contains just the elements x_1, \ldots, x_n .
- S. insert(x): Adds element x to the data-structure.
- element S. minimum(): Returns an element $x \in S$ with minimum key-value key[x].
- element S. delete-min(): Deletes the element with minimum key-value from S and returns it.
- **boolean S. is-empty()**: Returns true if the data-structure is empty and false otherwise.

Sometimes we also have

▶ S. merge(S'): $S := S \cup S'$: $S' := \emptyset$.



8 Priority Oueues

305

Dijkstra's Shortest Path Algorithm

```
Algorithm 14 Shortest-Path(G = (V, E, d), s \in V)
1: Input: weighted graph G = (V, E, d); start vertex s;
2: Output: key-field of every node contains distance from s;
3: S.build(); // build empty priority queue
4: for all v \in V \setminus \{s\} do
          v.\ker\leftarrow\infty;
          h_v \leftarrow S.\mathsf{insert}(v);
7: s. \text{key} \leftarrow 0; S. \text{insert}(s);
8: while S.is-empty() = false do
          v \leftarrow S. delete-min():
          for all x \in V s.t. (v, x) \in E do
10:
11:
                if x. key > v. key + d(v, x) then
                      S.decrease-key(h_x, v. key +d(v, x));
12:
13:
                      x. key \leftarrow v. key +d(v,x);
```

Prim's Minimum Spanning Tree Algorithm

```
Algorithm 15 Prim-MST(G = (V, E, d), s \in V)
1: Input: weighted graph G = (V, E, d); start vertex s;
2: Output: pred-fields encode MST;
3: S.build(); // build empty priority queue
 4: for all v \in V \setminus \{s\} do
         v.\ker\leftarrow\infty;
          h_v \leftarrow S.insert(v);
 7: s. \text{key} \leftarrow 0; S. \text{insert}(s);
8: while S.is-empty() = false do
          v \leftarrow S. delete-min();
          for all x \in V s.t. \{v, x\} \in E do
10:
                if x. key > d(v,x) then
11:
12:
                      S.decrease-key(h_x,d(v,x));
13:
                      x. key \leftarrow d(v, x);
                      x. pred \leftarrow v;
14:
```

Ernst Mayr, Harald Räcke

8 Priority Oueues

308

8 Priority Queues

Operation	Binary Heap	BST	Binomial Heap	Fibonacci Heap*
build	n	$n \log n$	$n \log n$	n
minimum	1	$\log n$	$\log n$	1
is-empty	1	1	1	1
insert	$\log n$	$\log n$	$\log n$	1
delete	$\log n^{**}$	$\log n$	$\log n$	$\log n$
delete-min	$\log n$	$\log n$	$\log n$	$\log n$
decrease-key	$\log n$	$\log n$	$\log n$	1
merge	n	$n \log n$	$\log n$	1

Note that most applications use **build()** only to create an empty heap which then costs time 1.

* Fibonacci heaps only give an | |* amortized guarantee.

!** The standard version of binary heaps is not address-! able. Hence, it does not support a delete.

Analysis of Dijkstra and Prim

Both algorithms require:

- ▶ 1 build() operation
- ▶ |V| insert() operations
- ▶ |V| delete-min() operations
- ▶ |V| is-empty() operations
- ▶ |*E*| decrease-key() operations

How good a running time can we obtain?

Ernst Mayr, Harald Räcke

8 Priority Queues

309

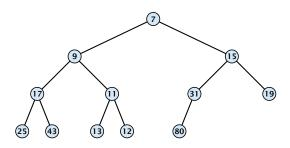
8 Priority Queues

Using Binary Heaps, Prim and Dijkstra run in time $\mathcal{O}((|V| + |E|) \log |V|)$.

Using Fibonacci Heaps, Prim and Dijkstra run in time $\mathcal{O}(|V|\log|V|+|E|)$.

8.1 Binary Heaps

- ▶ Nearly complete binary tree; only the last level is not full, and this one is filled from left to right.
- ▶ Heap property: A node's key is not larger than the key of one of its children.





Ernst Mayr, Harald Räcke

8.1 Binary Heaps

312

Operations:

Binary Heaps

- **minimum():** return the root-element. Time $\mathcal{O}(1)$.
- is-empty(): check whether root-pointer is null. Time $\mathcal{O}(1)$.



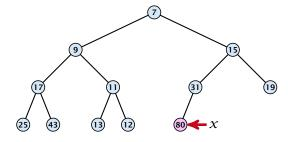
8.1 Binary Heaps

313

8.1 Binary Heaps

Maintain a pointer to the last element x.

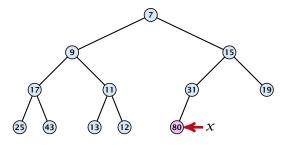
- \blacktriangleright We can compute the predecessor of x(last element when x is deleted) in time $O(\log n)$.
 - go up until the last edge used was a right edge. go left; go right until you reach a leaf
 - if you hit the root on the way up, go to the rightmost element



8.1 Binary Heaps

Maintain a pointer to the last element x.

- We can compute the successor of x (last element when an element is inserted) in time $O(\log n)$.
 - go up until the last edge used was a left edge. go right; go left until you reach a null-pointer.
 - if you hit the root on the way up, go to the leftmost element; insert a new element as a left child;



8.1 Binary Heaps

8.1 Binary Heaps

314

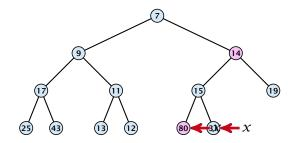
Ernst Mayr, Harald Räcke

Ernst Mayr, Harald Räcke

315

Insert

- 1. Insert element at successor of x.
- 2. Exchange with parent until heap property is fulfilled.



Note that an exchange can either be done by moving the data or by changing pointers. The latter method leads to an addressable priority queue.



Ernst Mayr, Harald Räcke

8.1 Binary Heaps

316

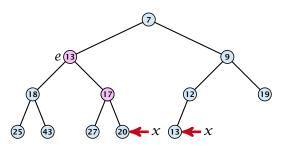
Binary Heaps

Operations:

- **minimum()**: return the root-element. Time $\mathcal{O}(1)$.
- is-empty(): check whether root-pointer is null. Time $\mathcal{O}(1)$.
- insert(k): insert at successor of x and bubble up. Time $\mathcal{O}(\log n)$.
- **delete**(h): swap with x and bubble up or sift-down. Time $\mathcal{O}(\log n)$.

Delete

- 1. Exchange the element to be deleted with the element *e* pointed to by x.
- **2.** Restore the heap-property for the element *e*.



At its new position e may either travel up or down in the tree (but not both directions).

Ernst Mayr, Harald Räcke

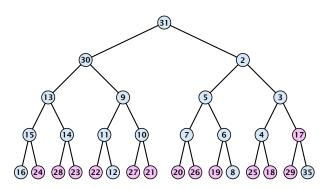
8.1 Binary Heaps

317

Build Heap

Ernst Mayr, Harald Räcke

We can build a heap in linear time:



$$\sum_{\text{levels } \ell} 2^{\ell} \cdot (h - \ell) = \sum_{i} i 2^{h - i} = \mathcal{O}(2^h) = \mathcal{O}(n)$$

Binary Heaps

Operations:

- **minimum():** Return the root-element. Time $\mathcal{O}(1)$.
- is-empty(): Check whether root-pointer is null. Time $\mathcal{O}(1)$.
- ▶ insert(k): Insert at x and bubble up. Time $O(\log n)$.
- **delete**(h): Swap with x and bubble up or sift-down. Time $\mathcal{O}(\log n)$.
- **build** (x_1, \ldots, x_n) : Insert elements arbitrarily; then do sift-down operations starting with the lowest layer in the tree. Time $\mathcal{O}(n)$.



8.1 Binary Heaps

320

8.2 Binomial Heaps

Operation	Binary Heap	BST	Binomial Heap	Fibonacci Heap*
build	n	$n \log n$	$n \log n$	n
minimum	1	$\log n$	$\log n$	1
is-empty	1	1	1	1
insert	$\log n$	$\log n$	$\log n$	1
delete	$\log n^{**}$	$\log n$	$\log n$	$\log n$
delete-min	$\log n$	$\log n$	$\log n$	$\log n$
decrease-key	$\log n$	$\log n$	$\log n$	1
merge	n	$n \log n$	$\log n$	1

Binary Heaps

The standard implementation of binary heaps is via arrays. Let $A[0,\ldots,n-1]$ be an array

- ▶ The parent of *i*-th element is at position $\lfloor \frac{i-1}{2} \rfloor$.
- ▶ The left child of i-th element is at position 2i + 1.
- ▶ The right child of *i*-th element is at position 2i + 2.

Finding the successor of x is much easier than in the description on the previous slide. Simply increase or decrease x.

The resulting binary heap is not addressable. The elements don't maintain their positions and therefore there are no stable handles.

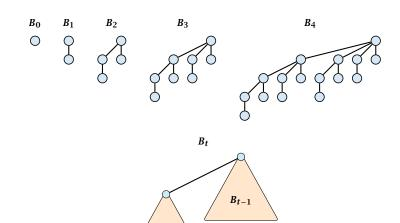


8.1 Binary Heaps

321

Binomial Trees

Ernst Mayr, Harald Räcke



Binomial Trees

Properties of Binomial Trees

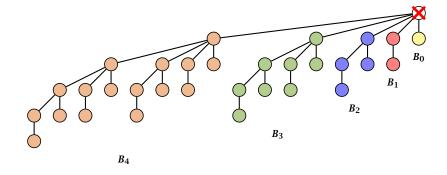
- ▶ B_k has 2^k nodes.
- $ightharpoonup B_k$ has height k.
- ▶ The root of B_k has degree k.
- ▶ B_k has $\binom{k}{\ell}$ nodes on level ℓ .
- ▶ Deleting the root of B_k gives trees B_0, B_1, \dots, B_{k-1} .

Ernst Mayr, Harald Räcke

8.2 Binomial Heaps

324

Binomial Trees

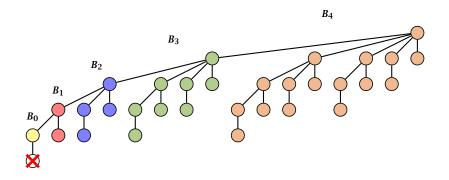


Deleting the root of B_5 leaves sub-trees B_4 , B_3 , B_2 , B_1 , and B_0 .

Ernst Mayr, Harald Räcke

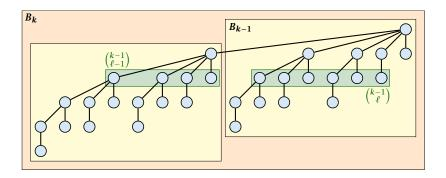
8.2 Binomial Heaps

Binomial Trees



Deleting the leaf furthest from the root (in B_5) leaves a path that connects the roots of sub-trees B_4 , B_3 , B_2 , B_1 , and B_0 .

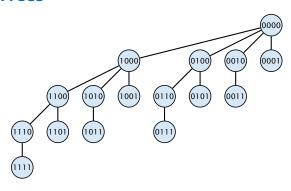
Binomial Trees



The number of nodes on level ℓ in tree B_k is therefore

$$\begin{pmatrix} k-1\\ \ell-1 \end{pmatrix} + \begin{pmatrix} k-1\\ \ell \end{pmatrix} = \begin{pmatrix} k\\ \ell \end{pmatrix}$$

Binomial Trees



The binomial tree B_k is a sub-graph of the hypercube H_k .

The parent of a node with label b_n, \ldots, b_1, b_0 is obtained by setting the least significant 1-bit to 0.

The ℓ -th level contains nodes that have ℓ 1's in their label.



Ernst Mayr, Harald Räcke

8.2 Binomial Heaps

328

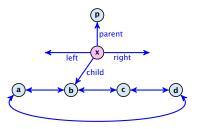
8.2 Binomial Heaps

- ightharpoonup Given a pointer to a node x we can splice out the sub-tree rooted at x in constant time.
- \blacktriangleright We can add a child-tree T to a node x in constant time if we are given a pointer to x and a pointer to the root of T.

8.2 Binomial Heaps

How do we implement trees with non-constant degree?

- ► The children of a node are arranged in a circular linked list.
- A child-pointer points to an arbitrary node within the list.
- A parent-pointer points to the parent node.
- Pointers x. left and x. right point to the left and right sibling of x (if x does not have siblings then x. left = x. right = x).

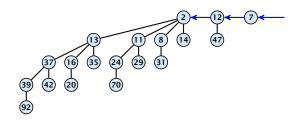


Ernst Mayr, Harald Räcke

8.2 Binomial Heaps

329

Binomial Heap



In a binomial heap the keys are arranged in a collection of binomial trees.

Every tree fulfills the heap-property

There is at most one tree for every dimension/order. For example the above heap contains trees B_0 , B_1 , and B_4 .

Binomial Heap: Merge

Given the number n of keys to be stored in a binomial heap we can deduce the binomial trees that will be contained in the collection.

Let B_{k_1} , B_{k_2} , B_{k_3} , $k_i < k_{i+1}$ denote the binomial trees in the collection and recall that every tree may be contained at most once.

Then $n = \sum_{i} 2^{k_i}$ must hold. But since the k_i are all distinct this means that the k_i define the non-zero bit-positions in the binary representation of n.



|||||||| Ernst Mayr, Harald Räcke

8.2 Binomial Heaps

Binomial Heap: Merge

The merge-operation is instrumental for binomial heaps.

A merge is easy if we have two heaps with different binomial trees. We can simply merge the tree-lists.

Note that we do not just do a concatenation as we want to keep the trees in the list sorted according to size.

Otherwise, we cannot do this because the merged heap is not allowed to contain two trees of the same order.

Merging two trees of the same size: Add the tree with larger root-value as a child to the other tree.

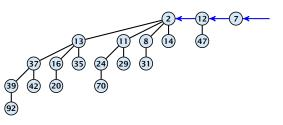
to binary addition.

For more trees the technique is analogous

Binomial Heap

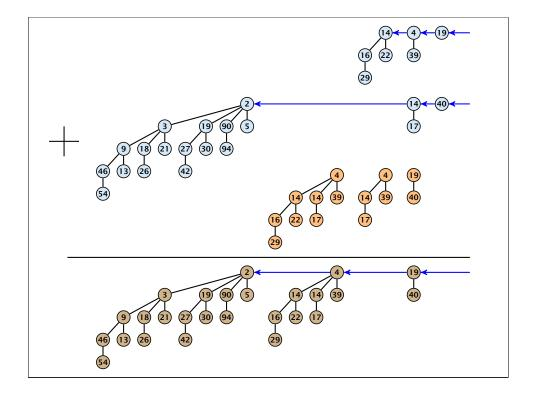
Properties of a heap with n keys:

- Let $n = b_d b_{d-1}, \dots, b_0$ denote binary representation of n.
- ▶ The heap contains tree B_i iff $b_i = 1$.
- ▶ Hence, at most $|\log n| + 1$ trees.
- The minimum must be contained in one of the roots.
- ▶ The height of the largest tree is at most $\lfloor \log n \rfloor$.
- ▶ The trees are stored in a single-linked list; ordered by dimension/size.



Ernst Mayr, Harald Räcke

8.2 Binomial Heaps



334

8.2 Binomial Heaps

S_1 . merge(S_2):

- Analogous to binary addition.
- ▶ Time is proportional to the number of trees in both heaps.
- ▶ Time: $O(\log n)$.

Ernst Mayr, Harald Räcke

8.2 Binomial Heaps

336

338

8.2 Binomial Heaps

All other operations can be reduced to merge().

S. insert(x):

- Create a new heap S' that contains just the element x.
- **Execute** S. merge(S').
- ▶ Time: $\mathcal{O}(\log n)$.

Ernst Mayr, Harald Räcke

8.2 Binomial Heaps

337

339

8.2 Binomial Heaps

S. minimum():

- Find the minimum key-value among all roots.
- ▶ Time: $O(\log n)$.

8.2 Binomial Heaps

S. delete-min():

- Find the minimum key-value among all roots.
- Remove the corresponding tree T_{\min} from the heap.
- ightharpoonup Create a new heap S' that contains the trees obtained from T_{\min} after deleting the root (note that these are just $\mathcal{O}(\log n)$ trees).
- ▶ Compute S. merge(S').
- ▶ Time: $\mathcal{O}(\log n)$.

8.2 Binomial Heaps

8.2 Binomial Heaps

S. decrease-key(handle *h*):

- ightharpoonup Decrease the key of the element pointed to by h.
- ▶ Bubble the element up in the tree until the heap property is fulfilled.
- ▶ Time: $O(\log n)$ since the trees have height $O(\log n)$.

Ernst Mayr, Harald Räcke

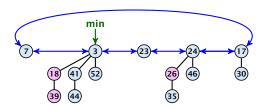
8.2 Binomial Heaps

340

8.3 Fibonacci Heaps

Collection of trees that fulfill the heap property.

Structure is much more relaxed than binomial heaps.



8.2 Binomial Heaps

S. delete(handle h):

- ▶ Execute *S*. decrease-key $(h, -\infty)$.
- ► Execute *S*, delete-min().
- ▶ Time: $\mathcal{O}(\log n)$.

Ernst Mayr, Harald Räcke

8.2 Binomial Heaps

341

8.3 Fibonacci Heaps

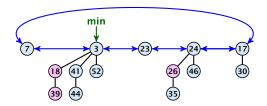
Ernst Mayr, Harald Räcke

Additional implementation details:

- Every node x stores its degree in a field x degree. Note that this can be updated in constant time when adding a child to
- Every node stores a boolean value x. marked that specifies whether x is marked or not.

The potential function:

- \blacktriangleright t(S) denotes the number of trees in the heap.
- $\rightarrow m(S)$ denotes the number of marked nodes.
- ▶ We use the potential function $\Phi(S) = t(S) + 2m(S)$.



The potential is $\Phi(S) = 5 + 2 \cdot 3 = 11$.



Ernst Mayr, Harald Räcke

8.3 Fibonacci Heaps

344

8.3 Fibonacci Heaps

S. minimum()

- Access through the min-pointer.
- ightharpoonup Actual cost $\mathcal{O}(1)$.
- ▶ No change in potential.
- ightharpoonup Amortized cost $\mathcal{O}(1)$.

8.3 Fibonacci Heaps

We assume that one unit of potential can pay for a constant amount of work, where the constant is chosen "big enough" (to take care of the constants that occur).

To make this more explicit we use c to denote the amount of work that a unit of potential can pay for.

Ernst Mayr, Harald Räcke

8.3 Fibonacci Heaps

345

• In the figure below the dashed edges are

• The minimum of the left heap becomes

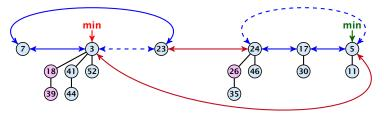
the new minimum of the merged heap.

replaced by red edges.

8.3 Fibonacci Heaps

S. merge(S')

- Merge the root lists.
- Adjust the min-pointer



Running time:

- ▶ Actual cost $\mathcal{O}(1)$.
- ▶ No change in potential.
- ▶ Hence, amortized cost is $\mathcal{O}(1)$.

Ernst Mayr, Harald Räcke

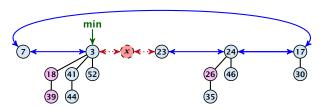
8.3 Fibonacci Heaps

346

x is inserted next to the min-pointer as this is our entry point into the root-list.

S. insert(x)

- \triangleright Create a new tree containing x.
- ▶ Insert x into the root-list.
- ▶ Update min-pointer, if necessary.



Running time:

- Actual cost $\mathcal{O}(1)$.
- \triangleright Change in potential is +1.
- ▶ Amortized cost is c + O(1) = O(1).



8.3 Fibonacci Heaps

348

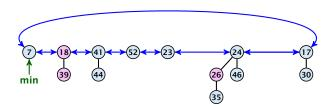
349

8.3 Fibonacci Heaps

 $D(\min)$ is the number of children of the node that stores the minimum.

S. delete-min(x)

- ▶ Delete minimum; add child-trees to heap; time: $D(\min) \cdot \mathcal{O}(1)$.
- ▶ Update min-pointer; time: $(t + D(\min)) \cdot \mathcal{O}(1)$.



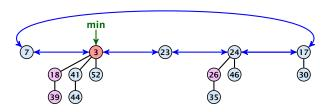
▶ Consolidate root-list so that no roots have the same degree. Time $t \cdot \mathcal{O}(1)$ (see next slide).

8.3 Fibonacci Heaps

 $D(\min)$ is the number of children of the node that stores the minimum.

S. delete-min(x)

- Delete minimum; add child-trees to heap; time: $D(\min) \cdot \mathcal{O}(1)$.
- ▶ Update min-pointer; time: $(t + D(\min)) \cdot \mathcal{O}(1)$.



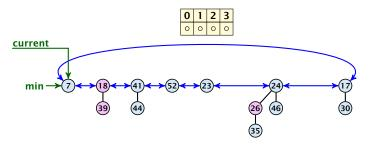
Ernst Mayr, Harald Räcke

8.3 Fibonacci Heaps

349

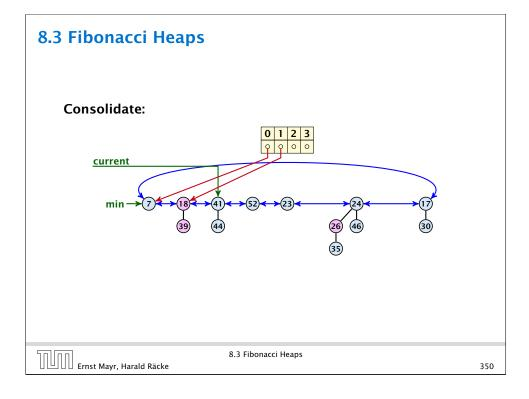
8.3 Fibonacci Heaps

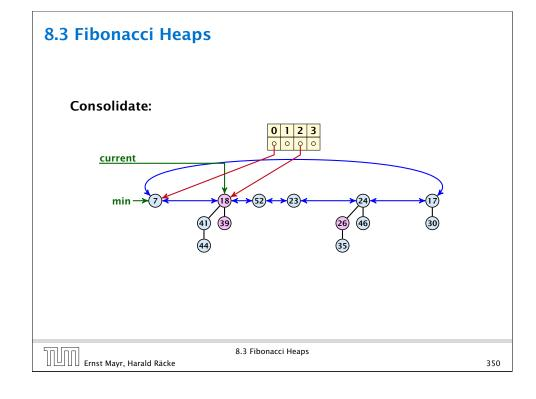
Consolidate:

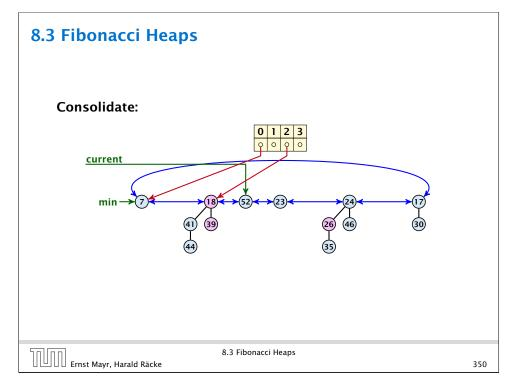


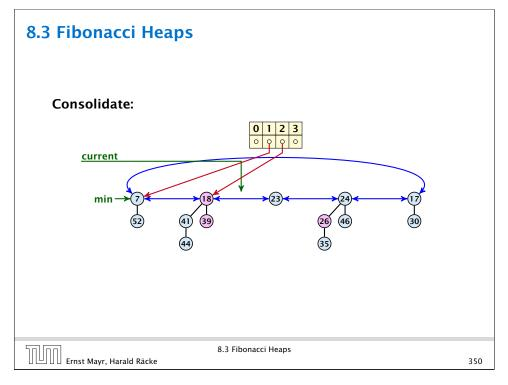
During the consolidation we traverse the root list. Whenever we discover two trees that have the same degree we merge these trees. In order to efficiently check whether two trees have the same degree, we use an array that contains for every degree value d a pointer to a tree left of the current pointer whose root has degree d (if such a tree exist).

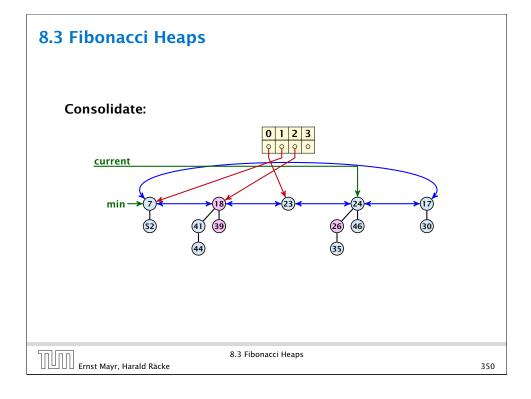
8.3 Fibonacci Heaps

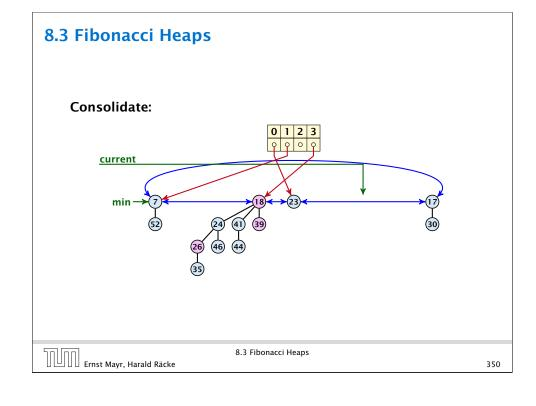


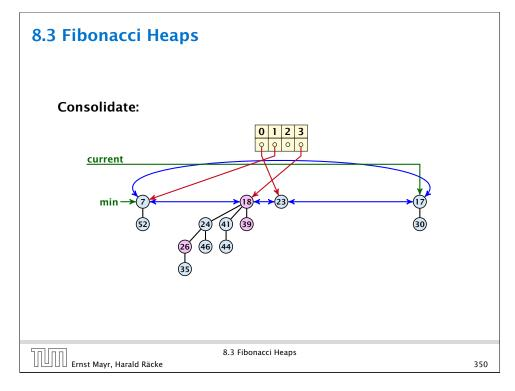


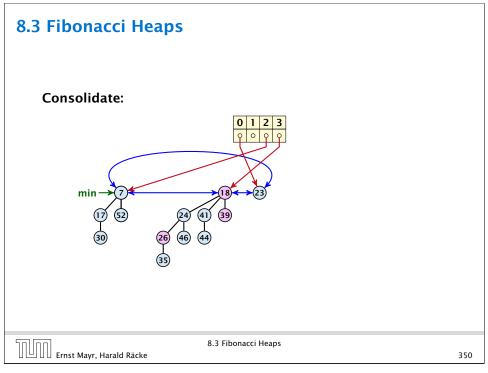












t and t' denote the number of trees before and after the delete-min() operation, respectively. ${}^{l}_{i}D_{n}$ is an upper bound on the degree (i.e., number of children) of a tree node.

Actual cost for delete-min()

- ightharpoonup At most $D_n + t$ elements in root-list before consolidate.
- ▶ Actual cost for a delete-min is at most $\mathcal{O}(1) \cdot (D_n + t)$. Hence, there exists c_1 s.t. actual cost is at most $c_1 \cdot (D_n + t)$.

Amortized cost for delete-min()

- $t' \leq D_n + 1$ as degrees are different after consolidating.
- ▶ Therefore $\Delta \Phi \leq D_n + 1 t$;
- We can pay $\mathbf{c} \cdot (t D_n 1)$ from the potential decrease.
- ► The amortized cost is

$$c_1 \cdot (D_n + t) - c \cdot (t - D_n - 1)$$

$$\leq (c_1 + c)D_n + (c_1 - c)t + c \leq 2c(D_n + 1) \leq \mathcal{O}(D_n)$$

for $c \geq c_1$.

8.3 Fibonacci Heaps

351

353

|||||||| Ernst Mayr, Harald Räcke

8.3 Fibonacci Heaps

consolidation.

 $D_n \leq \log n$.

Ernst Mayr, Harald Räcke

8.3 Fibonacci Heaps

If the input trees of the consolidation procedure are binomial

be a set of distinct binomial trees, and, hence, the Fibonacci

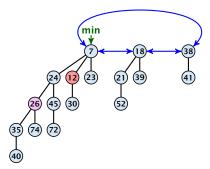
heap will be (more or less) a Binomial heap right after the

If we do not have delete or decrease-key operations then

trees (for example only singleton vertices) then the output will

352

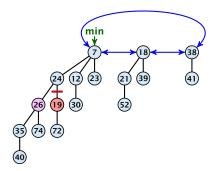
Fibonacci Heaps: decrease-key(handle h, v)



Case 1: decrease-key does not violate heap-property

 \blacktriangleright Just decrease the key-value of element referenced by h. Nothing else to do.

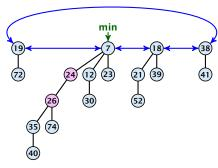
Fibonacci Heaps: decrease-key(handle h, v)



Case 2: heap-property is violated, but parent is not marked

- \triangleright Decrease key-value of element x reference by h.
- If the heap-property is violated, cut the parent edge of x, and make *x* into a root.
- Adjust min-pointers, if necessary.
- Mark the (previous) parent of x (unless it's a root).

Fibonacci Heaps: decrease-key(handle h, v)



Case 2: heap-property is violated, but parent is not marked

- \blacktriangleright Decrease key-value of element x reference by h.
- If the heap-property is violated, cut the parent edge of x, and make x into a root.
- Adjust min-pointers, if necessary.
- \blacktriangleright Mark the (previous) parent of x (unless it's a root).



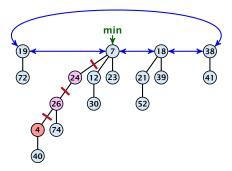
| | | Ernst Mayr, Harald Räcke

8.3 Fibonacci Heaps

353

353

Fibonacci Heaps: decrease-key(handle h, v)



Case 3: heap-property is violated, and parent is marked

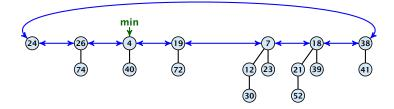
- Decrease key-value of element x reference by h.
- Cut the parent edge of x, and make x into a root.
- Adjust min-pointers, if necessary.
- Continue cutting the parent until you arrive at an unmarked node.



8.3 Fibonacci Heaps

353

Fibonacci Heaps: decrease-key(handle h, v)



Case 3: heap-property is violated, and parent is marked

- \blacktriangleright Decrease key-value of element x reference by h.
- ▶ Cut the parent edge of x, and make x into a root.
- Adjust min-pointers, if necessary.
- ▶ Continue cutting the parent until you arrive at an unmarked node.

Fibonacci Heaps: decrease-key(handle h, v)

Case 3: heap-property is violated, and parent is marked

- Decrease key-value of element x reference by h.
- Cut the parent edge of x, and make x into a root.
- Adjust min-pointers, if necessary.
- Execute the following:

```
p \leftarrow parent[x];
while (p is marked)
```

loses a child it is made into a root. $pp \leftarrow parent[p];$ cut of p; make it into a root; unmark it; $p \leftarrow pp$;

if p is unmarked and not a root mark it;

8.3 Fibonacci Heaps

Ernst Mayr, Harald Räcke

8.3 Fibonacci Heaps

354

Marking a node can be viewed as a first step towards becoming a

root. The first time x loses a child

! it is marked; the second time it

Fibonacci Heaps: decrease-key(handle h, v)

Actual cost:

- Constant cost for decreasing the value.
- \triangleright Constant cost for each of ℓ cuts.
- ▶ Hence, cost is at most $c_2 \cdot (\ell + 1)$, for some constant c_2 .

Amortized cost:

- $t' = t + \ell$, as every cut creates one new root.
- $m' \le m (\ell 1) + 1 = m \ell + 2$, since all but the first cut unmarks a node; the last cut may mark a node.
- $\Delta \Phi \leq \ell + 2(-\ell + 2) = 4 \ell$
- Amortized cost is at most

$$c_2(\ell+1)+c(4-\ell) \leq (c_2-c)\ell+4c+c_2 = \mathcal{O}(1)$$
, m and m' : number of marked nodes before if $c \geq c_2$.

t and t': number of trees before and after operation.

marked nodes before and after operation.



| | | Ernst Mayr, Harald Räcke

8.3 Fibonacci Heaps

355

Ernst Mayr, Harald Räcke

Delete node

H. delete(x):

delete-min.

Amortized cost: $\mathcal{O}(D_n)$

 \triangleright $\mathcal{O}(1)$ for decrease-key.

 $\triangleright \mathcal{O}(D_n)$ for delete-min.

• decrease value of x to $-\infty$.

356

8.3 Fibonacci Heaps

Lemma 24

Let x be a node with degree k and let y_1, \dots, y_k denote the children of x in the order that they were linked to x. Then

$$degree(y_i) \ge \begin{cases} 0 & if i = 1\\ i - 2 & if i > 1 \end{cases}$$

The marking process is very important for the proof of this lemma. It ensures that a node can have lost at most one child since the last time it became a non-root node. When losing a first child the node gets marked: when losing the second child it is cut from the parent and made into a root.

8.3 Fibonacci Heaps

8.3 Fibonacci Heaps

Proof

- When y_i was linked to x, at least y_1, \dots, y_{i-1} were already linked to x.
- ▶ Hence, at this time degree(x) $\geq i-1$, and therefore also $degree(y_i) \ge i - 1$ as the algorithm links nodes of equal degree only.
- \triangleright Since, then y_i has lost at most one child.
- ▶ Therefore, degree(γ_i) ≥ i 2.

357

- \blacktriangleright Let s_k be the minimum possible size of a sub-tree rooted at a node of degree k that can occur in a Fibonacci heap.
- \triangleright s_k monotonically increases with k
- $ightharpoonup s_0 = 1 \text{ and } s_1 = 2.$

Let x be a degree k node of size s_k and let y_1, \ldots, y_k be its children.

$$s_k = 2 + \sum_{i=2}^k \text{size}(y_i)$$

$$\geq 2 + \sum_{i=2}^k s_{i-2}$$

$$= 2 + \sum_{i=0}^{k-2} s_i$$



Ernst Mayr, Harald Räcke

8.3 Fibonacci Heaps

359

k=0:
$$1 = F_0 \ge \Phi^0 = 1$$

k=1: $2 = F_1 \ge \Phi^1 \approx 1.61$
k-2,k-1 \rightarrow k: $F_k = F_{k-1} + F_{k-2} \ge \Phi^{k-1} + \Phi^{k-2} = \Phi^{k-2}(\Phi + 1) = \Phi^k$

k=2:
$$3 = F_2 = 2 + 1 = 2 + F_0$$

k-1 \rightarrow k: $F_k = F_{k-1} + F_{k-2} = 2 + \sum_{i=0}^{k-3} F_i + F_{k-2} = 2 + \sum_{i=0}^{k-2} F_i$

8.3 Fibonacci Heaps

 $\phi = \frac{1}{2}(1+\sqrt{5})$ denotes the *golden ratio*. Note that $\phi^2 = 1+\phi$.

Definition 25

Consider the following non-standard Fibonacci type sequence:

$$F_k = \begin{cases} 1 & \text{if } k = 0 \\ 2 & \text{if } k = 1 \\ F_{k-1} + F_{k-2} & \text{if } k \ge 2 \end{cases}$$

Facts:

- 1. $F_k \geq \phi^k$.
- **2.** For $k \ge 2$: $F_k = 2 + \sum_{i=0}^{k-2} F_i$.

The above facts can be easily proved by induction. From this it follows that $s_k \ge F_k \ge \phi^k$, which gives that the maximum degree in a Fibonacci heap is logarithmic.



Ernst Mayr, Harald Räcke

8.3 Fibonacci Heaps

360

Priority Queues

Bibliography

[CLRS90] Thomas H. Cormen, Charles E. Leiserson, Ron L. Rivest, Clifford Stein: Introduction to algorithms (3rd ed.), MIT Press and McGraw-Hill, 2009

Kurt Mehlhorn, Peter Sanders:

Algorithms and Data Structures — The Basic Toolbox Springer, 2008

Binary heaps are covered in [CLRS90] in combination with the heapsort algorithm in Chapter 6. Fibonacci heaps are covered in detail in Chapter 19. Problem 19-2 in this chapter introduces Binomial

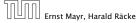
Chapter 6 in [MS08] covers Priority Queues. Chapter 6.2.2 discusses Fibonacci heaps. Binomial heaps are dealt with in Exercise 6.11.

9 Union Find

Union Find Data Structure P: Maintains a partition of disjoint sets over elements.

- ▶ P. makeset(x): Given an element x, adds x to the data-structure and creates a singleton set that contains only this element. Returns a locator/handle for x in the data-structure.
- ▶ \mathcal{P} . find(x): Given a handle for an element x; find the set that contains x. Returns a representative/identifier for this set.
- ▶ P. union(x, y): Given two elements x, and y that are currently in sets S_x and S_y , respectively, the function replaces S_x and S_y by $S_x \cup S_y$ and returns an identifier for the new set.

9 Union Find



362

9 Union Find

Algorithm 16 Kruskal-MST(G = (V, E), w)

1: $A \leftarrow \emptyset$;

2: for all $v \in V$ do

3: $v. set \leftarrow P. makeset(v. label)$

4: sort edges in non-decreasing order of weight w

5: **for all** $(u, v) \in E$ in non-decreasing order **do**

if \mathcal{P} . find(u. set) $\neq \mathcal{P}$. find(v. set) then

7: $A \leftarrow A \cup \{(u, v)\}$

8: $\mathcal{P}.union(u.set, v.set)$

9 Union Find

Applications:

- ► Keep track of the connected components of a dynamic graph that changes due to insertion of nodes and edges.
- Kruskals Minimum Spanning Tree Algorithm

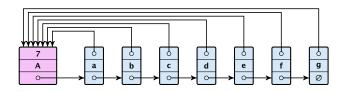


9 Union Find

363

List Implementation

- ► The elements of a set are stored in a list; each node has a backward pointer to the head.
- ► The head of the list contains the identifier for the set and a field that stores the size of the set.



- ightharpoonup makeset(x) can be performed in constant time.
- find(x) can be performed in constant time.

List Implementation

union(x, y)

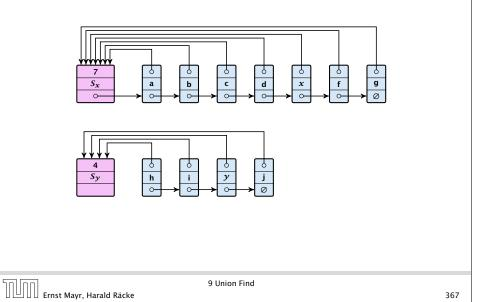
- ▶ Determine sets S_X and S_V .
- ightharpoonup Traverse the smaller list (say S_{ν}), and change all backward pointers to the head of list S_x .
- ▶ Insert list $S_{\mathcal{V}}$ at the head of $S_{\mathcal{X}}$.
- ▶ Adjust the size-field of list S_X .
- ► Time: $\min\{|S_x|, |S_y|\}$.



9 Union Find

366

List Implementation



List Implementation

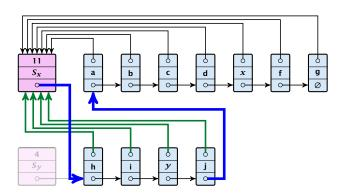
Running times:

Ernst Mayr, Harald Räcke

- ightharpoonup find(x): constant
- ightharpoonup makeset(x): constant
- union(x, y): $\mathcal{O}(n)$, where n denotes the number of elements contained in the set system.

List Implementation

Ernst Mayr, Harald Räcke



9 Union Find

367

9 Union Find

368

List Implementation

Lemma 26

The list implementation for the ADT union find fulfills the following amortized time bounds:

ightharpoonup find(x): $\mathcal{O}(1)$.

▶ makeset(x): $\mathcal{O}(\log n)$.

• union(x, y): $\mathcal{O}(1)$.



Ernst Mayr, Harald Räcke

9 Union Find

369

371

List Implementation

- ▶ For an operation whose actual cost exceeds the amortized cost we charge the excess to the elements involved.
- ▶ In total we will charge at most $O(\log n)$ to an element (regardless of the request sequence).
- ► For each element a makeset operation occurs as the first operation involving this element.
- ▶ We inflate the amortized cost of the makeset-operation to $\Theta(\log n)$, i.e., at this point we fill the bank account of the element to $\Theta(\log n)$.
- ▶ Later operations charge the account but the balance never drops below zero.

The Accounting Method for Amortized Time Bounds

- ▶ There is a bank account for every element in the data structure.
- Initially the balance on all accounts is zero.
- Whenever for an operation the amortized time bound exceeds the actual cost, the difference is credited to some bank accounts of elements involved.
- Whenever for an operation the actual cost exceeds the amortized time bound, the difference is charged to bank accounts of some of the elements involved.
- ▶ If we can find a charging scheme that guarantees that balances always stay positive the amortized time bounds are proven.



9 Union Find

370

List Implementation

makeset(x): The actual cost is $\mathcal{O}(1)$. Due to the cost inflation the amortized cost is $O(\log n)$.

find(x): For this operation we define the amortized cost and the actual cost to be the same. Hence, this operation does not change any accounts. Cost: $\mathcal{O}(1)$.

union(x, y):

- If $S_X = S_Y$ the cost is constant; no bank accounts change.
- ▶ Otw. the actual cost is $\mathcal{O}(\min\{|S_x|, |S_y|\})$.
- \blacktriangleright Assume wlog, that S_x is the smaller set; let c denote the hidden constant, i.e., the actual cost is at most $c \cdot |S_x|$.
- Charge c to every element in set S_x .

List Implementation

Lemma 27

An element is charged at most $\lfloor \log_2 n \rfloor$ times, where n is the total number of elements in the set system.

Proof.

Whenever an element x is charged the number of elements in x's set doubles. This can happen at most $\lfloor \log n \rfloor$ times.

| | | Ernst Mayr, Harald Räcke

9 Union Find

373

Implementation via Trees

makeset(x)

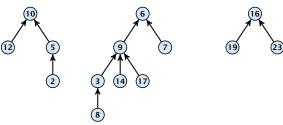
- ▶ Create a singleton tree. Return pointer to the root.
- ▶ Time: $\mathcal{O}(1)$.

find(x)

- ▶ Start at element *x* in the tree. Go upwards until you reach the root.
- ightharpoonup Time: $\mathcal{O}(\text{level}(x))$, where level(x) is the distance of element x to the root in its tree. Not constant.

Implementation via Trees

- Maintain nodes of a set in a tree.
- ▶ The root of the tree is the label of the set.
- Only pointer to parent exists; we cannot list all elements of a given set.
- Example:



Set system {2,5,10,12}, {3,6,7,8,9,14,17}, {16,19,23}.

Ernst Mayr, Harald Räcke

9 Union Find

374

376

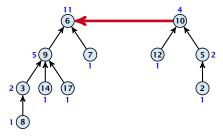
Implementation via Trees

To support union we store the size of a tree in its root.

union(x, y)

Ernst Mayr, Harald Räcke

- ▶ Perform $a \leftarrow \text{find}(x)$; $b \leftarrow \text{find}(y)$. Then: link(a, b).
- ▶ link(a, b) attaches the smaller tree as the child of the larger.
- In addition it updates the size-field of the new root.



▶ Time: constant for link(a, b) plus two find-operations.

Implementation via Trees

Lemma 28

The running time (non-amortized!!!) for find(x) is $O(\log n)$.

Proof.

- \blacktriangleright When we attach a tree with root c to become a child of a tree with root p, then $size(p) \ge 2 size(c)$, where sizedenotes the value of the size-field right after the operation.
- \blacktriangleright After that the value of size(c) stays fixed, while the value of size(p) may still increase.
- ▶ Hence, at any point in time a tree fulfills $size(p) \ge 2 size(c)$, for any pair of nodes (p, c), where p is a parent of c.



Ernst Mayr, Harald Räcke

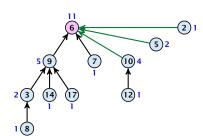
9 Union Find

377

Path Compression

find(x):

- ► Go upward until you find the root.
- ▶ Re-attach all visited nodes as children of the root.
- Speeds up successive find-operations.



One could change the algorithm to update the size-fields. This could be done without asymptotically affecting the running time.

However, the only size-field that is actually required is the field at the root, which is always correct.

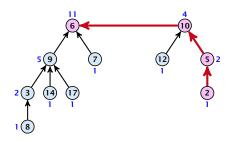
We will only use the other sizefields for the proof of Theorem 31.

Note that the size-fields now only give an upper bound on the size of a sub-tree.

Path Compression

find(x):

- Go upward until you find the root.
- Re-attach all visited nodes as children of the root.
- Speeds up successive find-operations.



Note that the size-fields now only give an upper bound on the size of a sub-tree.

Ernst Mayr, Harald Räcke

9 Union Find

378

Path Compression

Ernst Mayr, Harald Räcke

Asymptotically the cost for a find-operation does not increase due to the path compression heuristic.

However, for a worst-case analysis there is no improvement on the running time. It can still happen that a find-operation takes time $\mathcal{O}(\log n)$.

Amortized Analysis

Definitions:

 \triangleright size(v) = the number of nodes that were in the sub-tree rooted at v when v became the child of another node (or the number of nodes if ν is the root).

Note that this is the same as the size of v's subtree in the case that there are no find-operations.

- $ightharpoonup rank(v) = |\log(\operatorname{size}(v))|.$
- \rightarrow size $(v) \ge 2^{\operatorname{rank}(v)}$.

Lemma 29

The rank of a parent must be strictly larger than the rank of a child.



||||||||| | Ernst Mayr, Harald Räcke

9 Union Find

Amortized Analysis

We define

and

$$\log^*(n) := \min\{i \mid \text{tow}(i) \ge n\} .$$

Theorem 31

Union find with path compression fulfills the following amortized running times:

- ightharpoonup makeset(x) : $\mathcal{O}(\log^*(n))$
- $ightharpoonup find(x) : \mathcal{O}(\log^*(n))$
- ightharpoonup union(x, y): $\mathcal{O}(\log^*(n))$

Lemma 30

There are at most $n/2^s$ nodes of rank s.

Proof.

- Let's say a node v sees node x if v is in x's sub-tree at the time that x becomes a child.
- \blacktriangleright A node v sees at most one node of rank s during the running time of the algorithm.
- ▶ This holds because the rank-sequence of the roots of the different trees that contain v during the running time of the algorithm is a strictly increasing sequence.
- ▶ Hence, every node sees at most one rank s node, but every rank s node is seen by at least 2s different nodes.



Ernst Mayr, Harald Räcke

9 Union Find

381

383

Amortized Analysis

In the following we assume $n \ge 2$.

rank-group:

- ▶ A node with rank rank(v) is in rank group $\log^*(\operatorname{rank}(v))$.
- ▶ The rank-group g = 0 contains only nodes with rank 0 or rank 1.
- ▶ A rank group $g \ge 1$ contains ranks tow(g - 1) + 1, ..., tow(g).
- ▶ The maximum non-empty rank group is $\log^*(\lfloor \log n \rfloor) \le \log^*(n) - 1$ (which holds for $n \ge 2$).
- ▶ Hence, the total number of rank-groups is at most $\log^* n$.

Amortized Analysis

Accounting Scheme:

- create an account for every find-operation
- create an account for every node v

The cost for a find-operation is equal to the length of the path traversed. We charge the cost for going from v to parent [v] as follows:

- If parent [v] is the root we charge the cost to the find-account.
- If the group-number of rank(v) is the same as that of rank(parent[v]) (before starting path compression) we charge the cost to the node-account of v.
- ▶ Otherwise we charge the cost to the find-account.



Ernst Mayr, Harald Räcke

9 Union Find

384

386

Amortized Analysis

What is the total charge made to nodes?

► The total charge is at most

$$\sum_{g} n(g) \cdot \text{tow}(g) ,$$

where n(g) is the number of nodes in group g.

Amortized Analysis

Observations:

- A find-account is charged at most $\log^*(n)$ times (once for the root and at most $\log^*(n) - 1$ times when increasing the rank-group).
- ightharpoonup After a node v is charged its parent-edge is re-assigned. The rank of the parent strictly increases.
- \triangleright After some charges to v the parent will be in a larger rank-group. $\Rightarrow v$ will never be charged again.
- ▶ The total charge made to a node in rank-group g is at most $tow(g) - tow(g - 1) - 1 \le tow(g)$.

9 Union Find



385

Amortized Analysis

For $g \ge 1$ we have

$$n(g) \le \sum_{s=\text{tow}(g-1)+1}^{\text{tow}(g)} \frac{n}{2^s} \le \sum_{s=\text{tow}(g-1)+1}^{\infty} \frac{n}{2^s}$$
$$= \frac{n}{2^{\text{tow}(g-1)+1}} \sum_{s=0}^{\infty} \frac{1}{2^s} = \frac{n}{2^{\text{tow}(g-1)+1}} \cdot 2$$
$$= \frac{n}{2^{\text{tow}(g-1)}} = \frac{n}{\text{tow}(g)}.$$

Hence.

$$\sum_{g} n(g) \operatorname{tow}(g) \le n(0) \operatorname{tow}(0) + \sum_{g \ge 1} n(g) \operatorname{tow}(g) \le n \log^*(n)$$

Amortized Analysis

Without loss of generality we can assume that all makeset-operations occur at the start.

This means if we inflate the cost of makeset to $\log^* n$ and add this to the node account of v then the balances of all node accounts will sum up to a positive value (this is sufficient to obtain an amortized bound).



🖳 📗 Ernst Mayr, Harald Räcke

9 Union Find

388

390

Amortized Analysis

$$A(x,y) = \begin{cases} y+1 & \text{if } x = 0\\ A(x-1,1) & \text{if } y = 0\\ A(x-1,A(x,y-1)) & \text{otw.} \end{cases}$$

$$\alpha(m, n) = \min\{i \ge 1 : A(i, \lfloor m/n \rfloor) \ge \log n\}$$

- A(0, y) = y + 1
- A(1, y) = y + 2
- $A(2, \nu) = 2\nu + 3$
- $A(3, y) = 2^{y+3} 3$

►
$$A(4, y) = \underbrace{2^{2^{2^2}}}_{y+3 \text{ times}} -3$$

Amortized Analysis

The analysis is not tight. In fact it has been shown that the amortized time for the union-find data structure with path compression is $\mathcal{O}(\alpha(m,n))$, where $\alpha(m,n)$ is the inverse Ackermann function which grows a lot lot slower than $\log^* n$. (Here, we consider the average running time of m operations on at most n elements).

There is also a lower bound of $\Omega(\alpha(m, n))$.



9 Union Find

389

Union Find

[CLRS90a] Thomas H. Cormen, Charles E. Leiserson, Ron L. Rivest: Introduction to Algorithms (1st ed.),

MIT Press and McGraw-Hill, 1990

[CLRS90b] Thomas H. Cormen, Charles E. Leiserson, Ron L. Rivest, Clifford Stein:

Introduction to Algorithms (2nd ed.).

MIT Press and McGraw-Hill, 2001

[CLRS90c] Thomas H. Cormen, Charles E. Leiserson, Ron L. Rivest, Clifford Stein:

Introduction to Algorithms (3rd ed.), MIT Press and McGraw-Hill, 2009

[AHU74] Alfred V. Aho, John E. Hopcroft, Jeffrey D. Ullman:

The Design and Analysis of Computer Algorithms,

Addison-Wesley, 1974

Union find data structures are discussed in Chapter 21 of [CLRS90b] and [CLRS90c] and in Chapter 22 of [CLRS90a]. The analysis of union by rank with path compression can be found in [CLRS90a] but neither in [CLRS90b] in nor in [CLRS90c]. The latter books contains a more involved analysis that gives a better bound than $\mathcal{O}(\log^* n)$.

A description of the $O(\log^*)$ -bound can also be found in Chapter 4.8 of [AHU74].