7 Dictionary

Dictionary:

- \triangleright S. insert(x): Insert an element x.
- \triangleright S. delete(x): Delete the element pointed to by x.
- S. search(k): Return a pointer to an element e with key[e] = k in S if it exists; otherwise return null.



Ernst Mayr, Harald Räcke

7.1 Binary Search Trees

We consider the following operations on binary search trees. Note that this is a super-set of the dictionary-operations.

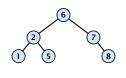
- ightharpoonup T, insert(x)
- ightharpoonup T. delete(x)
- ightharpoonup T, search(k)
- ightharpoonup T. successor(x)
- ightharpoonup T. predecessor(x)
- ightharpoonup T. minimum()
- ightharpoonup T. maximum()

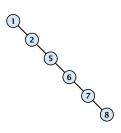
7.1 Binary Search Trees

An (internal) binary search tree stores the elements in a binary tree. Each tree-node corresponds to an element. All elements in the left sub-tree of a node ν have a smaller key-value than key[v] and elements in the right sub-tree have a larger-key value. We assume that all key-values are different.

(External Search Trees store objects only at leaf-vertices)

Examples:





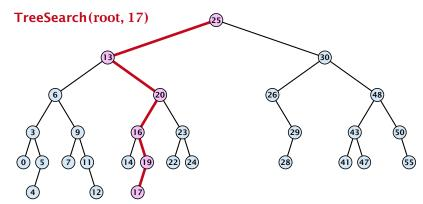
Ernst Mayr, Harald Räcke

Ernst Mayr, Harald Räcke

7.1 Binary Search Trees

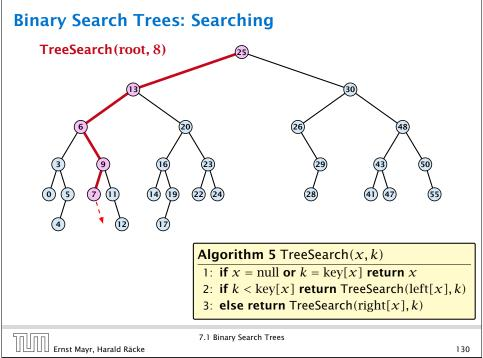
127

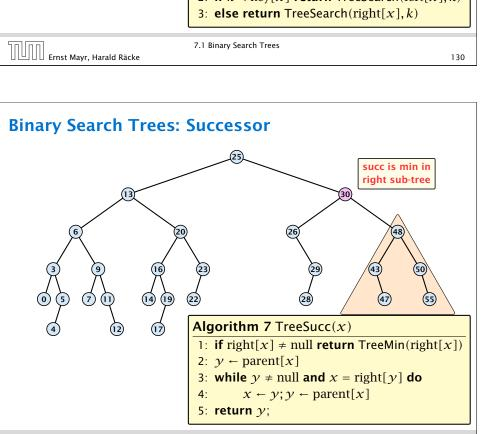
Binary Search Trees: Searching



Algorithm 5 TreeSearch(x, k)

- 1: **if** x = null or k = key[x] **return** x
- 2: **if** k < key[x] **return** TreeSearch(left[x], k)
- 3: **else return** TreeSearch(right[x], k)

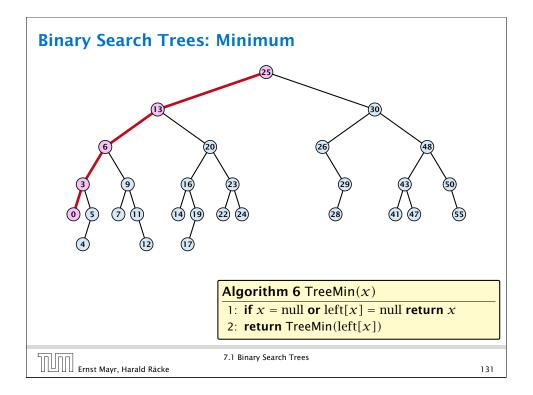


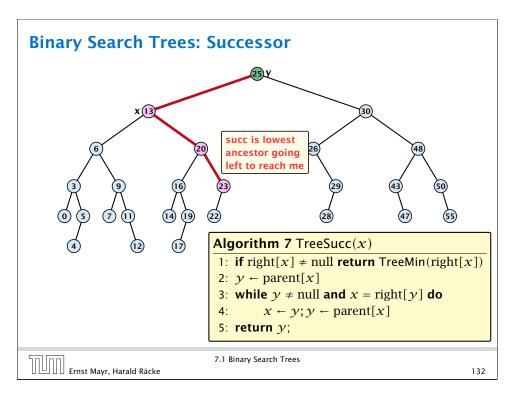


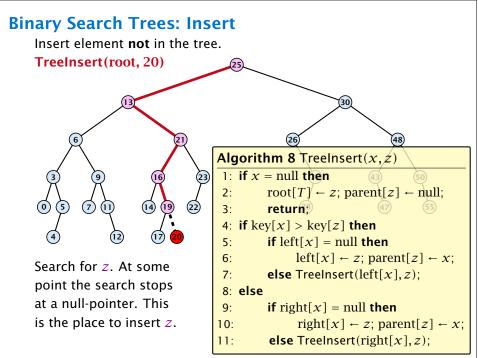
7.1 Binary Search Trees

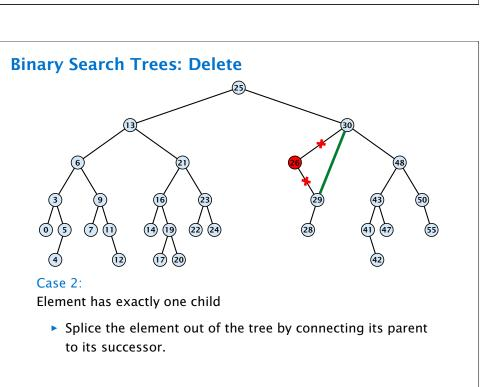
132

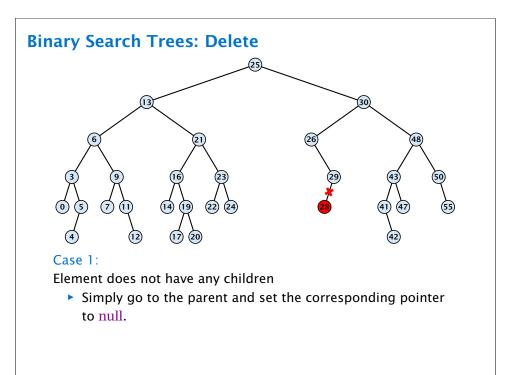
Ernst Mayr, Har<u>ald Räcke</u>

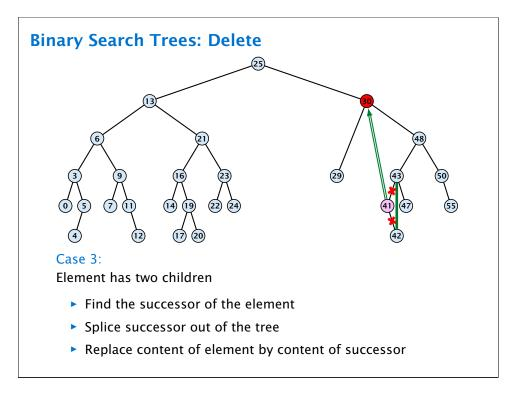












Binary Search Trees: Delete

```
Algorithm 9 TreeDelete(z)
 1: if left[z] = null or right[z] = null
           then v \leftarrow z else v \leftarrow \text{TreeSucc}(z);
                                                              select \nu to splice out
 3: if left[\gamma] \neq null
           then x \leftarrow \text{left}[y] else x \leftarrow \text{right}[y]; x is child of y (or null)
                                                               parent[x] is correct
 5: if x \neq \text{null then parent}[x] \leftarrow \text{parent}[y];
 6: if parent[\gamma] = null then
           root[T] \leftarrow x
 8: else
 9:
           if \gamma = \text{left[parent}[\gamma]] then
                                                                     fix pointer to x
                  left[parent[v]] \leftarrow x
10:
11:
           else
                  right[parent[y]] \leftarrow x
12:
13: if y \neq z then copy y-data to z
```

|||||||| Ernst Mayr, Harald Räcke

7.1 Binary Search Trees

135

Binary Search Trees (BSTs)

Bibliography

Kurt Mehlhorn, Peter Sanders: Algorithms and Data Structures — The Basic Toolbox, Springer, 2008

[CLRS90] Thomas H. Cormen, Charles E. Leiserson, Ron L. Rivest, Clifford Stein: Introduction to Algorithms (3rd ed.),

MIT Press and McGraw-Hill, 2009

Binary search trees can be found in every standard text book. For example Chapter 7.1 in [MS08] and Chapter 12 in [CLRS90].

Balanced Binary Search Trees

All operations on a binary search tree can be performed in time $\mathcal{O}(h)$, where h denotes the height of the tree.

However the height of the tree may become as large as $\Theta(n)$.

Balanced Binary Search Trees

With each insert- and delete-operation perform local adjustments to guarantee a height of $O(\log n)$.

AVL-trees, Red-black trees, Scapegoat trees, 2-3 trees, B-trees, AA trees, Treaps

similar: SPLAY trees.

Ernst Mayr, Harald Räcke

7.1 Binary Search Trees

136

137

7.2 Red Black Trees

Definition 1

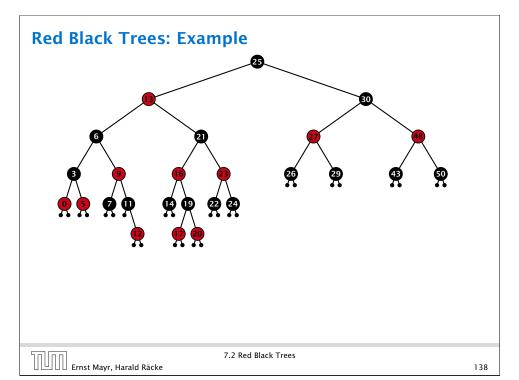
A red black tree is a balanced binary search tree in which each internal node has two children. Each internal node has a color, such that

- 1. The root is black.
- 2. All leaf nodes are black.
- 3. For each node, all paths to descendant leaves contain the same number of black nodes.
- 4. If a node is red then both its children are black.

The null-pointers in a binary search tree are replaced by pointers to special null-vertices, that do not carry any object-data

7.1 Binary Search Trees

Ernst Mayr, Harald Räcke 7.2 Red Black Trees



7.2 Red Black Trees

Proof of Lemma 4.

Induction on the height of v.

base case (height(v) = 0)

- If height(v) (maximum distance btw. v and a node in the sub-tree rooted at v) is 0 then v is a leaf.
- ▶ The black height of v is 0.
- ▶ The sub-tree rooted at v contains $0 = 2^{bh(v)} 1$ inner vertices.

7.2 Red Black Trees

7.2 Red Black Trees

Lemma 2

A red-black tree with n internal nodes has height at most $\mathcal{O}(\log n)$.

Definition 3

The black height bh(v) of a node v in a red black tree is the number of black nodes on a path from v to a leaf vertex (not counting v).

We first show:

Lemma 4

A sub-tree of black height bh(v) in a red black tree contains at least $2^{bh(v)} - 1$ internal vertices.



7.2 Red Black Trees

139

7.2 Red Black Trees

Proof (cont.)

induction step

- Supose v is a node with height(v) > 0.
- v has two children with strictly smaller height.
- ▶ These children (c_1, c_2) either have $bh(c_i) = bh(v)$ or $bh(c_i) = bh(v) - 1.$
- ▶ By induction hypothesis both sub-trees contain at least $2^{bh(v)-1}-1$ internal vertices.
- ▶ Then T_v contains at least $2(2^{bh(v)-1}-1)+1 \ge 2^{bh(v)}-1$ vertices.

7.2 Red Black Trees

Proof of Lemma 2.

Let h denote the height of the red-black tree, and let P denote a path from the root to the furthest leaf.

At least half of the node on P must be black, since a red node must be followed by a black node.

Hence, the black height of the root is at least h/2.

The tree contains at least $2^{h/2} - 1$ internal vertices. Hence, $2^{h/2} - 1 < n$.

Hence, $h \le 2\log(n+1) = \mathcal{O}(\log n)$.



Ernst Mayr, Harald Räcke

7.2 Red Black Trees

142

7.2 Red Black Trees

We need to adapt the insert and delete operations so that the red black properties are maintained.

7.2 Red Black Trees

Definition 1

A red black tree is a balanced binary search tree in which each internal node has two children. Each internal node has a color, such that

- 1. The root is black.
- 2. All leaf nodes are black.
- 3. For each node, all paths to descendant leaves contain the same number of black nodes.
- 4. If a node is red then both its children are black.

The null-pointers in a binary search tree are replaced by pointers to special null-vertices, that do not carry any object-data.

Ernst Mayr, Harald Räcke

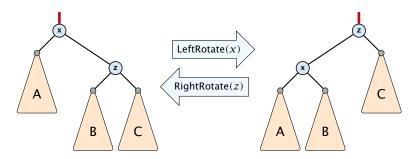
7.2 Red Black Trees

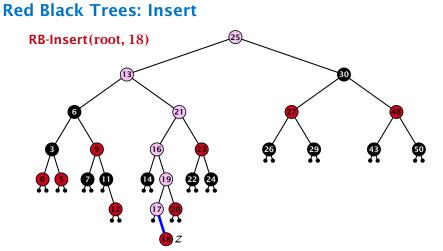
143

Rotations

Ernst Mayr, Harald Räcke

The properties will be maintained through rotations:





Insert:

- first make a normal insert into a binary search tree
- then fix red-black properties

| | | Ernst Mayr, Harald Räcke

7.2 Red Black Trees

146

Red Black Trees: Insert

```
Algorithm 10 InsertFix(z)
1: while parent[z] \neq null and col[parent[z]] = red do
        if parent[z] = left[gp[z]] then z in left subtree of grandparent
             uncle \leftarrow right[grandparent[z]]
 3:
             if col[uncle] = red then
 4:
                                                            Case 1: uncle red
                  col[p[z]] \leftarrow black; col[u] \leftarrow black;
 5:
                  col[gp[z]] \leftarrow red; z \leftarrow grandparent[z];
 6:
             else
 7:
                                                          Case 2: uncle black
                  if z = right[parent[z]] then
 8:
                                                             2a: z right child
                      z \leftarrow p[z]; LeftRotate(z);
 9:
                  col[p[z]] \leftarrow black; col[gp[z]] \leftarrow red; 2b: z left child
10:
                  RightRotate(gp[z]);
11:
         else same as then-clause but right and left exchanged
12:
13: col(root[T]) \leftarrow black;
```

Red Black Trees: Insert

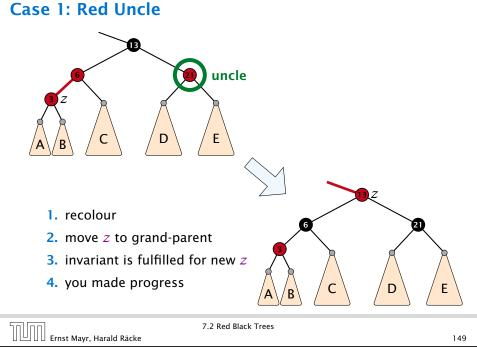
Invariant of the fix-up algorithm:

- z is a red node
- the black-height property is fulfilled at every node
- ▶ the only violation of red-black properties occurs at z and parent[z]
 - either both of them are red (most important case)
 - or the parent does not exist (violation since root must be black)

If z has a parent but no grand-parent we could simply color the parent/root black; however this case never happens.

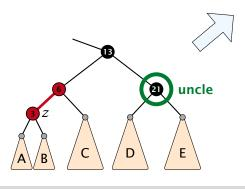
Ernst Mayr, Harald Räcke

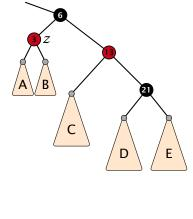
7.2 Red Black Trees



Case 2b: Black uncle and z is left child

- 1. rotate around grandparent
- 2. re-colour to ensure that black height property holds
- 3. you have a red black tree





Ernst Mayr, Harald Räcke

7.2 Red Black Trees

150

Case 2a: Black uncle and z is right child 1. rotate around parent 2. move z downwards 3. you have Case 2b. A B C D E 7.2 Red Black Trees

Red Black Trees: Insert

Running time:

- Only Case 1 may repeat; but only h/2 many steps, where h is the height of the tree.
- Case 2a → Case 2b → red-black tree
- Case 2b → red-black tree

Performing Case 1 at most $\mathcal{O}(\log n)$ times and every other case at most once, we get a red-black tree. Hence $\mathcal{O}(\log n)$ re-colorings and at most 2 rotations.

Red Black Trees: Delete

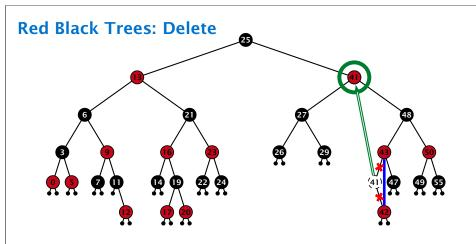
First do a standard delete.

Ernst Mayr, Harald Räcke

If the spliced out node x was red everything is fine.

If it was black there may be the following problems.

- Parent and child of x were red; two adjacent red vertices.
- ▶ If you delete the root, the root may now be red.
- ► Every path from an ancestor of *x* to a descendant leaf of *x* changes the number of black nodes. Black height property might be violated.



Case 3:

Element has two children

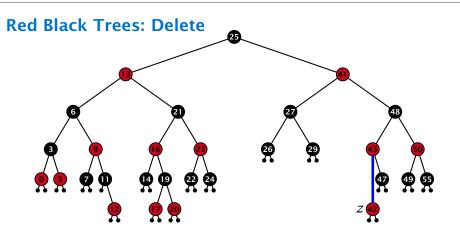
- do normal delete
- when replacing content by content of successor, don't change color of node

Red Black Trees: Delete

Invariant of the fix-up algorithm

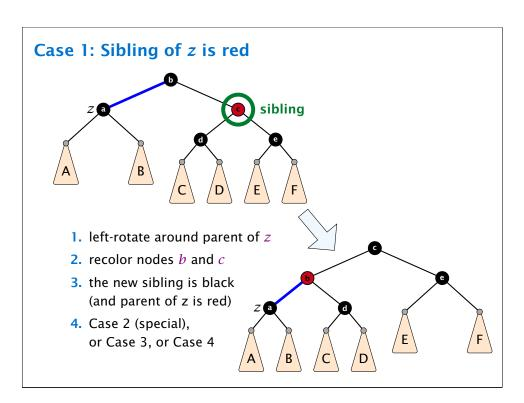
- ▶ the node *z* is black
- if we "assign" a fake black unit to the edge from z to its parent then the black-height property is fulfilled

Goal: make rotations in such a way that you at some point can remove the fake black unit from the edge.



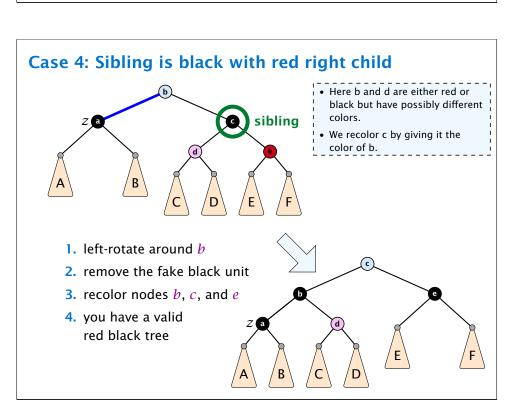
Delete:

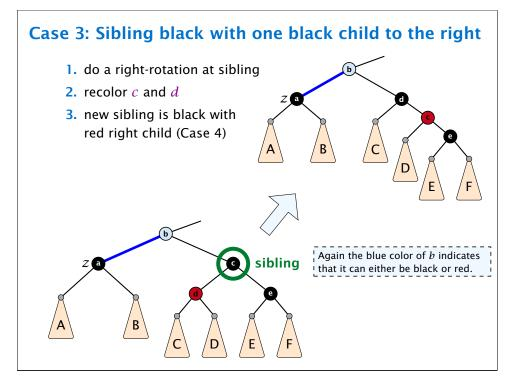
- deleting black node messes up black-height property
- if z is red, we can simply color it black and everything is fine
- ▶ the problem is if z is black (e.g. a dummy-leaf); we call a fix-up procedure to fix the problem.



Case 2: Sibling is black with two black children Here b is either black or red. If it is red we are in a special case that directly leads to a red-black tree. sibling 1. re-color node *c* 2. move fake black unit upwards 3. move z upwards 4. we made progress

5. if *b* is red we color it black and are done





Running time:

- only Case 2 can repeat; but only h many steps, where h is the height of the tree
- Case 1 → Case 2 (special) → red black tree
- Case $1 \rightarrow \text{Case } 3 \rightarrow \text{Case } 4 \rightarrow \text{red black tree}$
- Case 1 → Case 4 → red black tree
- Case 3 → Case 4 → red black tree
- Case 4 → red black tree

Performing Case 2 at most $O(\log n)$ times and every other step at most once, we get a red black tree. Hence, $O(\log n)$ re-colorings and at most 3 rotations.

Red-Black Trees

Bibliography

[CLRS90] Thomas H. Cormen, Charles E. Leiserson, Ron L. Rivest, Clifford Stein: Introduction to Algorithms (3rd ed.), MIT Press and McGraw-Hill, 2009

Red black trees are covered in detail in Chapter 13 of [CLRS90].

Ernst Mayr, Harald Räcke

7.2 Red Black Trees

162

Splay Trees

find(x)

- search for x according to a search tree
- \blacktriangleright let \bar{x} be last element on search-path
- splay (\bar{x})

Splay Trees

Disadvantage of balanced search trees:

- worst case; no advantage for easy inputs
- additional memory required
- complicated implementation

Splay Trees:

- + after access, an element is moved to the root; splay(x)repeated accesses are faster
- only amortized guarantee
- read-operations change the tree

Ernst Mayr, Harald Räcke

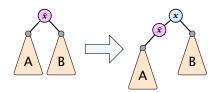
7.3 Splay Trees

162

Splay Trees

insert(x)

- search for x; \bar{x} is last visited element during search (successer or predecessor of x)
- splay(\bar{x}) moves \bar{x} to the root
- ► insert *x* as new root



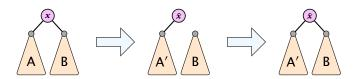
The illustration shows the case when \bar{x} is the predecessor of x.



Splay Trees

delete(x)

- search for x; splay(x); remove x
- search largest element \bar{x} in A
- splay(\bar{x}) (on subtree A)
- ightharpoonup connect root of B as right child of \bar{x}

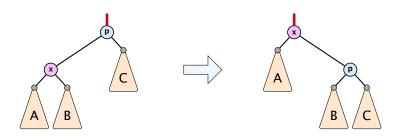


Ernst Mayr, Harald Räcke

7.3 Splay Trees

165

Move to Root



How to bring element to root?

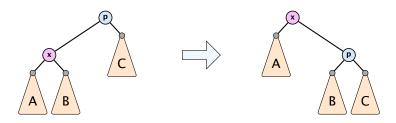
- one (bad) option: moveToRoot(x)
- iteratively do rotation around parent of x until x is root
- if *x* is left child do right rotation otw. left rotation



7.3 Splay Trees

166

Splay: Zig Case

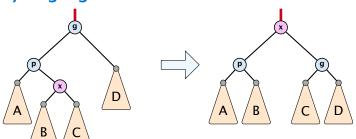


better option splay(x):

zig case: if x is child of root do left rotation or right rotation around parent

Note that moveToRoot(x) does the same.

Splay: Zigzag Case



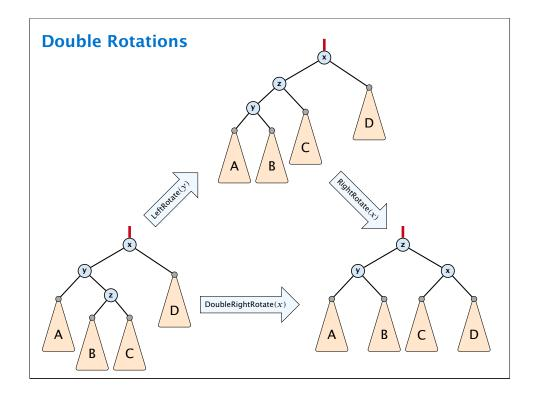
better option splay(x):

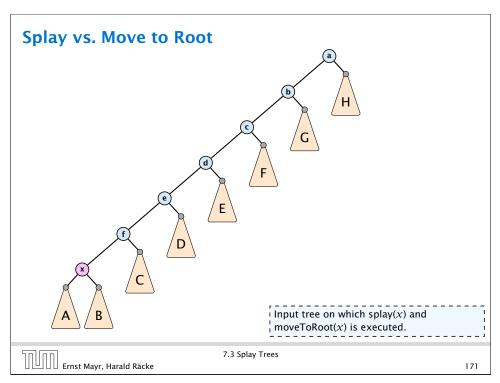
- zigzag case: if x is right child and parent of x is left child (or x left child parent of x right child)
- ▶ do double right rotation around grand-parent (resp. double left rotation)

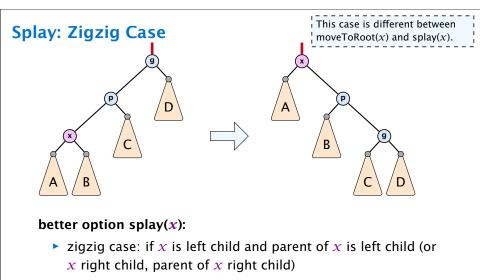
Note that moveToRoot(x) does the same.



7.3 Splay Trees



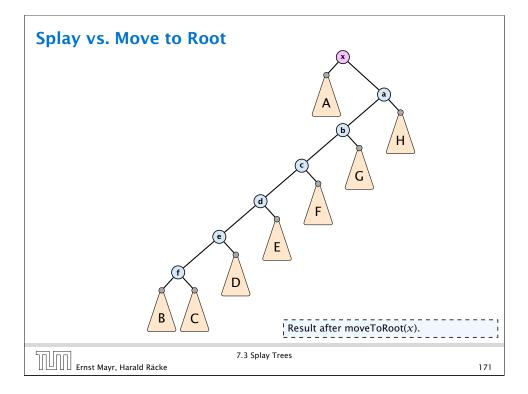




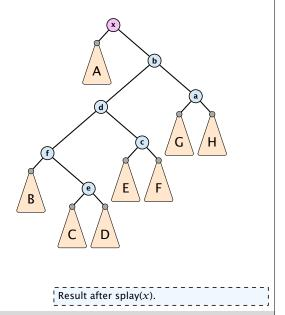
do right roation around grand-parent followed by right rotation around parent (resp. left rotations)

7.3 Splay Trees

Ernst Mayr, Harald Räcke



Splay vs. Move to Root



Ernst Mayr, Harald Räcke

7.3 Splay Trees

172

Dynamic Optimality

Let S be a sequence with m find-operations.

Let *A* be a data-structure based on a search tree:

- the cost for accessing element x is 1 + depth(x);
- ▶ after accessing *x* the tree may be re-arranged through rotations;

Conjecture:

A splay tree that only contains elements from *S* has cost $\mathcal{O}(\cot(A,S))$, for processing S.

Static Optimality

Suppose we have a sequence of m find-operations. find(x) appears h_x times in this sequence.

The cost of a static search tree *T* is:

$$cost(T) = m + \sum_{x} h_{x} \operatorname{depth}_{T}(x)$$

The total cost for processing the sequence on a splay-tree is $\mathcal{O}(\cos(T_{\min}))$, where T_{\min} is an optimal static search tree.

> $depth_T(x)$ is the number of edges on a path from the root of T to x. Theorem given without proof.



Ernst Mayr, Harald Räcke

7.3 Splay Trees

173

Lemma 5

Ernst Mayr, Harald Räcke

Splay Trees have an amortized running time of $O(\log n)$ for all operations.

Amortized Analysis

Definition 6

A data structure with operations $op_1(), \dots, op_{\nu}()$ has amortized running times t_1, \ldots, t_k for these operations if the following holds.

Suppose you are given a sequence of operations (starting with an empty data-structure) that operate on at most n elements, and let k_i denote the number of occurrences of $op_i()$ within this sequence. Then the actual running time must be at most $\sum_{i} k_{i} \cdot t_{i}(n)$.



Ernst Mayr, Harald Räcke

7.3 Splay Trees

176

Example: Stack

Stack

- ► S. push()
- ► S. pop()
- \triangleright S. multipop(k): removes k items from the stack. If the stack currently contains less than k items it empties the stack.
- ▶ The user has to ensure that pop and multipop do not generate an underflow.

Actual cost:

- **S.** push(): cost 1.
- ► S. pop(): cost 1.
- S. multipop(k): cost min{size, k} = k.

Potential Method

Introduce a potential for the data structure.

- $\Phi(D_i)$ is the potential after the *i*-th operation.
- \blacktriangleright Amortized cost of the *i*-th operation is

$$\hat{c}_i = c_i + \Phi(D_i) - \Phi(D_{i-1})$$
.

▶ Show that $\Phi(D_i) \ge \Phi(D_0)$.

Then

$$\sum_{i=1}^{k} c_i \le \sum_{i=1}^{k} c_i + \Phi(D_k) - \Phi(D_0) = \sum_{i=1}^{k} \hat{c}_i$$

This means the amortized costs can be used to derive a bound on the total cost.



Ernst Mayr, Harald Räcke

7.3 Splay Trees

177

Example: Stack

Use potential function $\Phi(S)$ = number of elements on the stack.

Amortized cost:

• *S.* push(): cost

$$\hat{C}_{\text{push}} = C_{\text{push}} + \Delta \Phi = 1 + 1 \le 2 .$$

! Note that the analysis becomes wrong if pop() or multipop() are called on an empty stack.

► S. pop(): cost

Ernst Mayr, Harald Räcke

$$\hat{C}_{\text{pop}} = C_{\text{pop}} + \Delta \Phi = 1 - 1 \le 0 .$$

 \triangleright S. multipop(k): cost

$$\hat{C}_{\text{mp}} = C_{\text{mp}} + \Delta \Phi = \min\{\text{size}, k\} - \min\{\text{size}, k\} \le 0$$
.

Example: Binary Counter

Incrementing a binary counter:

Consider a computational model where each bit-operation costs one time-unit.

Incrementing an n-bit binary counter may require to examine *n*-bits, and maybe change them.

Actual cost:

- ► Changing bit from 0 to 1: cost 1.
- ► Changing bit from 1 to 0: cost 1.
- ▶ Increment: cost is k+1, where k is the number of consecutive ones in the least significant bit-positions (e.g., 001101 has k = 1).



Ernst Mayr, Harald Räcke

7.3 Splay Trees

180

Splay Trees

potential function for splay trees:

- ightharpoonup size $s(x) = |T_x|$
- ightharpoonup rank $r(x) = \log_2(s(x))$
- $\Phi(T) = \sum_{v \in T} r(v)$

amortized cost = real cost + potential change

The cost is essentially the cost of the splay-operation, which is 1 plus the number of rotations.

Example: Binary Counter

Choose potential function $\Phi(x) = k$, where k denotes the number of ones in the binary representation of x.

Amortized cost:

► Changing bit from 0 to 1:

$$\hat{C}_{0\to 1} = C_{0\to 1} + \Delta \Phi = 1 + 1 \le 2$$
.

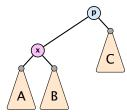
► Changing bit from 1 to 0:

$$\hat{C}_{1\to 0} = C_{1\to 0} + \Delta \Phi = 1 - 1 \le 0 .$$

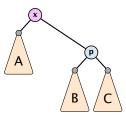
▶ Increment: Let k denotes the number of consecutive ones in the least significant bit-positions. An increment involves k $(1 \rightarrow 0)$ -operations, and one $(0 \rightarrow 1)$ -operation.

Hence, the amortized cost is $k\hat{C}_{1\rightarrow 0} + \hat{C}_{0\rightarrow 1} \leq 2$.

Splay: Zig Case





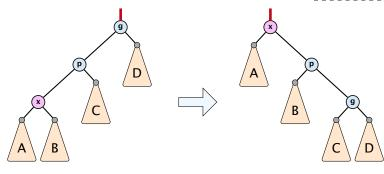


$$\Delta\Phi = r'(x) + r'(p) - r(x) - r(p)$$
$$= r'(p) - r(x)$$
$$\leq r'(x) - r(x)$$

$$cost_{ziq} \le 1 + 3(r'(x) - r(x))$$

Splay: Zigzig Case

Last inequality follows from next slide.



$$\Delta \Phi = r'(x) + r'(p) + r'(g) - r(x) - r(p) - r(g)$$

$$= r'(p) + r'(g) - r(x) - r(p)$$

$$\leq r'(x) + r'(g) - r(x) - r(x)$$

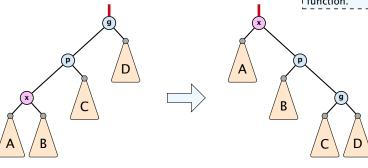
$$= r'(x) + r'(g) + r(x) - 3r'(x) + 3r'(x) - r(x) - 2r(x)$$

$$= -2r'(x) + r'(g) + r(x) + 3(r'(x) - r(x))$$

$$\leq -2 + 3(r'(x) - r(x)) \Rightarrow \text{cost}_{\text{zigzig}} \leq 3(r'(x) - r(x))$$

Splay: Zigzig Case

The last inequality holds because log is a concave function.



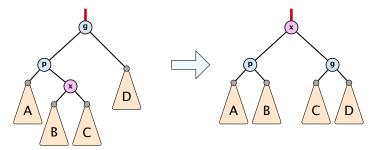
$$\frac{1}{2} \left(r(x) + r'(g) - 2r'(x) \right)$$

$$= \frac{1}{2} \left(\log(s(x)) + \log(s'(g)) - 2\log(s'(x)) \right)$$

$$= \frac{1}{2} \log \left(\frac{s(x)}{s'(x)} \right) + \frac{1}{2} \log \left(\frac{s'(g)}{s'(x)} \right)$$

$$\leq \log \left(\frac{1}{2} \frac{s(x)}{s'(x)} + \frac{1}{2} \frac{s'(g)}{s'(x)} \right) \leq \log \left(\frac{1}{2} \right) = -1$$

Splay: Zigzag Case



$$\Delta \Phi = r'(x) + r'(p) + r'(g) - r(x) - r(p) - r(g)$$

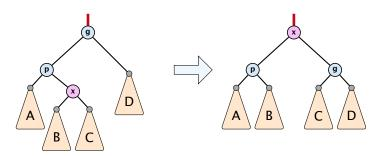
$$= r'(p) + r'(g) - r(x) - r(p)$$

$$\leq r'(p) + r'(g) - r(x) - r(x)$$

$$= r'(p) + r'(g) - 2r'(x) + 2r'(x) - 2r(x)$$

$$\leq -2 + 2(r'(x) - r(x)) \Rightarrow cost_{zigzag} \leq 3(r'(x) - r(x))$$

Splay: Zigzag Case



$$\frac{1}{2} \Big(r'(p) + r'(g) - 2r'(x) \Big)
= \frac{1}{2} \Big(\log(s'(p)) + \log(s'(g)) - 2\log(s'(x)) \Big)
\leq \log \Big(\frac{1}{2} \frac{s'(p)}{s'(x)} + \frac{1}{2} \frac{s'(g)}{s'(x)} \Big) \leq \log \Big(\frac{1}{2} \Big) = -1$$

Amortized cost of the whole splay operation:

$$\leq 1 + 1 + \sum_{\text{steps } t} 3(r_t(x) - r_{t-1}(x))$$

$$= 2 + r(\text{root}) - r_0(x)$$

$$\leq \mathcal{O}(\log n)$$

The first one is added due to the fact that so far for each step of a splay-operation we have only counted the number of rotations, but the cost is 1+#rotations.

The second one comes from the zig-operation. Note that we have at most one zig-operation during a splay.



|||||||| Ernst Mayr, Harald Räcke

7.3 Splay Trees

186

7.4 Augmenting Data Structures

Suppose you want to develop a data structure with:

- ▶ Insert(x): insert element x.
- **Search**(k): search for element with key k.
- **Delete**(x): delete element referenced by pointer x.
- find-by-rank(ℓ): return the ℓ -th element; return "error" if the data-structure contains less than ℓ elements.

Augment an existing data-structure instead of developing a new one.

Splay Trees

Bibliography

Ernst Mayr, Harald Räcke

7.3 Splay Trees

187

7.4 Augmenting Data Structures

How to augment a data-structure

- 1. choose an underlying data-structure
- 2. determine additional information to be stored in the underlying structure
- 3. verify/show how the additional information can be maintained for the basic modifying operations on the underlying structure.
- 4. develop the new operations


Ernst Mayr, Harald Räcke

- Of course, the above steps heavily depend on each other. For example it makes no sense to choose additional information to be stored (Step 2), and later realize that either the information cannot be maintained efficiently (Step 3) or is not sufficient to support the new operations (Step 4).
- However, the above outline is a good way to describe/document a new data-structure.

7.4 Augmenting Data Structures

Goal: Design a data-structure that supports insert, delete, search, and find-by-rank in time $O(\log n)$.

- 1. We choose a red-black tree as the underlying data-structure.
- 2. We store in each node v the size of the sub-tree rooted at v.
- 3. We need to be able to update the size-field in each node without asymptotically affecting the running time of insert, delete, and search. We come back to this step later...



7.4 Augmenting Data Structures

189

191

Select(x, i)25) select(29, 14) select(13, 14) 21) select(@, 5) select(16, 5)

Find-by-rank:

- decide whether you have to proceed into the left or right sub-tree
- ▶ adjust the rank that you are searching for if you go right

7.4 Augmenting Data Structures

7.4 Augmenting Data Structures

Goal: Design a data-structure that supports insert, delete, search, and find-by-rank in time $O(\log n)$.

4. How does find-by-rank work? Find-by-rank(k) = Select(root,k) with

```
Algorithm 11 Select(x, i)
1: if x = \text{null} then return error
2: if left[x] \neq null then r \leftarrow left[x]. size +1 else r \leftarrow 1
3: if i = r then return x
4: if i < r then
         return Select(left[x], i)
6: else
         return Select(right[x], i - r)
```



7.4 Augmenting Data Structures

190

7.4 Augmenting Data Structures

Goal: Design a data-structure that supports insert, delete, search, and find-by-rank in time $O(\log n)$.

3. How do we maintain information?

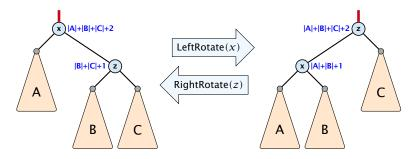
Search(*k*): Nothing to do.

Insert(x): When going down the search path increase the size field for each visited node. Maintain the size field during rotations

Delete(x): Directly after splicing out a node traverse the path from the spliced out node upwards, and decrease the size counter on every node on this path. Maintain the size field during rotations.

Rotations

The only operation during the fix-up procedure that alters the tree and requires an update of the size-field:



The nodes x and z are the only nodes changing their size-fields.

The new size-fields can be computed locally from the size-fields of the children.



Ernst Mayr, Harald Räcke

7.4 Augmenting Data Structures

193

7.5 (a, b)-trees

Definition 7

For $b \ge 2a - 1$ an (a, b)-tree is a search tree with the following properties

- 1. all leaves have the same distance to the root
- 2. every internal non-root vertex v has at least a and at most *b* children
- **3.** the root has degree at least 2 if the tree is non-empty
- 4. the internal vertices do not contain data, but only keys (external search tree)
- 5. there is a special dummy leaf node with key-value ∞

Augmenting Data Structures

Bibliography

[CLRS90] Thomas H. Cormen, Charles E. Leiserson, Ron L. Rivest, Clifford Stein: Introduction to Algorithms (3rd ed.), MIT Press and McGraw-Hill, 2009

See Chapter 14 of [CLRS90].

Ernst Mayr, Harald Räcke

7.4 Augmenting Data Structures

194

7.5 (a, b)-trees

Ernst Mayr, Harald Räcke

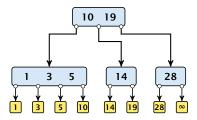
Each internal node v with d(v) children stores d-1 keys k_1, \ldots, k_{d-1} . The *i*-th subtree of v fulfills

 $k_{i-1} < \text{key in } i\text{-th sub-tree } \leq k_i$

where we use $k_0 = -\infty$ and $k_d = \infty$.

7.5 (a, b)-trees

Example 8





Ernst Mayr, Harald Räcke

7.5 (a, b)-trees

196

Lemma 9

Let T be an (a, b)-tree for n > 0 elements (i.e., n + 1 leaf nodes) and height h (number of edges from root to a leaf vertex). Then

- 1. $2a^{h-1} \le n+1 \le b^h$
- **2.** $\log_b(n+1) \le h \le 1 + \log_a(\frac{n+1}{2})$

Proof.

- ▶ If n > 0 the root has degree at least 2 and all other nodes have degree at least a. This gives that the number of leaf nodes is at least $2a^{h-1}$.
- ▶ Analogously, the degree of any node is at most b and, hence, the number of leaf nodes at most b^h .

7.5 (a, b)-trees

Variants

- ▶ The dummy leaf element may not exist; it only makes implementation more convenient.
- ▶ Variants in which b = 2a are commonly referred to as B-trees.
- A B-tree usually refers to the variant in which keys and data are stored at internal nodes.
- ► A B⁺ tree stores the data only at leaf nodes as in our definition. Sometimes the leaf nodes are also connected in a linear list data structure to speed up the computation of successors and predecessors.
- ▶ A B^* tree requires that a node is at least 2/3-full as opposed to 1/2-full (the requirement of a B-tree).

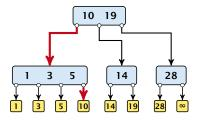


7.5 (a, b)-trees

197

Search

Search(8)

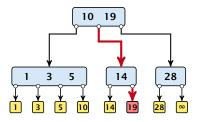


The search is straightforward. It is only important that you need to go all the way to the leaf.

Time: $\mathcal{O}(b \cdot h) = \mathcal{O}(b \cdot \log n)$, if the individual nodes are organized as linear lists.

Search

Search(19)



The search is straightforward. It is only important that you need to go all the way to the leaf.

Time: $\mathcal{O}(b \cdot h) = \mathcal{O}(b \cdot \log n)$, if the individual nodes are organized as linear lists.



Ernst Mayr, Harald Räcke

7.5 (a, b)-trees

199

Insert

Rebalance(v):

- ▶ Let k_i , i = 1,...,b denote the keys stored in v.
- ▶ Let $j := \lfloor \frac{b+1}{2} \rfloor$ be the middle element.
- Create two nodes v_1 , and v_2 . v_1 gets all keys k_1, \ldots, k_{i-1} and v_2 gets keys k_{i+1}, \ldots, k_h .
- ▶ Both nodes get at least $\lfloor \frac{b-1}{2} \rfloor$ keys, and have therefore degree at least $\lfloor \frac{b-1}{2} \rfloor + 1 \ge a$ since $b \ge 2a-1$.
- ▶ They get at most $\lceil \frac{b-1}{2} \rceil$ keys, and have therefore degree at most $\lceil \frac{b-1}{2} \rceil + 1 \le b$ (since $b \ge 2$).
- ▶ The key k_i is promoted to the parent of v. The current pointer to v is altered to point to v_1 , and a new pointer (to the right of k_i) in the parent is added to point to v_2 .
- ► Then, re-balance the parent.

Insert

Insert element x:

- Follow the path as if searching for key[x].
- If this search ends in leaf ℓ , insert x before this leaf.
- ► For this add key[x] to the key-list of the last internal node \boldsymbol{v} on the path.
- If after the insert v contains b nodes, do Rebalance(v).

Ernst Mayr, Harald Räcke

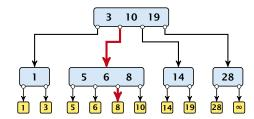
7.5 (a, b)-trees

200

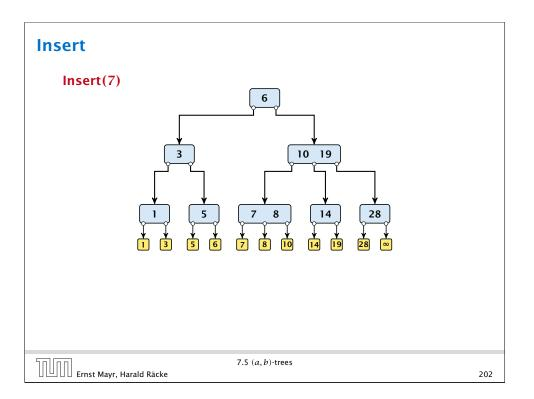
Insert

Insert(7)

Ernst Mayr, Harald Räcke



Insert Insert(7) 3 10 19 Ernst Mayr, Harald Räcke 7.5 (a, b)-trees 202



Insert Insert(7) 3 6 10 19

7.5 (a, b)-trees

Delete

Ernst Mayr, Harald Räcke

Delete element *x* (pointer to leaf vertex):

- Let v denote the parent of x. If key[x] is contained in v, remove the key from \boldsymbol{v} , and delete the leaf vertex.
- Otherwise delete the key of the predecessor of x from v; delete the leaf vertex; and replace the occurrence of key[x]in internal nodes by the predecessor key. (Note that it appears in exactly one internal vertex).
- ▶ If now the number of keys in v is below a 1 perform Rebalance'(v).

Delete

Rebalance'(v):

- ▶ If there is a neighbour of v that has at least a keys take over the largest (if right neighbor) or smallest (if left neighbour) and the corresponding sub-tree.
- \blacktriangleright If not: merge v with one of its neighbours.
- ▶ The merged node contains at most (a-2) + (a-1) + 1keys, and has therefore at most $2a - 1 \le b$ successors.
- ► Then rebalance the parent.
- ▶ During this process the root may become empty. In this case the root is deleted and the height of the tree decreases.

7.5 (a, b)-trees

204

206

Delete

Animation for deleting in an (a,b)-tree is only available in the lecture version of the slides.

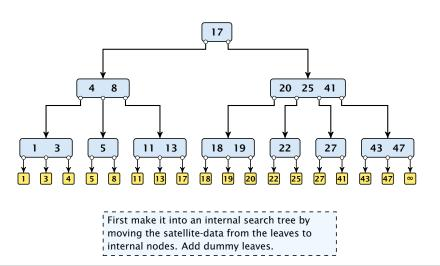
Ernst Mayr, Harald Räcke

7.5 (a, b)-trees

205

(2, 4)-trees and red black trees

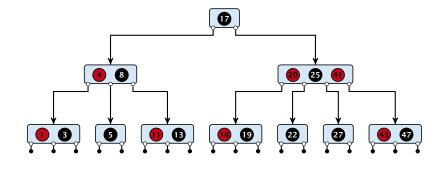
There is a close relation between red-black trees and (2,4)-trees:



7.5 (a, b)-trees

(2, 4)-trees and red black trees

There is a close relation between red-black trees and (2,4)-trees:



Then, color one key in each internal node vblack. If v contains 3 keys you need to select the middle key otherwise choose a black key arbitrarily. The other keys are colored red.

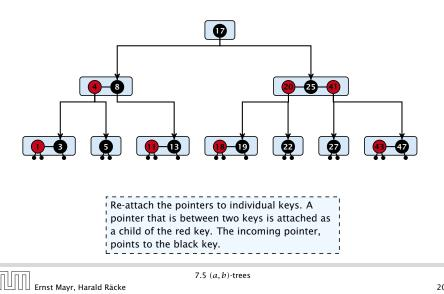
7.5 (a, b)-trees

Ernst Mayr, Harald Räcke

🔲 📗 Ernst Mayr, Harald Räcke

(2, 4)-trees and red black trees

There is a close relation between red-black trees and (2,4)-trees:



Augmenting Data Structures

Bibliography

Kurt Mehlhorn, Peter Sanders:

Algorithms and Data Structures — The Basic Toolbox,

Springer, 2008

[CLRS90] Thomas H. Cormen, Charles E. Leiserson, Ron L. Rivest, Clifford Stein:

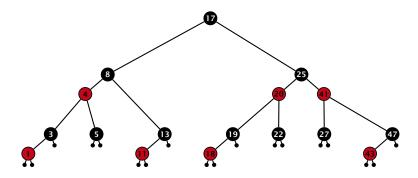
Introduction to algorithms (3rd ed.),

MIT Press and McGraw-Hill, 2009

A description of B-trees (a specific variant of (a, b)-trees) can be found in Chapter 18 of [CLRS90]. Chapter 7.2 of [MS08] discusses (a, b)-trees as discussed in the lecture.

(2, 4)-trees and red black trees

There is a close relation between red-black trees and (2,4)-trees:



Note that this correspondence is not unique. In particular, there are different red-black trees that correspond to the same (2,4)-tree.

206

Ernst Mayr, Harald Räcke

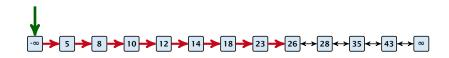
7.5 (a, b)-trees

206

7.6 Skip Lists

Why do we not use a list for implementing the ADT Dynamic Set?

- ▶ time for search $\Theta(n)$
- time for insert $\Theta(n)$ (dominated by searching the item)
- \blacktriangleright time for delete $\Theta(1)$ if we are given a handle to the object, otw. $\Theta(n)$

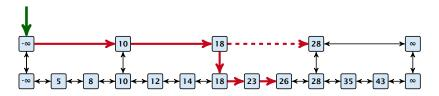


207

7.6 Skip Lists

How can we improve the search-operation?

Add an express lane:



Let $|L_1|$ denote the number of elements in the "express lane", and $|L_0| = n$ the number of all elements (ignoring dummy elements).

Worst case search time: $|L_1| + \frac{|L_0|}{|L_1|}$ (ignoring additive constants)

Choose $|L_1| = \sqrt{n}$. Then search time $\Theta(\sqrt{n})$.

7.6 Skip Lists

Choose ratios between list-lengths evenly, i.e., $\frac{|L_{i-1}|}{|L_i|} = r$, and, hence, $L_k \approx r^{-k} n$.

Worst case running time is: $\mathcal{O}(r^{-k}n + kr)$.

Choose $r = n^{\frac{1}{k+1}}$. Then

$$r^{-k}n + kr = \left(n^{\frac{1}{k+1}}\right)^{-k}n + kn^{\frac{1}{k+1}}$$
$$= n^{1-\frac{k}{k+1}} + kn^{\frac{1}{k+1}}$$
$$= (k+1)n^{\frac{1}{k+1}}.$$

Choosing $k = \Theta(\log n)$ gives a logarithmic running time.

7.6 Skip Lists

Add more express lanes. Lane L_i contains roughly every $\frac{L_{i-1}}{L_i}$ -th item from list L_{i-1} .

Search(x) $(k + 1 \text{ lists } L_0, \ldots, L_k)$

- Find the largest item in list L_k that is smaller than x. At most $|L_k| + 2$ steps.
- Find the largest item in list L_{k-1} that is smaller than x. At $\mathsf{most}\left[\frac{|L_{k-1}|}{|L_k|+1}\right] + 2 \mathsf{ steps}.$
- Find the largest item in list L_{k-2} that is smaller than x. At most $\left\lceil \frac{|L_{k-2}|}{|L_{k-1}|+1} \right\rceil + 2$ steps.
- ▶ At most $|L_k| + \sum_{i=1}^k \frac{L_{i-1}}{L_i} + 3(k+1)$ steps.



7.6 Skip Lists

209

7.6 Skip Lists

How to do insert and delete?

If we want that in L_i we always skip over roughly the same number of elements in L_{i-1} an insert or delete may require a lot of re-organisation.

Use randomization instead!

Ernst Mayr, Harald Räcke

Insert:

- ► A search operation gives you the insert position for element x in every list.
- Flip a coin until it shows head, and record the number $t \in \{1, 2, ...\}$ of trials needed.
- ▶ Insert x into lists L_0, \ldots, L_{t-1} .

Delete:

- ▶ You get all predecessors via backward pointers.
- ▶ Delete x in all lists it actually appears in.

The time for both operations is dominated by the search time.



7.6 Skip Lists

212

High Probability

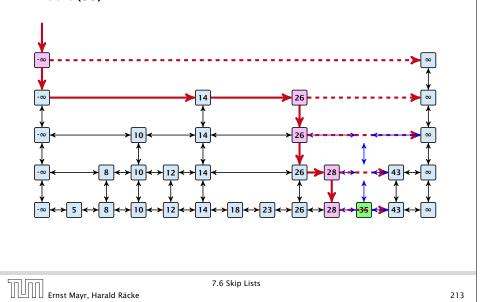
Definition 10 (High Probability)

We say a **randomized** algorithm has running time $O(\log n)$ with high probability if for any constant α the running time is at most $\mathcal{O}(\log n)$ with probability at least $1 - \frac{1}{n^{\alpha}}$.

Here the \mathcal{O} -notation hides a constant that may depend on α .

7.6 Skip Lists

Insert (35):



High Probability

Suppose there are a polynomially many events E_1, E_2, \dots, E_ℓ , $\ell = n^c$ each holding with high probability (e.g. E_i may be the event that the *i*-th search in a skip list takes time at most $\mathcal{O}(\log n)$).

Then the probability that all E_i hold is at least

$$\Pr[E_1 \wedge \cdots \wedge E_{\ell}] = 1 - \Pr[\bar{E}_1 \vee \cdots \vee \bar{E}_{\ell}]$$

$$\geq 1 - n^c \cdot n^{-\alpha}$$

$$= 1 - n^{c-\alpha}.$$

7.6 Skip Lists

This means $Pr[E_1 \wedge \cdots \wedge E_\ell]$ holds with high probability.

214

Lemma 11

A search (and, hence, also insert and delete) in a skip list with nelements takes time O(logn) with high probability (w. h. p.).

Ernst Mayr, Harald Räcke

7.6 Skip Lists

216

218

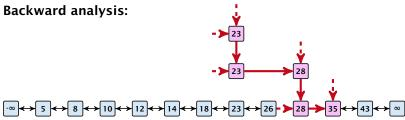
$$\left(\frac{n}{k}\right)^k \le \binom{n}{k} \le \left(\frac{en}{k}\right)^k$$

$$\binom{n}{k} = \frac{n!}{k! \cdot (n-k)!} = \frac{n \cdot \ldots \cdot (n-k+1)}{k \cdot \ldots \cdot 1} \ge \left(\frac{n}{k}\right)^k$$

$$\binom{n}{k} = \frac{n \cdot \dots \cdot (n-k+1)}{k!} \le \frac{n^k}{k!} = \frac{n^k \cdot k^k}{k^k \cdot k!}$$
$$= \left(\frac{n}{k}\right)^k \cdot \frac{k^k}{k!} \le \left(\frac{en}{k}\right)^k$$

7.6 Skip Lists

Backward analysis:



At each point the path goes up with probability 1/2 and left with probability 1/2.

We show that w.h.p:

- A "long" search path must also go very high.
- ▶ There are no elements in high lists.

From this it follows that w.h.p. there are no long paths.



7.6 Skip Lists

217

7.6 Skip Lists

Let $E_{z,k}$ denote the event that a search path is of length z(number of edges) but does not visit a list above L_k .

In particular, this means that during the construction in the backward analysis we see at most k heads (i.e., coin flips that tell you to go up) in z trials.

 $Pr[E_{z,k}] \leq Pr[at most k heads in z trials]$

$$\leq \binom{z}{k} 2^{-(z-k)} \leq \left(\frac{ez}{k}\right)^k 2^{-(z-k)} \leq \left(\frac{2ez}{k}\right)^k 2^{-z}$$

choosing $k = \gamma \log n$ with $\gamma \ge 1$ and $z = (\beta + \alpha)\gamma \log n$

$$\leq \left(\frac{2ez}{k}\right)^k 2^{-\beta k} \cdot n^{-\gamma \alpha} \leq \left(\frac{2ez}{2^{\beta}k}\right)^k \cdot n^{-\alpha}$$
$$\leq \left(\frac{2e(\beta + \alpha)}{2^{\beta}}\right)^k n^{-\alpha}$$

now choosing $\beta = 6\alpha$ gives

$$\leq \left(\frac{42\alpha}{64^{\alpha}}\right)^k n^{-\alpha} \leq n^{-\alpha}$$

for $\alpha > 1$.



7.6 Skip Lists

220

Skip Lists

Bibliography

[GT98] Michael T. Goodrich, Roberto Tamassia Data Structures and Algorithms in JAVA John Wiley, 1998

Skip lists are covered in Chapter 7.5 of [GT98].

7.6 Skip Lists

So far we fixed $k = \gamma \log n$, $\gamma \ge 1$, and $z = 7\alpha\gamma \log n$, $\alpha \ge 1$.

This means that a search path of length $\Omega(\log n)$ visits a list on a level $\Omega(\log n)$, w.h.p.

Let A_{k+1} denote the event that the list L_{k+1} is non-empty. Then

$$\Pr[A_{k+1}] \le n2^{-(k+1)} \le n^{-(\gamma-1)}$$
.

For the search to take at least $z = 7\alpha y \log n$ steps either the event $E_{z,k}$ or the event A_{k+1} must hold. Hence.

$$\Pr[\text{search requires } z \text{ steps}] \le \Pr[E_{z,k}] + \Pr[A_{k+1}]$$

 $\le n^{-\alpha} + n^{-(\gamma-1)}$

This means, the search requires at most z steps, w. h. p.

7.7 Hashing

Dictionary:

- S. insert(x): Insert an element x.
- S. delete(x): Delete the element pointed to by x.
- S. $\operatorname{search}(k)$: Return a pointer to an element e with key[e] = k in S if it exists; otherwise return null.

So far we have implemented the search for a key by carefully choosing split-elements.

Then the memory location of an object x with key k is determined by successively comparing k to split-elements.

Hashing tries to directly compute the memory location from the given key. The goal is to have constant search time.

7.7 Hashing

Definitions:

- ▶ Universe U of keys, e.g., $U \subseteq \mathbb{N}_0$. U very large.
- ▶ Set $S \subseteq U$ of keys, $|S| = m \le |U|$.
- ▶ Array T[0,...,n-1] hash-table.
- ▶ Hash function $h: U \rightarrow [0, ..., n-1]$.

The hash-function h should fulfill:

- Fast to evaluate.
- Small storage requirement.
- ▶ Good distribution of elements over the whole table.



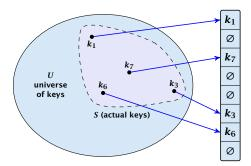
| | | Ernst Mayr, Harald Räcke

7.7 Hashing

223

Perfect Hashing

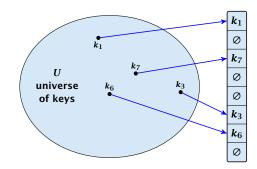
Suppose that we know the set S of actual keys (no insert/no delete). Then we may want to design a simple hash-function that maps all these keys to different memory locations.



Such a hash function h is called a perfect hash function for set S.

Direct Addressing

Ideally the hash function maps all keys to different memory locations.



This special case is known as Direct Addressing. It is usually very unrealistic as the universe of keys typically is guite large, and in particular larger than the available memory.



7.7 Hashing

224

Collisions

If we do not know the keys in advance, the best we can hope for is that the hash function distributes keys evenly across the table.

Problem: Collisions

Usually the universe U is much larger than the table-size n.

Hence, there may be two elements k_1, k_2 from the set S that map to the same memory location (i.e., $h(k_1) = h(k_2)$). This is called a collision.

Collisions

Typically, collisions do not appear once the size of the set S of actual keys gets close to n, but already when $|S| \ge \omega(\sqrt{n})$.

Lemma 12

The probability of having a collision when hashing m elements into a table of size n under uniform hashing is at least

$$1 - e^{-\frac{m(m-1)}{2n}} \approx 1 - e^{-\frac{m^2}{2n}}$$
.

Uniform hashing:

Choose a hash function uniformly at random from all functions $f: U \to [0, ..., n-1].$

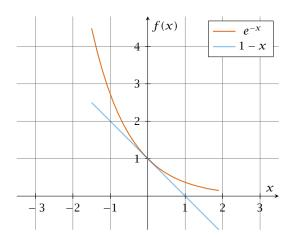


Ernst Mayr, Harald Räcke

7.7 Hashing

227

Collisions



The inequality $1 - x \le e^{-x}$ is derived by stopping the Taylor-expansion of e^{-x} after the second term.

Proof.

Let $A_{m,n}$ denote the event that inserting m keys into a table of size n does not generate a collision. Then

$$\Pr[A_{m,n}] = \prod_{\ell=1}^{m} \frac{n-\ell+1}{n} = \prod_{j=0}^{m-1} \left(1 - \frac{j}{n}\right)$$

$$\leq \prod_{j=0}^{m-1} e^{-j/n} = e^{-\sum_{j=0}^{m-1} \frac{j}{n}} = e^{-\frac{m(m-1)}{2n}}.$$

Here the first equality follows since the ℓ -th element that is hashed has a probability of $\frac{n-\ell+1}{n}$ to not generate a collision under the condition that the previous elements did not induce collisions.



7.7 Hashing

228

Resolving Collisions

The methods for dealing with collisions can be classified into the two main types

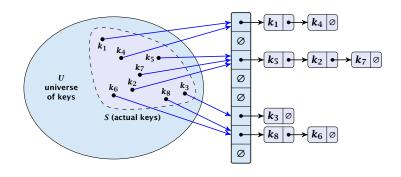
- open addressing, aka. closed hashing
- hashing with chaining, aka. closed addressing, open hashing.

There are applications e.g. computer chess where you do not resolve collisions at all.

Hashing with Chaining

Arrange elements that map to the same position in a linear list.

- Access: compute h(x) and search list for key[x].
- ▶ Insert: insert at the front of the list.



Ernst Mayr, Harald Räcke

7.7 Hashing

231

Hashing with Chaining

The time required for an unsuccessful search is 1 plus the length of the list that is examined. The average length of a list is $\alpha = \frac{m}{n}$. Hence, if A is the collision resolving strategy "Hashing with Chaining" we have

$$A^{-} = 1 + \alpha$$
.

Hashing with Chaining

Let A denote a strategy for resolving collisions. We use the following notation:

- $ightharpoonup A^+$ denotes the average time for a **successful** search when using A;
- $ightharpoonup A^-$ denotes the average time for an **unsuccessful** search when using A;
- We parameterize the complexity results in terms of $\alpha := \frac{m}{n}$, the so-called fill factor of the hash-table.

We assume uniform hashing for the following analysis.

Ernst Mayr, Harald Räcke

7.7 Hashing

232

Hashing with Chaining

Ernst Mayr, Harald Räcke

For a successful search observe that we do **not** choose a list at random, but we consider a random key k in the hash-table and ask for the search-time for k.

This is 1 plus the number of elements that lie before k in k's list.

Let k_{ℓ} denote the ℓ -th key inserted into the table.

Let for two keys k_i and k_j , X_{ij} denote the indicator variable for the event that k_i and k_j hash to the same position. Clearly, $Pr[X_{ij} = 1] = 1/n$ for uniform hashing.

The expected successful search cost is

Hashing with Chaining

$$E\left[\frac{1}{m}\sum_{i=1}^{m}\left(1+\sum_{j=i+1}^{m}X_{ij}\right)\right] = \frac{1}{m}\sum_{i=1}^{m}\left(1+\sum_{j=i+1}^{m}E\left[X_{ij}\right]\right)$$

$$= \frac{1}{m}\sum_{i=1}^{m}\left(1+\sum_{j=i+1}^{m}\frac{1}{n}\right)$$

$$= 1+\frac{1}{mn}\sum_{i=1}^{m}(m-i)$$

$$= 1+\frac{1}{mn}\left(m^{2}-\frac{m(m+1)}{2}\right)$$

$$= 1+\frac{m-1}{2n}=1+\frac{\alpha}{2}-\frac{\alpha}{2m}.$$

Hence, the expected cost for a successful search is $A^+ \leq 1 + \frac{\alpha}{2}$.



7.7 Hashing

235

Open Addressing

All objects are stored in the table itself.

Define a function h(k, j) that determines the table-position to be examined in the *i*-th step. The values $h(k,0),\ldots,h(k,n-1)$ must form a permutation of $0, \ldots, n-1$.

Search(k): Try position h(k, 0); if it is empty your search fails; otw. continue with h(k,1), h(k,2),

Insert(x): Search until you find an empty slot; insert your element there. If your search reaches h(k, n-1), and this slot is non-empty then your table is full.

Hashing with Chaining

Disadvantages:

- pointers increase memory requirements
- pointers may lead to bad cache efficiency

Advantages:

- no à priori limit on the number of elements
- deletion can be implemented efficiently
- by using balanced trees instead of linked list one can also obtain worst-case quarantees.

Ernst Mayr, Harald Räcke

7.7 Hashing

236

Open Addressing

Ernst Mayr, Harald Räcke

Choices for h(k, j):

- Linear probing: $h(k, i) = h(k) + i \mod n$
- Quadratic probing: $h(k,i) = h(k) + c_1 i + c_2 i^2 \mod n$.

(sometimes: $h(k, i) = h(k) + ci \mod n$).

► Double hashing: $h(k, i) = h_1(k) + ih_2(k) \mod n$.

For quadratic probing and double hashing one has to ensure that the search covers all positions in the table (i.e., for double hashing $h_2(k)$ must be relatively prime to n (teilerfremd); for quadratic probing c_1 and c_2 have to be chosen carefully).

Linear Probing

- Advantage: Cache-efficiency. The new probe position is very likely to be in the cache.
- ▶ Disadvantage: Primary clustering. Long sequences of occupied table-positions get longer as they have a larger probability to be hit. Furthermore, they can merge forming larger sequences.

Lemma 13

Let L be the method of linear probing for resolving collisions:

$$L^+ \approx \frac{1}{2} \left(1 + \frac{1}{1 - \alpha} \right)$$

$$L^- \approx \frac{1}{2} \left(1 + \frac{1}{(1 - \alpha)^2} \right)$$



Ernst Mayr, Harald Räcke

7.7 Hashing

239

241

Double Hashing

▶ Any probe into the hash-table usually creates a cache-miss.

Lemma 15

Let A be the method of double hashing for resolving collisions:

$$D^+ \approx \frac{1}{\alpha} \ln \left(\frac{1}{1 - \alpha} \right)$$

$$D^- \approx \frac{1}{1-\alpha}$$

Quadratic Probing

- Not as cache-efficient as Linear Probing.
- Secondary clustering: caused by the fact that all keys mapped to the same position have the same probe sequence.

Lemma 14

Let Q be the method of quadratic probing for resolving collisions:

$$Q^+ \approx 1 + \ln\left(\frac{1}{1-\alpha}\right) - \frac{\alpha}{2}$$

$$Q^- \approx \frac{1}{1-\alpha} + \ln\left(\frac{1}{1-\alpha}\right) - \alpha$$



7.7 Hashing

240

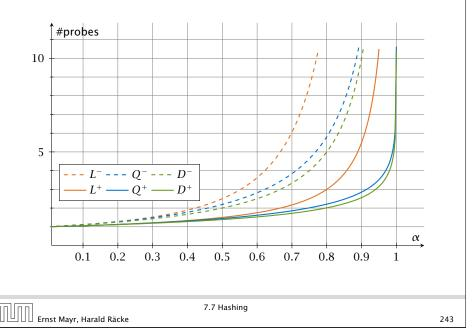
Open Addressing

Some values:

α	Linear Probing		Quadratic Probing		Double Hashing	
	L^+	L-	Q^+	Q^-	D^+	D -
0.5	1.5	2.5	1.44	2.19	1.39	2
0.9	5.5	50.5	2.85	11.40	2.55	10
0.95	10.5	200.5	3.52	22.05	3.15	20

7.7 Hashing

Open Addressing



Analysis of Idealized Open Address Hashing

Let *X* denote a random variable describing the number of probes in an unsuccessful search.

Let A_i denote the event that the *i*-th probe occurs and is to a non-empty slot.

$$Pr[A_1 \cap A_2 \cap \cdots \cap A_{i-1}]$$

$$= Pr[A_1] \cdot Pr[A_2 \mid A_1] \cdot Pr[A_3 \mid A_1 \cap A_2] \cdot \dots \cdot Pr[A_{i-1} \mid A_1 \cap \cdots \cap A_{i-2}]$$

$$\Pr[X \ge i] = \frac{m}{n} \cdot \frac{m-1}{n-1} \cdot \frac{m-2}{n-2} \cdot \dots \cdot \frac{m-i+2}{n-i+2}$$
$$\le \left(\frac{m}{n}\right)^{i-1} = \alpha^{i-1} .$$

Analysis of Idealized Open Address Hashing

We analyze the time for a search in a very idealized Open Addressing scheme.

▶ The probe sequence h(k,0), h(k,1), h(k,2),... is equally likely to be any permutation of $(0, 1, \dots, n-1)$.

Ernst Mayr, Harald Räcke

7.7 Hashing

244

Analysis of Idealized Open Address Hashing

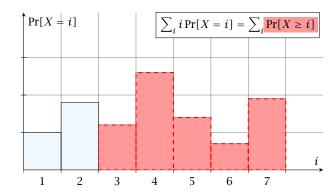
$$E[X] = \sum_{i=1}^{\infty} \Pr[X \ge i] \le \sum_{i=1}^{\infty} \alpha^{i-1} = \sum_{i=0}^{\infty} \alpha^{i} = \frac{1}{1-\alpha}.$$

$$\frac{1}{1-\alpha}=1+\alpha+\alpha^2+\alpha^3+\dots$$

7.7 Hashing

Analysis of Idealized Open Address Hashing

i = 3



The j-th rectangle appears in both sums j times. (j times in the first due to multiplication with j; and j times in the second for summands $i = 1, 2, \dots, j$



7.7 Hashing

247

Analysis of Idealized Open Address Hashing

The number of probes in a successful search for k is equal to the number of probes made in an unsuccessful search for k at the time that k is inserted.

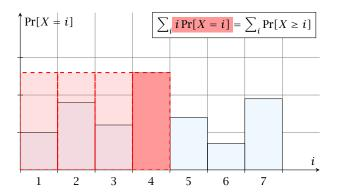
Let k be the i + 1-st element. The expected time for a search for k is at most $\frac{1}{1-i/n} = \frac{n}{n-i}$.

$$\frac{1}{m} \sum_{i=0}^{m-1} \frac{n}{n-i} = \frac{n}{m} \sum_{i=0}^{m-1} \frac{1}{n-i} = \frac{1}{\alpha} \sum_{k=n-m+1}^{n} \frac{1}{k}$$

$$\leq \frac{1}{\alpha} \int_{n-m}^{n} \frac{1}{x} dx = \frac{1}{\alpha} \ln \frac{n}{n-m} = \frac{1}{\alpha} \ln \frac{1}{1-\alpha} .$$

Analysis of Idealized Open Address Hashing

i = 4



The j-th rectangle appears in both sums j times. (j times in the first due to multiplication with j; and j times in the second for summands $i = 1, 2, \dots, j$



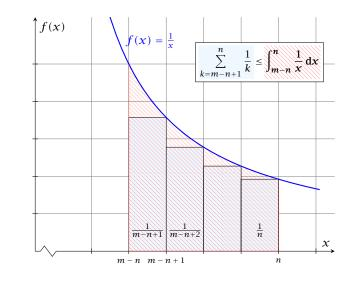
Ernst Mayr, Harald Räcke

Ernst Mayr, Harald Räcke

7.7 Hashing

247

Analysis of Idealized Open Address Hashing



Deletions in Hashtables

How do we delete in a hash-table?

- For hashing with chaining this is not a problem. Simply search for the key, and delete the item in the corresponding list.
- ▶ For open addressing this is difficult.

Ernst Mayr, Harald Räcke

7.7 Hashing

250

Deletions for Linear Probing

- ▶ For Linear Probing one can delete elements without using deletion-markers.
- ▶ Upon a deletion elements that are further down in the probe-sequence may be moved to guarantee that they are still found during a search.

Deletions in Hashtables

- Simply removing a key might interrupt the probe sequence of other keys which then cannot be found anymore.
- One can delete an element by replacing it with a deleted-marker.
 - During an insertion if a deleted-marker is encountered an element can be inserted there.
 - During a search a deleted-marker must not be used to terminate the probe sequence.
- ▶ The table could fill up with deleted-markers leading to bad performance.
- ▶ If a table contains many deleted-markers (linear fraction of the keys) one can rehash the whole table and amortize the cost for this rehash against the cost for the deletions.

Ernst Mayr, Harald Räcke

7.7 Hashing

251

Deletions for Linear Probing

Algorithm 12 delete(p)

- 1: $T[p] \leftarrow \text{null}$
- 2: $p \leftarrow \operatorname{succ}(p)$
- 3: while $T[p] \neq \text{null do}$
- $\gamma \leftarrow T[p]$
- $T[p] \leftarrow \text{null}$
- $p \leftarrow \operatorname{succ}(p)$
- 7: $insert(\gamma)$

p is the index into the table-cell that contains the object to be deleted.

Pointers into the hash-table become invalid.

Regardless, of the choice of hash-function there is always an input (a set of keys) that has a very poor worst-case behaviour.

Therefore, so far we assumed that the hash-function is random so that regardless of the input the average case behaviour is good.

However, the assumption of uniform hashing that h is chosen randomly from all functions $f: U \to [0, ..., n-1]$ is clearly unrealistic as there are $n^{|U|}$ such functions. Even writing down such a function would take $|U| \log n$ bits.

Universal hashing tries to define a set \mathcal{H} of functions that is much smaller but still leads to good average case behaviour when selecting a hash-function uniformly at random from \mathcal{H} .



|||||||| Ernst Mayr, Harald Räcke

7.7 Hashing

254

256

Universal Hashing

Ernst Mavr. Harald Räcke

Definition 17

A class \mathcal{H} of hash-functions from the universe U into the set $\{0, \dots, n-1\}$ is called 2-independent (pairwise independent) if the following two conditions hold

- For any key $u \in U$, and $t \in \{0, ..., n-1\}$ $\Pr[h(u) = t] = \frac{1}{n}$, i.e., a key is distributed uniformly within the hash-table.
- For all $u_1, u_2 \in U$ with $u_1 \neq u_2$, and for any two hash-positions t_1, t_2 :

$$\Pr[h(u_1) = t_1 \land h(u_2) = t_2] \le \frac{1}{n^2} .$$

This requirement clearly implies a universal hash-function.

Universal Hashing

Definition 16

A class $\mathcal H$ of hash-functions from the universe U into the set $\{0,\ldots,n-1\}$ is called universal if for all $u_1,u_2\in U$ with $u_1\neq u_2$

$$\Pr[h(u_1) = h(u_2)] \leq \frac{1}{n} ,$$

where the probability is w.r.t. the choice of a random hash-function from set \mathcal{H} .

Note that this means that the probability of a collision between two arbitrary elements is at most $\frac{1}{n}$.



7.7 Hashing

255

Universal Hashing

Definition 18

A class \mathcal{H} of hash-functions from the universe U into the set $\{0,\ldots,n-1\}$ is called k-independent if for any choice of $\ell \leq k$ distinct keys $u_1, \ldots, u_\ell \in U$, and for any set of ℓ not necessarily distinct hash-positions t_1, \ldots, t_ℓ :

$$\Pr[h(u_1) = t_1 \wedge \cdots \wedge h(u_\ell) = t_\ell] \leq \frac{1}{n\ell} ,$$

where the probability is w.r.t. the choice of a random hash-function from set \mathcal{H} .

Definition 19

A class \mathcal{H} of hash-functions from the universe U into the set $\{0,\ldots,n-1\}$ is called (μ,k) -independent if for any choice of $\ell \leq k$ distinct keys $u_1, \ldots, u_\ell \in U$, and for any set of ℓ not necessarily distinct hash-positions t_1, \ldots, t_ℓ :

$$\Pr[h(u_1) = t_1 \wedge \cdots \wedge h(u_\ell) = t_\ell] \leq \frac{\mu}{n^\ell} ,$$

where the probability is w.r.t. the choice of a random hash-function from set \mathcal{H} .



Ernst Mayr, Harald Räcke

7.7 Hashing

258

Universal Hashing

Proof.

Let $x, y \in U$ be two distinct keys. We have to show that the probability of a collision is only 1/n.

 $\Rightarrow ax + b \not\equiv ay + b \pmod{p}$

If $x \neq y$ then $(x - y) \not\equiv 0 \pmod{p}$.

Multiplying with $a \not\equiv 0 \pmod{p}$ gives

$$a(x - y) \not\equiv 0 \pmod{p}$$

where we use that \mathbb{Z}_p is a field (Körper) and, hence, has no zero divisors (nullteilerfrei).

Universal Hashing

Let $U := \{0, ..., p-1\}$ for a prime p. Let $\mathbb{Z}_p := \{0, ..., p-1\}$, and let $\mathbb{Z}_p^* := \{1, \dots, p-1\}$ denote the set of invertible elements in \mathbb{Z}_n .

Define

$$h_{a,b}(x) := (ax + b \mod p) \mod n$$

Lemma 20

The class

$$\mathcal{H} = \{h_{a,b} \mid a \in \mathbb{Z}_p^*, b \in \mathbb{Z}_p\}$$

is a universal class of hash-functions from U to $\{0, \ldots, n-1\}$.



7.7 Hashing

259

Universal Hashing

▶ The hash-function does not generate collisions before the \pmod{n} -operation. Furthermore, every choice (a, b) is mapped to a different pair (t_x, t_y) with $t_x := ax + b$ and $t_{\mathcal{V}} := a_{\mathcal{V}} + b$.

This holds because we can compute a and b when given t_x and t_{ν} :

$$t_X \equiv ax + b \pmod{p}$$

$$t_{\mathcal{Y}} \equiv a\mathcal{Y} + b \pmod{p}$$

$$t_X - t_Y \equiv a(X - Y) \tag{mod } p$$

$$t_{\mathcal{V}} \equiv a\mathcal{Y} + b \qquad (\text{mod } p)$$

$$a \equiv (t_x - t_y)(x - y)^{-1} \pmod{p}$$

$$b \equiv t_{\mathcal{V}} - ay \tag{mod } p$$

There is a one-to-one correspondence between hash-functions (pairs (a, b), $a \neq 0$) and pairs (t_x, t_y) , $t_x \neq t_y$.

Therefore, we can view the first step (before the mod noperation) as choosing a pair (t_x, t_y) , $t_x \neq t_y$ uniformly at random.

What happens when we do the mod n operation?

Fix a value t_x . There are p-1 possible values for choosing t_y .

From the range $0, \dots, p-1$ the values $t_x, t_x + n, t_x + 2n, \dots$ map to t_x after the modulo-operation. These are at most $\lceil p/n \rceil$ values.



Ernst Mayr, Harald Räcke

7.7 Hashing

262

Universal Hashing

It is also possible to show that \mathcal{H} is an (almost) pairwise independent class of hash-functions.

$$\frac{\left\lfloor \frac{p}{n} \right\rfloor^2}{p(p-1)} \le \Pr_{t_X \neq t_Y \in \mathbb{Z}_p^2} \left[\begin{array}{c} t_X \bmod n = h_1 \\ t_Y \bmod n = h_2 \end{array} \right] \le \frac{\left\lceil \frac{p}{n} \right\rceil^2}{p(p-1)}$$

Note that the middle is the probability that $h(x) = h_1$ and $h(y) = h_2$. The total number of choices for (t_x, t_y) is p(p-1). The number of choices for t_x (t_y) such that $t_x \mod n = h_1$ $(t_{\mathcal{Y}} \mod n = h_2)$ lies between $\lfloor \frac{p}{n} \rfloor$ and $\lceil \frac{p}{n} \rceil$.

Universal Hashing

As $t_{\gamma} \neq t_{\chi}$ there are

$$\left\lceil \frac{p}{n} \right\rceil - 1 \le \frac{p}{n} + \frac{n-1}{n} - 1 \le \frac{p-1}{n}$$

possibilities for choosing t_{ν} such that the final hash-value creates a collision.

This happens with probability at most $\frac{1}{n}$.



Ernst Mayr, Harald Räcke

7.7 Hashing

263

Universal Hashing

Definition 21

Let $d \in \mathbb{N}$; $q \ge (d+1)n$ be a prime; and let $\bar{a} \in \{0, ..., q-1\}^{d+1}$. Define for $x \in \{0, ..., q-1\}$

$$h_{\bar{a}}(x) := \left(\sum_{i=0}^d a_i x^i \bmod q\right) \bmod n$$
.

Let $\mathcal{H}_n^d := \{h_{\bar{a}} \mid \bar{a} \in \{0, \dots, q-1\}^{d+1}\}$. The class \mathcal{H}_n^d is (e, d + 1)-independent.

Note that in the previous case we had d=1 and chose $a_d\neq 0$.

For the coefficients $\bar{a} \in \{0, \dots, q-1\}^{d+1}$ let $f_{\bar{a}}$ denote the polynomial

$$f_{\bar{a}}(x) = \left(\sum_{i=0}^{d} a_i x^i\right) \bmod q$$

The polynomial is defined by d+1 distinct points.



Ernst Mayr, Harald Räcke

7.7 Hashing

266

Universal Hashing

Now, we choose $d-\ell+1$ other inputs and choose their value arbitrarily. We have $q^{d-\ell+1}$ possibilities to do this.

Therefore we have

$$|B_1| \cdot \ldots \cdot |B_{\ell}| \cdot q^{d-\ell+1} \le \lceil \frac{q}{n} \rceil^{\ell} \cdot q^{d-\ell+1}$$

possibilities to choose \bar{a} such that $h_{\bar{a}} \in A_{\ell}$.

Universal Hashing

Fix $\ell \leq d+1$; let $x_1, \dots, x_\ell \in \{0, \dots, q-1\}$ be keys, and let t_1, \ldots, t_ℓ denote the corresponding hash-function values.

Let
$$A^{\ell}=\{h_{\bar{a}}\in\mathcal{H}\mid h_{\bar{a}}(x_i)=t_i \text{ for all } i\in\{1,\ldots,\ell\}\}$$
 Then

$$h_{\bar{a}} \in A^{\ell} \Leftrightarrow h_{\bar{a}} = f_{\bar{a}} \bmod n$$
 and

$$f_{\bar{a}}(x_i) \in \underbrace{\{t_i + \alpha \cdot n \mid \alpha \in \{0, \dots, \lceil \frac{q}{n} \rceil - 1\}\}}_{=:B_i}$$

In order to obtain the cardinality of A^{ℓ} we choose our polynomial by fixing d + 1 points.

We first fix the values for inputs x_1, \ldots, x_ℓ . We have

$$|B_1|\cdot\ldots\cdot|B_\ell|$$

possibilities to do this (so that $h_{\bar{a}}(x_i) = t_i$). $f_{\bar{a}}$ can hit so that $h_{\bar{a}}$ still hits t_i .

 \bullet A^ℓ denotes the set of hashfunctions such that every x_i hits its pre-defined position

• B_i is the set of positions that

Universal Hashing

Therefore the probability of choosing $h_{\bar{a}}$ from A_{ℓ} is only

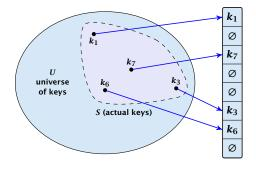
$$\frac{\lceil \frac{q}{n} \rceil^{\ell} \cdot q^{d-\ell+1}}{q^{d+1}} \le \frac{\left(\frac{q+n}{n}\right)^{\ell}}{q^{\ell}} \le \left(\frac{q+n}{q}\right)^{\ell} \cdot \frac{1}{n^{\ell}} \\
\le \left(1 + \frac{1}{\ell}\right)^{\ell} \cdot \frac{1}{n^{\ell}} \le \frac{e}{n^{\ell}} .$$

This shows that the \mathcal{H} is (e, d+1)-universal.

The last step followed from $q \ge (d+1)n$, and $\ell \le d+1$.

Perfect Hashing

Suppose that we **know** the set *S* of actual keys (no insert/no delete). Then we may want to design a simple hash-function that maps all these keys to different memory locations.





Ernst Mayr, Harald Räcke

7.7 Hashing

270

272

Perfect Hashing

We can find such a hash-function by a few trials.

However, a hash-table size of $n = m^2$ is very very high.

We construct a two-level scheme. We first use a hash-function that maps elements from S to m buckets.

Let m_i denote the number of items that are hashed to the j-th bucket. For each bucket we choose a second hash-function that maps the elements of the bucket into a table of size m_i^2 . The second function can be chosen such that all elements are mapped to different locations.

Perfect Hashing

Let m = |S|. We could simply choose the hash-table size very large so that we don't get any collisions.

Using a universal hash-function the expected number of collisions is

$$E[\#Collisions] = \binom{m}{2} \cdot \frac{1}{n} .$$

If we choose $n = m^2$ the expected number of collisions is strictly less than $\frac{1}{2}$.

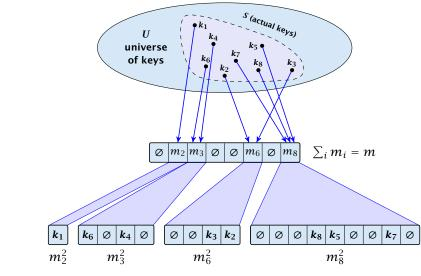
Can we get an upper bound on the probability of having collisions?

The probability of having 1 or more collisions can be at most $\frac{1}{2}$ as otherwise the expectation would be larger than $\frac{1}{2}$.



7.7 Hashing





Perfect Hashing

The total memory that is required by all hash-tables is $\mathcal{O}(\sum_i m_i^2)$. Note that m_i is a random variable.

$$E\left[\sum_{j} m_{j}^{2}\right] = E\left[2\sum_{j} {m_{j} \choose 2} + \sum_{j} m_{j}\right]$$
$$= 2E\left[\sum_{j} {m_{j} \choose 2}\right] + E\left[\sum_{j} m_{j}\right]$$

The first expectation is simply the expected number of collisions, for the first level. Since we use universal hashing we have

$$= 2\binom{m}{2} \frac{1}{m} + m = 2m - 1 .$$

Ernst Mayr, Harald Räcke

7.7 Hashing

274

276

Cuckoo Hashing

Goal:

Try to generate a hash-table with constant worst-case search time in a dynamic scenario.

- ▶ Two hash-tables $T_1[0,...,n-1]$ and $T_2[0,...,n-1]$, with hash-functions h_1 , and h_2 .
- ▶ An object x is either stored at location $T_1[h_1(x)]$ or $T_2[h_2(x)].$
- ► A search clearly takes constant time if the above constraint is met.

Perfect Hashing

We need only $\mathcal{O}(m)$ time to construct a hash-function h with $\sum_{i} m_{i}^{2} = \mathcal{O}(4m)$, because with probability at least 1/2 a random function from a universal family will have this property.

Then we construct a hash-table h_i for every bucket. This takes expected time $\mathcal{O}(m_i)$ for every bucket. A random function h_i is collision-free with probability at least 1/2. We need $\mathcal{O}(m_i)$ to test this.

We only need that the hash-functions are chosen from a universal family!!!

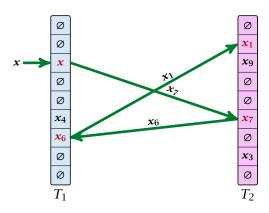
Ernst Mayr, Harald Räcke

7.7 Hashing

275

Cuckoo Hashing

Insert:



Algorithm 13 Cuckoo-Insert(x)

- 1: **if** $T_1[h_1(x)] = x \vee T_2[h_2(x)] = x$ then return
- 2: steps ← 1
- 3: **while** steps ≤ maxsteps **do**
- exchange x and $T_1[h_1(x)]$
- if x = null then return
- exchange x and $T_2[h_2(x)]$
- if x = null then return
- $steps \leftarrow steps + 1$
- 9: rehash() // change hash-functions; rehash everything
- 10: Cuckoo-Insert(x)



7.7 Hashing

278

Cuckoo Hashing

- ▶ We call one iteration through the while-loop a step of the algorithm.
- ▶ We call a sequence of iterations through the while-loop without the termination condition becoming true a phase of the algorithm.
- ▶ We say a phase is successful if it is not terminated by the maxstep-condition, but the while loop is left because x = null.

Ernst Mayr, Harald Räcke

7.7 Hashing

279

Cuckoo Hashing

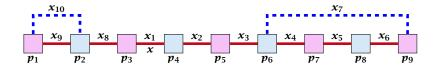
What is the expected time for an insert-operation?

We first analyze the probability that we end-up in an infinite loop (that is then terminated after maxsteps steps).

Formally what is the probability to enter an infinite loop that touches s different keys?

Cuckoo Hashing: Insert Ernst Mayr, Harald Räcke 7.7 Hashing 281

7.7 Hashing



A cycle-structure of size s is defined by

- s-1 different cells (alternating btw. cells from T_1 and T_2).
- s distinct keys $x = x_1, x_2, \dots, x_s$, linking the cells.
- ▶ The leftmost cell is "linked forward" to some cell on the right.
- ▶ The rightmost cell is "linked backward" to a cell on the left.
- ightharpoonup One link represents key x; this is where the counting starts.



Ernst Mayr, Harald Räcke

7.7 Hashing

Cuckoo Hashing

What is the probability that all keys in a cycle-structure of size s correctly map into their T_1 -cell?

This probability is at most $\frac{\mu}{n^s}$ since h_1 is a (μ, s) -independent hash-function.

What is the probability that all keys in the cycle-structure of size s correctly map into their T_2 -cell?

This probability is at most $\frac{\mu}{n^s}$ since h_2 is a (μ, s) -independent hash-function.

These events are independent.

Cuckoo Hashing

A cycle-structure is active if for every key x_{ℓ} (linking a cell p_i from T_1 and a cell p_i from T_2) we have

$$h_1(x_\ell) = p_i$$
 and $h_2(x_\ell) = p_i$

Observation:

If during a phase the insert-procedure runs into a cycle there must exist an active cycle structure of size $s \ge 3$.



7.7 Hashing

Cuckoo Hashing

The probability that a given cycle-structure of size s is active is at most $\frac{\mu^2}{n^{2s}}$.

What is the probability that there exists an active cycle structure of size s?

The number of cycle-structures of size *s* is at most

$$s^3 \cdot n^{s-1} \cdot m^{s-1}$$
.

- ightharpoonup There are at most s^2 possibilities where to attach the forward and backward links.
- ▶ There are at most *s* possibilities to choose where to place key x.
- ightharpoonup There are m^{s-1} possibilities to choose the keys apart from x.

7.7 Hashing

▶ There are n^{s-1} possibilities to choose the cells.



286

Cuckoo Hashing

Now, we analyze the probability that a phase is not successful without running into a closed cycle.

Cuckoo Hashing

The probability that there exists an active cycle-structure is therefore at most

$$\begin{split} \sum_{s=3}^{\infty} s^3 \cdot n^{s-1} \cdot m^{s-1} \cdot \frac{\mu^2}{n^{2s}} &= \frac{\mu^2}{nm} \sum_{s=3}^{\infty} s^3 \left(\frac{m}{n} \right)^s \\ &\leq \frac{\mu^2}{m^2} \sum_{s=3}^{\infty} s^3 \left(\frac{1}{1+\epsilon} \right)^s \leq \mathcal{O}\left(\frac{1}{m^2} \right) \; . \end{split}$$

Here we used the fact that $(1 + \epsilon)m \le n$.

Hence,

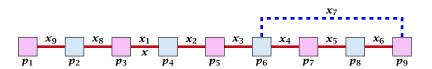
$$\Pr[\mathsf{cycle}] = \mathcal{O}\left(\frac{1}{m^2}\right)$$
.



7.7 Hashing

287

Cuckoo Hashing



Sequence of visited keys:

$$x = x_1, x_2, x_3, x_4, x_5, x_6, x_7, x_3, x_2, x_1 = x, x_8, x_9, \dots$$

Consider the sequence of not necessarily distinct keys starting with x in the order that they are visited during the phase.

Lemma 22

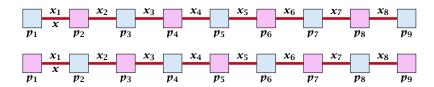
If the sequence is of length p then there exists a sub-sequence of at least $\frac{p+2}{3}$ keys starting with x of distinct keys.



Ernst Mayr, Harald Räcke

7.7 Hashing

Cuckoo Hashing



A path-structure of size s is defined by

- ightharpoonup s + 1 different cells (alternating btw. cells from T_1 and T_2).
- s distinct keys $x = x_1, x_2, \dots, x_s$, linking the cells.
- ▶ The leftmost cell is either from T_1 or T_2 .

Cuckoo Hashing

Taking $x_1 \rightarrow \cdots \rightarrow x_i$ twice, and $x_1 \rightarrow x_{i+1} \rightarrow \cdots x_j$ once gives $2i + (i - i + 1) = i + i + 1 \ge p + 2$ keys. Hence, one of the sequences contains at least (p + 2)/3 keys.

Proof.

Let i be the number of keys (including x) that we see before the first repeated key. Let j denote the total number of distinct keys.

The sequence is of the form:

$$x = x_1 \rightarrow x_2 \rightarrow \cdots \rightarrow x_i \rightarrow x_r \rightarrow x_{r-1} \rightarrow \cdots \rightarrow x_1 \rightarrow x_{i+1} \rightarrow \cdots \rightarrow x_j$$

As $r \le i - 1$ the length p of the sequence is

$$p = i + r + (j - i) \le i + j - 1$$
.

Either sub-sequence $x_1 \rightarrow x_2 \rightarrow \cdots \rightarrow x_i$ or sub-sequence $x_1 \rightarrow x_{i+1} \rightarrow \cdots \rightarrow x_i$ has at least $\frac{p+2}{3}$ elements.



Ernst Mayr, Harald Räcke

7.7 Hashing

Cuckoo Hashing

A path-structure is active if for every key x_{ℓ} (linking a cell p_i from T_1 and a cell p_i from T_2) we have

$$h_1(x_\ell) = p_i$$
 and $h_2(x_\ell) = p_j$

Observation:

Ernst Mayr, Harald Räcke

If a phase takes at least t steps without running into a cycle there must exist an active path-structure of size (2t + 2)/3.

> Note that we count complete steps. A search that touches 2t or 2t + 1 keys takes t steps.

The probability that a given path-structure of size *s* is active is at most $\frac{\mu^2}{n^{2s}}$.

The probability that there exists an active path-structure of size s is at most

$$2 \cdot n^{s+1} \cdot m^{s-1} \cdot \frac{\mu^2}{n^{2s}}$$

$$\leq 2\mu^2 \left(\frac{m}{n}\right)^{s-1} \leq 2\mu^2 \left(\frac{1}{1+\epsilon}\right)^{s-1}$$

Plugging in s = (2t + 2)/3 gives

$$\leq 2\mu^2 \left(\frac{1}{1+\epsilon}\right)^{(2t+2)/3-1} = 2\mu^2 \left(\frac{1}{1+\epsilon}\right)^{(2t-1)/3} \ .$$



Ernst Mayr, Harald Räcke

7.7 Hashing

294

296

Cuckoo Hashing

So far we estimated

$$\Pr[\mathsf{cycle}] \le \mathcal{O}\left(\frac{1}{m^2}\right)$$

and

$$\Pr[\mathsf{unsuccessful} \mid \mathsf{no} \; \mathsf{cycle}] \leq \mathcal{O}\Big(\frac{1}{m^2}\Big)$$

Observe that

$$Pr[successful] = Pr[no cycle] - Pr[unsuccessful | no cycle]$$

 $\geq c \cdot Pr[no cycle]$

for a suitable constant c > 0.

This is a very weak (and trivial) statement but still sufficient for our asymptotic analysis.

Cuckoo Hashing

We choose maxsteps $\geq 3\ell/2 + 1/2$. Then the probability that a phase terminates unsuccessfully without running into a cycle is at most

Pr[unsuccessful | no cycle]

- $\leq \Pr[\exists \text{ active path-structure of size at least } \frac{2\text{maxsteps}+2}{2}]$
- $\leq \Pr[\exists \text{ active path-structure of size at least } \ell+1]$
- $\leq \Pr[\exists \text{ active path-structure of size exactly } \ell+1]$

$$\leq 2\mu^2 \left(\frac{1}{1+\epsilon}\right)^{\ell} \leq \frac{1}{m^2}$$

by choosing $\ell \ge \log\left(\frac{1}{2u^2m^2}\right)/\log\left(\frac{1}{1+\epsilon}\right) = \log\left(2\mu^2m^2\right)/\log\left(1+\epsilon\right)$

This gives maxsteps $= \Theta(\log m)$. Note that the existence of a path structure of size larger than s implies the existence of a path structure of size exactly s.



7.7 Hashing

Cuckoo Hashing

The expected number of complete steps in the successful phase of an insert operation is:

E[number of steps | phase successful]

 $= \sum \Pr[\mathsf{search} \; \mathsf{takes} \; \mathsf{at} \; \mathsf{least} \; t \; \mathsf{steps} \; | \; \mathsf{phase} \; \mathsf{successful}]$

We have

Pr[search at least t steps | successful]

- = $Pr[search at least t steps \land successful] / <math>Pr[successful]$
- $\leq \frac{1}{2} \Pr[\text{search at least } t \text{ steps } \land \text{ successful}] / \Pr[\text{no cycle}]$
- $\leq \frac{1}{r} \Pr[\text{search at least } t \text{ steps } \land \text{ no cycle}] / \Pr[\text{no cycle}]$
- $=\frac{1}{r} \Pr[\text{search at least } t \text{ steps} \mid \text{no cycle}]$.

Hence,

E[number of steps | phase successful]

$$\begin{split} &\leq \frac{1}{c} \sum_{t \geq 1} \Pr[\text{search at least } t \text{ steps} \mid \text{no cycle}] \\ &\leq \frac{1}{c} \sum_{t \geq 1} 2\mu^2 \Big(\frac{1}{1+\epsilon}\Big)^{(2t-1)/3} = \frac{1}{c} \sum_{t \geq 0} 2\mu^2 \Big(\frac{1}{1+\epsilon}\Big)^{(2(t+1)-1)/3} \\ &= \frac{2\mu^2}{c(1+\epsilon)^{1/3}} \sum_{t \geq 0} \Big(\frac{1}{(1+\epsilon)^{2/3}}\Big)^t = \mathcal{O}(1) \enspace . \end{split}$$

This means the expected cost for a successful phase is constant (even after accounting for the cost of the incomplete step that finishes the phase).



|||||||| Ernst Mayr, Harald Räcke

7.7 Hashing

298

Formal Proof

Let Y_i denote the event that the i-th rehash does not lead to a valid configuration (assuming i-th rehash occurs) (i.e., one of the m+1 insertions fails):

$$\Pr[Y_i] \le (m+1) \cdot \mathcal{O}(1/m^2) \le \mathcal{O}(1/m) =: p.$$

Let Z_i denote the event that the *i*-th rehash occurs:

$$\Pr[Z_i] \le \Pr[\wedge_{j=1}^{i-1} Y_j] \le p^{i-1}$$

Let X_i^s , $s \in \{1, ..., m+1\}$ denote the cost for inserting the s-th element during the *i*-th rehash (assuming *i*-th rehash occurs):

$$E[X_i^s] = E[steps \mid phase successful] \cdot Pr[phase successful] + maxsteps \cdot Pr[not successful] = \mathcal{O}(1)$$
.

Cuckoo Hashing

A phase that is not successful induces cost for doing a complete rehash (this dominates the cost for the steps in the phase).

The probability that a phase is not successful is $p = O(1/m^2)$ (probability $\mathcal{O}(1/m^2)$ of running into a cycle and probability $\mathcal{O}(1/m^2)$ of reaching maxsteps without running into a cycle).

A rehash try requires m insertions and takes expected constant time per insertion. It fails with probability $p := \mathcal{O}(1/m)$.

The expected number of unsuccessful rehashes is $\sum_{i\geq 1} p^i = \frac{1}{1-p} - 1 = \frac{p}{1-p} = \mathcal{O}(p).$

Therefore the expected cost for re-hashes is $\mathcal{O}(m) \cdot \mathcal{O}(p) = \mathcal{O}(1)$.



7.7 Hashing

299

The expected cost for all rehashes is

$$E\left[\sum_{i}\sum_{s}Z_{i}X_{i}^{s}\right]$$

Note that Z_i is independent of X_i^s , $j \ge i$ (however, it is not independent of X_i^s , j < i). Hence,

$$E\left[\sum_{i}\sum_{s}Z_{i}X_{i}^{s}\right] = \sum_{i}\sum_{s}E[Z_{i}] \cdot E[X_{s}^{i}]$$

$$\leq \mathcal{O}(1) \cdot \sum_{i}p^{i-1}$$

$$\leq \mathcal{O}(1) \cdot \frac{1}{1-p}$$

$$= \mathcal{O}(1) .$$

What kind of hash-functions do we need?

Since maxsteps is $\Theta(\log m)$ the largest size of a path-structure or cycle-structure contains just $\Theta(\log m)$ different keys.

Therefore, it is sufficient to have $(\mu, \Theta(\log m))$ -independent hash-functions.



Ernst Mayr, Harald Räcke

7.7 Hashing

302

304

Cuckoo Hashing

Lemma 23

∐|∐| Ernst Mayr, Harald Räcke

Cuckoo Hashing has an expected constant insert-time and a worst-case constant search-time.

Note that the above lemma only holds if the fill-factor (number of keys/total number of hash-table slots) is at most $\frac{1}{2(1+\epsilon)}$.

The $1/(2(1+\epsilon))$ fill-factor comes from the fact that the total hash-table is of size 2n (because we have two tables of size n); moreover $m \le n$ $(1+\epsilon)n$.

Cuckoo Hashing

How do we make sure that $n \ge (1 + \epsilon)m$?

- ▶ Let $\alpha := 1/(1 + \epsilon)$.
- Keep track of the number of elements in the table. When $m \ge \alpha n$ we double n and do a complete re-hash (table-expand).
- Whenever m drops below $\alpha n/4$ we divide n by 2 and do a rehash (table-shrink).
- Note that right after a change in table-size we have $m = \alpha n/2$. In order for a table-expand to occur at least $\alpha n/2$ insertions are required. Similar, for a table-shrink at least $\alpha n/4$ deletions must occur.
- ▶ Therefore we can amortize the rehash cost after a change in table-size against the cost for insertions and deletions.



Ernst Mayr, Harald Räcke

7.7 Hashing

303

Hashing

Bibliography

Kurt Mehlhorn, Peter Sanders:

Algorithms and Data Structures — The Basic Toolbox,

[CLRS90] Thomas H. Cormen, Charles E. Leiserson, Ron L. Rivest, Clifford Stein:

Introduction to algorithms (3rd ed.). MIT Press and McGraw-Hill, 2009

Chapter 4 of [MS08] contains a detailed description about Hashing with Linear Probing and Hashing with Chaining. Also the Perfect Hashing scheme can be found there.

The analysis of Hashing with Chaining under the assumption of uniform hashing can be found in Chapter 11.2 of [CLRS90]. Chapter 11.3.3 describes Universal Hashing. Collision resolution with Open Addressing is described in Chapter 11.4. Chapter 11.5 describes the Perfect Hashing scheme.

Reference for Cuckoo Hashing???